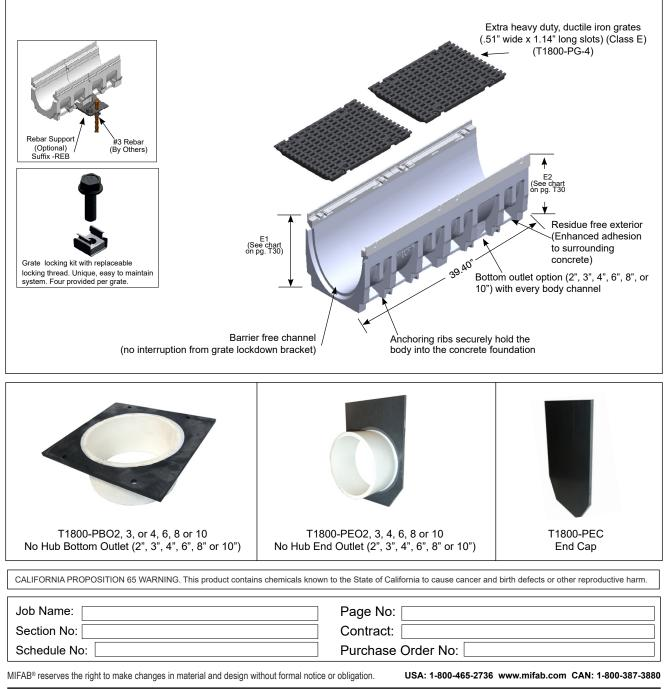
Location:

**<u>MIFAB</u>**<sup>®</sup> **T**1800

## 12" WIDE STEPPED SLOPED FILCOTEN<sup>®</sup> FIBRE RE-INFORCED, CONCRETE TRENCH DRAIN WITH INTEGRAL CAST URIN AND GRATE SYSTEM

**Specification:** MIFAB<sup>®</sup> Series T1800, 12" wide, 39.40" long, stepped slope or neutral FILCOTEN<sup>®</sup> trench drain system. Body is manufactured from a fibre-reinforced concrete based material. Bodies have interlocking ends, a radiused bottom for efficient liquid drainage and multiple anchoring ribs to securely hold the body into the concrete foundation. Each body is manufactured with an integral 5mm thick, extra heavy duty, cast iron rail. End and bottom outlets are available in 2", 3", 4", 6", 8 or 10" no hub outlet connections (specify outlet size). The grate provided is an extra heavy duty ductile iron (Load Class E) grate. Grates are secured to the body with four bolts per grate. End caps and catch basins are also available (See T1800-CB1220).

**Function:** Used in ccommercial areas such as factories, warehouses, parking garages, car dealerships, gas stations, public and residential areas, parks, sports complexes, town squares, railway stations and cycle and foot paths. Ideal for environmentally sensitive areas because the body channels are free of resins, heavy metals, VOC and all chemicals. Exceptional adhesion to surrounding concrete foundation due to the concrete composition of the body channels – resulting in a monolithic all concrete installation. Less breakage during transport and installation due to impact resistant, fibre-reinforced, UV resistant and non flammable concrete material. Extra heavy duty integral cast iron rail allows for heavy duty, hard wheel traffic applications.



Location:

1

## **MIFAB T1800**

## 12" WIDE STEPPED SLOPED FILCOTEN® FIBRE **RE-INFORCED, CONCRETE TRENCH DRAIN WITH** INTEGRAL CAST URIN AND GRATE SYSTEM

Body Part Number	Overall Body Depth		Maximum Flow Rate			Weight		
	E1 (Min.)	E2 (Max.)	<b>GPM</b> Gallons per Minute	LPS Litres per Second	<b>CFS</b> Cubic Feet per Second		(Less Grate) Lbs. Kg.	
						LUS.	ny.	
T1800N*	14.20" (360 mm)	14.20" (360 mm)	870.20	54.90	1.94	170.42	77.30	
T1810N	16.20" (410 mm)	16.20" (410 mm)	1103.20	69.60	2.46	199.08	90.30	
T1820N	18.20" (460 mm)	18.20" (460 mm)	1348.90	85.10	3.01	98.10	110.70	
INCH	mm	1I/s= GPM US	liquid 1 CFS	=l/s lb	kg			

1I/s= GPM US 15.8503

liquid 1 CFS=I/s 28.3168

1

kg 0.453

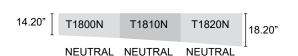
All calculations based on formula of PRANDTL/ COLEBROOK. \*Capacity with neutral channel trench of 10m

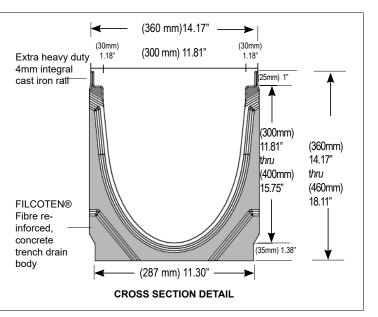
25.4

Load Class Definition: Load Class E- Extra Heavy Duty, DIN 19580, 135,000 lbs., 2,788 psi. For commercial solid tire traffic patterns, and impacts from steel struts or metal wheels.

Half-metre body sections are available. Contact your MIFAB representative for more information.

Note: For catch basins, see the T1800-CB950 specification sheet.





Suffix	Description					
-4	Ductile Iron Slotted Grate, Class E, 1/2 metre long. (.51" wide x 1.14" long slots) (113.5 sq. inches of free area)					
-4-13	Ductile Iron Slotted Grate, Galvanized, Class E, 1/2 metre long. (.51" wide x 1.14" long slots) (113.5 sq. inches of free area)					
-6	Vandal Proof grate lockdown (Stainless Steel) (Does not work with perforated grate)					
-45	45 degree body section					
-90	90 degree body section					
-PBO2	2" No Hub Bottom Outlet					
-PBO3	3" No Hub Bottom Outlet					
-PBO4	4" No Hub Bottom Outlet					
-PBO6	6" No Hub Bottom Outlet					
-PBO8	8" No Hub Bottom Outlet					
-PBO10	10" No Hub Bottom Outlet					
-PBDS	Bottom Dome Strainer					
-PEC	Closed End Cap					
-PEO2	2" No Hub End Outlet					
-PEO3	3" No Hub End Outlet					
-PEO4	4" No Hub End Outlet					
-PEO6	6" No Hub End Outlet					
-PEO8	8" No Hub End Outlet					
-PEO10	10" No Hub End Outlet					
-REB	Rebar Support					
-TEE	Fabricated Tee					
IFORNIA PR	OPOSITION 65 WARNING. This product contains chemicals known to the State of California to cause cancer and birth defects or other reproductive has					
b Name:	Page No:					
ction No:	Contract:					

Schedule No:

Purchase Order No:

MIFAB® reserves the right to make changes in material and design without formal notice or obligation.

USA: 1-800-465-2736 www.mifab.com CAN: 1-800-387-3880