







2022-06

COUPLINGS CATALOG



NO HUB, FLEXIBLE AND TRANSITION COUPLINGS AND ACCESSORIES



QUICK HUB - HEAVY DUTY - FLEXIBLE

LIT-044

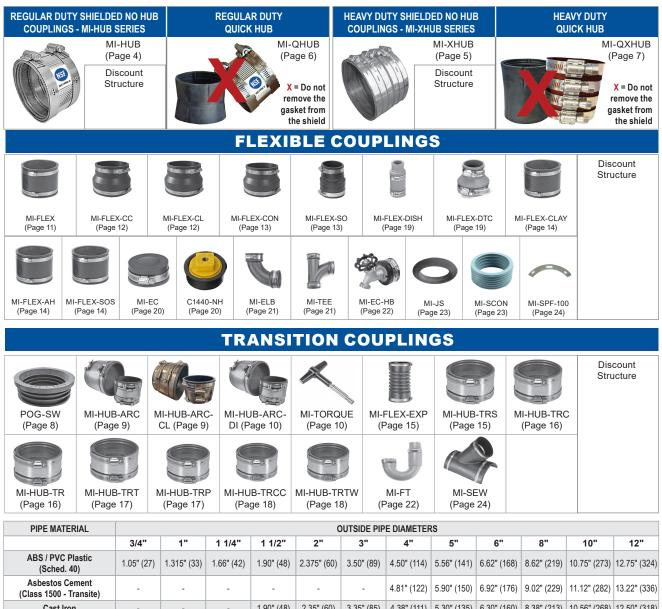




PICTORIAL INDEX

MIFAB's various coupling products are organized into five different categories. Please contact your local MIFAB representative for the discount structure for each category.

champion Coupling



(Class 1500 - Transite)								0.00 (100)	0.02 (0)	0.02 (220)	(202)	
Cast Iron	-	-	-	1.90" (48)	2.35" (60)	3.35" (85)	4.38" (111)	5.30" (135)	6.30" (160)	8.38" (213)	10.56" (268)	12.50" (318)
Clay	-	-	-	-	-	-	5.37" (136)	6.65" (169)	7.68" (195)	9.90" (251)	12.43" (316)	14.46" (367)
Concrete	-	-	-	-	-	-	6.00" (152)	6.50" (165)	8.00" (203)	10.25" (260)	12.75" (324)	15.10" (384)
Copper	.875" (22)	1.125" (29)	1.375" (35)	1.625" (41)	2.125" (54)	3.125" (79)	4.125" (105)	5.125" (130)	6.125" (156)	8.125" (206)	10.125" (257)	-
Ductile Iron	-	-	-	-	-	-	4.80" (122)	-	6.90" (175)	9.05" (230)	11.10" (282)	13.20" (335)
Duriron®	-	-	-	2.19" (56)	2.63" (67)	3.75" (95)	4.75" (121)	-	6.69" (170)	-	-	-
Extra Heavy Cast Iron	-	-	-	-	2.38" (60)	3.50" (89)	4.50" (114)	5.50" (140)	6.50" (165)	8.62" (219)	10.75" (273)	12.75" (324)
Stainless Steel	.75" (19)	1.00" (25)	1.25" (32)	1.50" (38)	2.00" (51)	3" (76)	4" (102)	5" (127)	6" (152)	8" (203)	10" (254)	-
Steel	1.05" (27)	1.315" (33)	1.66" (42)	1.90" (48)	2.375" (60)	3.50" (89)	4.50" (114)	5.56" (141)	6.62" (168)	8.62" (219)	10.75" (273)	12.75" (324)
Thinwall Plastic PVC (SDR 35)	-	-	-	-	3.25" (83)	4.215" (107)	-	6.27" (159)	8.40" (213)	10.50" (267)	-	12.50" (318)

"I've been installing hub cast iron for over 25 years and this new MIFAB Quick Hub no hub band is the biggest improvement I have used. It's a labor saver and a must have for any project large or small!!" – Forest Powell, General Foreman, Collins Plumbing, San Diego, CA

CALIFORNIA PROPOSITION 65 WARNING. This product contains chemicals known to the State of California to cause cancer and birth defects or other reproductive harm.

Design and dimensions are subject to modification. Prices do not include applicable taxes. Visit www.mifab.com for the most recent product information.

Δ





TABLE OF CONTENTS

	DISCOUNT		DISCOUNT
MI-HUB - List Prices and Cross Reference4		MI-FLEX-DTC19	
MI-XHUB - List Prices and Cross Reference5		C1440-NH	
MI-QHUB - List Prices and Cross Reference		MI-EC	
MI-QXHUB - List Prices and Cross Reference7		MI-ELB	
POG-SW Service Weight Gaskets8		MI-TEE	
MI-HUB-ARC9		MI-FT	
MI-HUB-ARC-CL9		MI-EC-HB	
MI-HUB-ARC-DI10		MI-JS23	
MI-TORQUE (Torque Wrench)10		MI-SCON	
MI-FLEX		MI-SPF-100	
MI-FLEX-CC		MI-SEW	
MI-FLEX-CL12		MI-HUB Specification Sheet	
MI-FLEX-SO13		MI-HUB and MI-QHUB Features and Benefits	
MI-FLEX-CON13		MI-HUB and MI-QHUB Installation Instructions	
MI-FLEX-CLAY14		MI-HUB and MI-QHUB - IAPMO Certificate of Listing	
MI-FLEX-SOS14		MI-HUB - CSA Certificate of Compliance	
MI-FLEX-AH14		MI-XHUB Specification Sheet	
MI-FLEX-EXP15		MI-XHUB and MI-QXHUB Features and Benefits	
MI-HUB-TRS15		MI-XHUB and MI-QXHUB Installation Instructions	
MI-HUB-TR16		MI-XHUB and MI-QXHUB - IAPMO Certificate of Listing	
MI-HUB-TRC16		MI-XHUB - FM1680-1989 Test Report	
MI-HUB-TRP17		MI-HUB and MI-QHUB vs. MI-XHUB and MI-QXHUB applications .37	
MI-HUB-TRT17		Required Use of Hangers and Supports	
MI-HUB-TRCC18		Testing and Inspection of No Hub Couplings	
MI-HUB-TRTW18		Quick Hub No Hub Couplings - Advantages 40	
MI-FLEX-DISH19		Quick Hub – Time Savings Studies41	

"Winsupply of San Diego has been ordering MIFAB MI-HUB no hub couplings for at least the past two years. We find the ordering process simple and smooth and the receiving process seamless and accurate. They have been a pleasure to work with."

- David Meinung, Purchasing Manager, WINSUPPLY, San Diego, CA

TERMS AND CONDITIONS

WHOLESALE DISCOUNT: Contact MIFAB® or your local representative for your applicable discount structure

FREIGHT ALLOWANCE: Ex Works, MIFAB's Chicago, Illinois Factory or Manufacturer Representative's warehouse with full motor freight allowed on shipments of \$3,500.00 Net or more, within the continental U.S.A. or Canada, except Alaska, Hawaii and Puerto Rico. MIFAB[®] reserves the right to choose the carrier and route of shipment. Alaska: Ex Works, Seattle, WA. Hawaii: Freight allowed on shipments of \$3,500.00 or more only when shipped from West Coast, U.S. Puerto Rico: Ex Works, Miami, Florida. There is no allowance for United Parcel Service, Federal Express or Shipment by air service. Full motor freight is allowed on shipments of \$3,500.00 Net or more, within the continental U.S.A. and Canada for any combination of BEECO, Counterline, No Hub Coupling, Trench Drain, Access Door and Trap Seal Primer products. Shipping dates are estimates and time of delivery is not the essence of the sale of the contract. Therefore, under no circumstances will MIFAB have any responsibility on account of any delays in manufacture, transportation, or otherwise. Additional freight services such as construction site delivery, lift gate delivery service, re-consigned freight or notification charges, are not included in full freight allowance terms, and will result in additional freight charges.

QUOTATION TERMS: List Price and discount protected for 30 days from date issued by MIFAB[®]. Orders received within this period must be released for shipment within 30 days from date of purchase order, otherwise, prices will be those that are in effect at the time of shipment.

PAYMENT TERMS: Terms of payment are Net 30 days from the date of the invoice. All pricing in United States currency unless sold in Canada in which case Canadian dollars is the currency used. The Buyer shall pay all sales, consumers, and / or any other applicable taxes. Past due accounts will be subject to a 2% per month service charge from the date of the invoice. If any proceedings be instructed by or against Buyer under any bankruptcy or insolvency law, or if Buyer shall fail to make timely payment on this or any other order, or if, in MIFAB's judgment, Buyer's financial situation justifies such action, MIFAB's may, at its election, require payment in advance or cancel the order as to any unshipped item and require payment of its reasonable cancellation charges. If Buyer delays completion of manufacture, MIFAB's may elect to require payment according to percentage of completion. Equipment held for Buyer shall be at Buyer's risk and expense. In all cases, regardless of partial payment, title to the Products shall remain with MIFAB's until payment for the Products (including any notes given therefore) has been made in full. Should legal action be necessary to enforce payment of an unpaid invoice, the Buyer will assume full responsibility for any court costs and reasonable attorney fees. All orders subject to credit check and approval prior to shipment. Confirmed irrevocable letter of credit or cash in advance of shipment is required for accounts without an established line of credit. Minimum invoice amount is \$100.00. MIFAB reserves the right to apply a minimum order charge to equal \$100.00. MIFAB's quotation and Terms and Warranties shall be of no effect.

RETURNED GOODS RESTOCKING CHARGE: Standard product may be returned within a one year period only with written permission from MIFAB[®]. All products in catalog are not considered Standard. Standard product to be determined by MIFAB[®]. Returned goods are subject to a 25% restocking charge, plus cost of reconditioning, if necessary, to make material saleable. Material must be returned to MIFAB[®] freight prepaid only after written permission from MIFAB[®] to accept the returned material. Buyer must provide copy of the original invoice on which the material was charged. The original outgoing freight cost to ship the order will be deducted from the credit. Credit allowance will be in the form of merchandise credit only-not cash credit which must be used within 12 months of the date of issue. The value of a return must total \$100.00 to qualify for credit allowance. No credit will be allowed for discontinued, or made to order items. Products designated non stock and / or that have been specially made are not subject to return or cancellation.

LIMITED WARRANTY: MIFAB® warrants each product against defects in material and workmanship for a period of one year from the date of original shipment. In the event of such defects within the warranty period, MIFAB® will, at its option, replace or recondition the product without charge. This shall constitute the exclusive remedy for breach of warranty, and MIFAB® shall not be responsible for any incidental or consequential damages, including, without limitation, damages or other costs resulting from labor charges, delays, vandalism, negligence, fouling aubse, misuse, misuse, misuplication or improper installation of the product.

MIFAB MAKES NO OTHER WARRANTIES EXPRESSED OR IMPLIED AS PROVIDED IN THIS LIMITED WARRANTY.

ILLUSTRATIONS OR TYPICAL INSTALLATIONS: The typical installations for various products in each product section are intended to illustrate the products and their options. Under no circumstances are they to be construed as recommended installation procedures. Consult local codes and project specifications for proper installation instructions.

ALL SALES SUBJECT TO MIFAB'S TERMS AND WARRANTIES.

NOTE: Prices and terms are subject to change without notice and supersede all previous quotations. The right is reserved to change or modify product design or construction without prior notice and without incurring any obligation to make similar changes and modifications to product previously or subsequently sold. Contact MIFAB[®] for any clarification.

CONTENTS © MIFAB® INC. Copyright 2022

CALIFORNIA PROPOSITION 65 WARNING. This product contains chemicals known to the State of California to cause cancer and birth defects or other reproductive harm.

Design and dimensions are subject to modification. Prices do not include applicable taxes. Visit www.mifab.com for the most recent product information.

MIFAB[®], Inc., 1321 West 119th Street, Chicago, Illinois 60643-5109, USA All sales subject to MIFAB's[®] Terms and Warranties. Please refer to inside front cover. Toll Free: 1-800-465-2736, Fax: 1-773-341-3049 sales@mifab.com • Canada Toll Free: 1-800-387-3880 1



MIFAB'S SHIELDED TRANSITION COUPLINGS JOIN SIMILAR AND DISSIMILAR PIPE SIZES AND PIPE MATERIALS

Features:

· Rubber sleeve conforms to ASTM Standard C564

Material Guide

- · Stainless steel meets ASTM Standard A240M All transition couplings use 5/16" hex head screws and tighten to 60 - 80 inch / lbs. torque. · Corrossion resistant Type 300 Series stainless steel Couplings meet and exceed the material and
 - performance requirements of ASTM Standard C1460

"We use the MI-HUB and MI-XHUB no hub couplings from MIFAB. No problems, great service and the best price point in the industry. MIFAB no hub couplings are a win-win for us."

> - Joe Rooks, Manager, L.A. Plumbing Supply, Duarte, CA

3"MI-HUB-TRC-330 3"MI-HUB-TR-330 3"MI-HUB-TR-330

3" Extra Heavy Cast Iron MI-HUB-TR-330 4"MI-HUB-43 4" CAST IRON TOUse Coupling

2".....MI-HUB-42

..Plastic.....MI-HUB-42

.SteelMI-HUB-42 3" Copper...... MI-HUB-TRC-430

..Cast Iron.....MI-HUB-43

4"MI-HUB-TRC-440 4"Plastic......MI-HUB-TR-440 4"MI-HUB-TR-440 4"Extra Heavy Cast Iron......MI-HUB-TR-440

3" COPPER TO...

3"MI-HUB-TRCC-300

3"MI-HUB-TRC-330

4"Extra Heavy Cast Iron MI-HUB-TRS-440

.....Use Coupling

..Plastic.....MI-HUB-TRS-330

.....SteelMI-HUB-TRS-330 3"Extra Heavy Cast Iron MI-HUB-TRS-330 4"MI-HUB-TRC-430 4" COPPER TO... Join.....Use Coupling 4"MI-HUB-TRC-440 4"MI-HUB-TRS-440 4"SteelMI-HUB-TRS-440

..Plastic.....MI-HUB-TR-430 3"MI-HUB-TR-430 ...Extra Heavy Cast Iron......MI-HUB-TR-430

Join

2".....

3"

Join

3"

3"

2"

3"

3"

COUPLINGS THAT JOIN
CAST IRON PIPE

1 1/2" CAST IRON TO

	1 1/2	CAST INON TO
Join		Use Coupling
1"	Plastic	MI-HUB-TRC-1125
1"	Steel	MI-HUB-TRC-1125
1 1/4"	Coppera	MI-HUB-TRC-1125
1 1/4"	Plastic	MI-HUB-TRC-150
1 1/4"	Steel	MI-HUB-TRC-150
1 1/2"	Copper	MI-HUB-TRC-150
1 1/2"	Plastic	MI-HUB-TR-150
1 1/2"	Steel	MI-HUB-TR-150
1 1/2"	Tubular	MI-HUB-TRT-150
2"	Plastic	MI-HUB-TR-215
2"	Steel	MI-HUB-TR-215

2" CAST IRON TO	:
JoinUse Coupling	2
1"PlasticMI-HUB-TRC-2125	2

COUPLINGS THAT JOIN COPPER PIPE

1 1/4" COPPER TO ...

Join		Use Coupling
1 1/4"	.Plastic	.MI-HUB-TRCC-1125
1 1/2"	.Copper	.MI-HUB-TRCC-1125
1 1/2"	.Cast Iron	MI-HUB-TRC-1125
1 1/2"	.Plastic	MI-HUB-TRC-1125
1 1/2"	.Steel	MI-HUB-TRC-1125
2"	.Cast Iron	.MI-HUB-TRC-2125
2"	.Plastic	.MI-HUB-TRC-2125
2"	.Steel	.MI-HUB-TRC-2125

1 1/2" COPPER TO ...

Join		Use Coupling
1"	Plastic	MI-HUB-TRCC-1125
1"	Steel	MI-HUB-TRCC-1125
1 1/4" .	Copper	MI-HUB-TRCC-1125

COUPLINGS THAT JOIN EXTRA HEAVY CAST IRON PIPE

3" EXTRA HEAVY CAS	T IRON TO
Join	Use Coupling
3"Copper	MI-HUB-TRS-330
3"Cast Iron	MI-HUB-TR-330
3"Plastic	MI-HUB-TRP-330
3"Steel	MI-HUB-TRP-330
3"Extra Heavy Cast Iron	MI-HUB-TRP-330
4"Cast Iron	MI-HUB-TR-430
4"Plastic	MI-HUB-TRP-430
4"Steel	MI-HUB-TRP-430
4"Extra Heavy Cast Iron	MI-HUB-TRP-430

1"	.Steel	MI-HUB-TRC-2125
1 1/4"	.Copper	MI-HUB-TRC-2125
1 1/4"	.Plastic	MI-HUB-TRC-215
1 1/4"	.Steel	MI-HUB-TRC-215
1 1/2"	.Copper	MI-HUB-TRC-215
1 1/2"	.Plastic	MI-HUB-TR-215
1 1/2"	.Steel	MI-HUB-TR-215
1 1/2"	.Tubular	MI-HUB-TRT-215
2"	.Copper	MI-HUB-TRC-220
2"	.Plastic	MI-HUB-TR-200
2"	.Steel	MI-HUB-TR-200
3"	.Cast Iron	MI-HUB-32
4"	.Cast Iron	MI-HUB-42

3" CAST IRON TO			
Join		Use Coupling	
2"	Copper	MI-HUB-TRC-320	
2"	Cast Iron	MI-HUB-32	
2"	Plastic	MI-HUB-32	
2"	Steel	MI-HUB-32	

1 1/4" 1 1/2" 1 1/2" 1 1/2" 1 1/2" 2"	Plastic Steel Copper Cast Iron Plastic Steel Copper Cast Iron	MI-HUB-TRCC-150 MI-HUB-TRCC-150 MI-HUB-TRC-150 MI-HUB-TRC-150 MI-HUB-TRC-150 MI-HUB-TRCC-215
	Plastic Steel	

	2	" COPPER TO
Join		Use Coupling
1 1/4"	Plastic	MI-HUB-TRCC-215
1 1/2"	Copper	MI-HUB-TRCC-215
2"	Copper	MI-HUB-TRCC-200
2"	Cast Iron.	MI-HUB-TRC-220
2"	Plastic	MI-HUB-TRC-220
2"	Steel	MI-HUB-TRC-220
3"	Cast Iron.	MI-HUB-TRC-320

4" EXTRA HEAVY CAST	IRON TO
	Use Coupling
Plastic	MI-HUB-TRP-430
Steel	MI-HUB-TRP-430
Extra Heavy Cast Iron	MI-HUB-TRP-430
Copper	MI-HUB-TRS-440
Cast Iron	MI-HUB-TR-440
Plastic	MI-HUB-TRP-440
Steel	MI-HUB-TRP-440
Extra Heavy Cast Iron	MI-HUB-TRP-440
Thinwall Plastic	MI-HUB-TRTW-440
5" EXTRA HEAVY CAST	IRON TO
	Use Coupling
Cast Iron	MI-HUB-TR-550
	PlasticSteel Extra Heavy Cast Iron CopperCast Iron PlasticSteel Extra Heavy Cast Iron Thinwall Plastic

6" EXTRA HEAVY CAST IRON TO...

Join	Use Coupling
6"Cast Iron	1 0
6"Plastic	MI-HUB-TRP-660
6"Steel	MI-HUB-TRP-660
6" Extra Heavy Cast Iron	MI-HUB-TRP-660
8"Cast Iron	MI-HUB-TR-880

8" EXTRA HEAVY CAST IRON TO...Use Coupling Join..... 8"MI-HUB-TR-880

CALIFORNIA PROPOSITION 65 WARNING. This product contains chemicals known to the State of California to cause cancer and birth defects or other reproductive harm.

2

Design and dimensions are subject to modification. Prices do not include applicable taxes. Visit www.mifab.com for the most recent product information.

MIFAB®, Inc., 1321 West 119th Street, Chicago, Illinois 60643-5109, USA

All sales subject to MIFAB's® Terms and Warranties. Please refer to inside front cover.

5" ...

CI	=	Ca	st Iron
к	=	Co	pper
LD	=	Lea	ad
ΡL	=	Pla	stic (Sch. 40)
ХН	CI	=	Extra Heavy Cast Iron
ST	=	Ste	el



OUPLINGS THAT JOIN SCHEDULE

 40 PLASTIC PIPE (ABS + PVC)

 1" PLASTIC TO...

 1 1/4"
 MI-HUB-TRCC-1125

 1 1/4"
 MI-HUB-TRCC-1125

 1 1/2"
 Cast Iron
 MI-HUB-TRC-1125

 1 1/2"
 Plastic
 MI-HUB-TRC-1125

 1 1/2"
 Plastic
 MI-HUB-TRC-1125

 1 1/2"
 Steel
 MI-HUB-TRC-1125

2".....MI-HUB-TRC-2125

2".....MI-HUB-TRC-2125 2".....MI-HUB-TRC-2125 1 1/4" PLASTIC TO...

1"Plastic......MI-HUB-TRCC-1125

1"MI-HUB-TRCC-1125 1 1/4"Copper.....MI-HUB-TRCC-1125

 1 1/4"
 Plastic
 MI-HUB-TRCC-150

 1 1/4"
 Steel
 MI-HUB-TRCC-150

 1 1/2"
 Copper
 MI-HUB-TRC-150

 1 1/2"
 Cast Iron
 MI-HUB-TRC-150

 1 1/2"
 Plastic
 MI-HUB-TRC-150

 1 1/2"
 Steel
 MI-HUB-TRC-150

 1 1/2"
 Steel
 MI-HUB-TRC-150

 1 1/2" PLASTIC TO...

 1"Plastic........MI-HUB-TRC-1125

 1"SteelMI-HUB-TRC-1125

 1 1/4"Copper......MI-HUB-TRC-1125

 1 1/4"
 Plastic
 MI-HUB-TRC-150

 1 1/4"
 Steel
 MI-HUB-TRC-150

 1 1/2"
 Copper
 MI-HUB-TR-150

 1 1/2"
 Cast Iron
 MI-HUB-TR-150

 1 1/2"
 Plastic
 MI-HUB-TR-150

 1 1/2"
 Steel
 MI-HUB-TR-150

 1 1/2"
 Tubular
 MI-HUB-TR-150

 1 1/2"
 Cast Iron
 MI-HUB-TR-150

 2"
 Cast Iron
 MI-HUB-TR-215

 2"
 Plastic
 MI-HUB-TR-215

 2"
 Plastic
 MI-HUB-TR-215

 2"
 Steel
 MI-HUB-TR-215

 2"
 Steel
 MI-HUB-TR-215

STEEL PIPE

 I" STEEL TO...

 1 1/4"
 Plastic
 MI-HUB-TRCC-1125

 1 1/4"
 Steel
 MI-HUB-TRCC-1125

 1 1/2"
 Copper
 MI-HUB-TRCC-1125

 1 1/2"
 Cast Iron
 MI-HUB-TRCC-1125

 1 1/2"
 Plastic
 MI-HUB-TRC-1125

 1 1/2"
 Steel
 MI-HUB-TRC-1125

 1 1/2"
 Cast Iron
 MI-HUB-TRC-1125

 2"
 Cast Iron
 MI-HUB-TRC-2125

2"Plastic......MI-HUB-TRC-2125 2"SteelMI-HUB-TRC-2125

1 1/4" STEEL TO ...

1 1/2"......Cast Iron.....MI-HUB-TRC-150

1 1/2"......Plastic........MI-HUB-TRC-150 1 1/2".....Steel......MI-HUB-TRC-150 2".....CopperMI-HUB-TRC-215 2".....Cast Iron....MI-HUB-TRC-215 2".....Plastic.....MI-HUB-TRC-215 2".....Steel.....MI-HUB-TRC-215 1 1/2" STEEL TO...

1"Plastic......MI-HUB-TRC-1125

1"SteelMI-HUB-TRC-1125 1 1/4"CopperMI-HUB-TRC-1125

1" 1"Plastic......MI-HUB-TRCC-1125

 1"......Steel
 MI-HUB-TRCC-1125

 1"......Copper (IPS)
 MI-HUB-TRCC-1125

 1 1/4"
 Copper

 1 1/4"
 Plastic

 1 1/4"
 MI-HUB-TRCC-150

 1 1/4"
 MI-HUB-TRCC-150

 1 1/4"
 MI-HUB-TRCC-150

 1 1/2"
 Copper

1"Steel

.....MI-HUB-TRCC-1125



2" PLASTIC TO.

2 7 6	A3110 10
1"Plastic	MI-HUB-TRC-2125
1"Steel	MI-HUB-TRC-2125
1"Copper (IPS)	MI-HUB-TRC-2125
1 1/4"Copper	MI-HUB-TRC-2125
1 1/4"Plastic	MI-HUB-TRC-215
1 1/4"Steel	MI-HUB-TRC-215
1 1/2"Copper	MI-HUB-TRC-215
1 1/2"Cast Iron	MI-HUB-TR-215
1 1/2"Plastic	MI-HUB-TR-215
1 1/2"Steel	MI-HUB-TR-215
1 1/2"Tubular	MI-HUB-TRT-215
2"Copper	MI-HUB-TRC-220
2"Cast Iron	MI-HUB-TR-200
2"Plastic	MI-HUB-TR-200
2"Steel	MI-HUB-TR-200
3"Cast Iron	MI-HUB-32
4"Cast Iron	MI-HUB-42

3" PLASTIC TO

3"	Copper	MI-HUB-TRS-330
3"	Cast Iron	MI-HUB-TR-330
3"	Plastic	MI-HUB-TRP-330
3"	Steel	MI-HUB-TRP-330
3"	Extra Heavy Cast Iron	MI-HUB-TRP-330
4"	Cast Iron	MI-HUB-TR-430
4"	Plastic	MI-HUB-TRP-430
4"	Steel	MI-HUB-TRP-430
4"	Extra Heavy Cast Iron	MI-HUB-TRP-430

4" PLASTIC TO...

3"	Plastic	MI-HUB-TRP-430
3"	Steel	MI-HUB-TRP-430
3"	Extra Heavy Cast Iron	MI-HUB-TRP-430
4"	Copper	MI-HUB-TRS-440
4"	Cast Iron	MI-HUB-TR-440
4"	Plastic	MI-HUB-TRP-440
4"	Steel	MI-HUB-TRP-440
4"	Extra Heavy Cast Iron	MI-HUB-TRP-440
4"	Thinwall Plastic	MI-HUB-TRTW-440

1/4"Plastic	MI-HUB-TRC-150
1/4"Steel	MI-HUB-TRCC-150
1/2"Copper	MI-HUB-TRC-150

1

1

1 1/2" STEEL TO		
1 1/2"Cast Iron	MI-HUB-TR-150	
1 1/2"Plastic	MI-HUB-TR-150	
1 1/2"Steel	MI-HUB-TR-150	
1 1/2"Tubular	MI-HUB-TRCC-150	
2"Cast Iron	MI-HUB-TR-215	
2"Plastic	MI-HUB-TR-215	
2"Steel	MI-HUB-TR-215	

1"	.Copper (IPS)	.MI-HUB-TRC-2125
1 1/4"	.Copper	.MI-HUB-TRC-2125
1 1/4"	.Plastic	.MI-HUB-TRC-215
1 1/4"	.Steel	.MI-HUB-TRC-215
1 1/2"	.Copper	.MI-HUB-TRC-215
1 1/2"	.Cast Iron	.MI-HUB-TR-215
1 1/2"	.Plastic	.MI-HUB-TR-215
1 1/2"	.Steel	.MI-HUB-TR-215
1 1/2"	.Tubular	.MI-HUB-TRT-215
2"	.Copper	.MI-HUB-TRC-220
2"	.Cast Iron	.MI-HUB-TR-200
2"	.Plastic	.MI-HUB-TR-200
2"	.Steel	.MI-HUB-TR-200
3"	.Cast Iron	.MI-HUB-32
4"	.Cast Iron	.MI-HUB-42

NH-2022-06

5" PLASTIC TO ...

5"MI-HUB-TR-550

6" PLASTIC TO		
6"	Cast Iron	MI-HUB-TR-660
6"	Plastic	MI-HUB-TRP-660
6"	Steel	MI-HUB-TRP-660
6"	Extra Heavy Cast Iron	MI-HUB-TRP-660

8" PLASTIC TO ...

......Cast Iron......MI-HUB-TR-880

8"

THINWALL PLASTIC PIPE (sewer and drain)

4" THINWALL PLASTIC TO		
Join		Use Coupling
4"	Plastic (Sch. 40)	MI-HUB-TRTW-440
4"	Steel	MI-HUB-TRTW-440
4"	Extra Heavy Cast I	ronMI-HUB-TRTW-440

COUPLINGS THAT JOIN TUBULAR PIPE

1 1/2" TUBULAR TO		
Join	Use Coupling	
1 1/2"Cast Iron	MI-HUB-TRT-150	
1 1/2"Plastic	MI-HUB-TRT-150	
1 1/2"Steel	MI-HUB-TRT-150	
1 1/2"Tubular	MI-HUB-TRT-155	
2"Cast Iron	MI-HUB-TRT-215	
2"Plastic	MI-HUB-TRT-215	
2"Steel	MI-HUB-TRT-215	

3" STEEL TO	
3"Copper	MI-HUB-TRS-330
3"Cast Iron	MI-HUB-TR-330
3"Plastic	MI-HUB-TRP-330
3"Steel	MI-HUB-TRP-330
3"Extra Heavy Cast Iron	MI-HUB-TRP-330
4"Cast Iron	MI-HUB-TR-430
4"Plastic	MI-HUB-TRP-430
4"Steel	MI-HUB-TRP-430
4" Extra Heavy Cast Iron	MI-HUB-TRP-430

4" STEEL TO									
3"Plastic	MI-HUB-TRP-430								
3"Steel	MI-HUB-TRP-430								
3"Extra Heavy Cast Iron	MI-HUB-TRP-430								
4"Copper	MI-HUB-TRS-440								
4"Cast Iron	MI-HUB-TR-440								
4"Plastic	MI-HUB-TRP-440								
4"Steel	MI-HUB-TRP-440								
4"Extra Heavy Cast Iron	MI-HUB-TRP-440								
4"Thinwall Plastic	MI-HUB-TRTW-440								
5" STEEL T	0								

6" STEE	L TO
Cast Iron	MI-HUB-TR-660

•		
6"	Plastic	MI-HUB-TRP-660
6"	Steel	MI-HUB-TRP-660
6"	Extra Heavy Cast Iron	MI-HUB-TRP-660

8" STEEL TO ...

......Cast Iron......MI-HUB-TR-880

CALIFORNIA PROPOSITION 65 WARNING. This product contains chemicals known to the State of California to cause cancer and birth defects or other reproductive harm.

Design and dimensions are subject to modification. Prices do not include applicable taxes. Visit www.mifab.com for the most recent product information.

MIFAB®, Inc., 1321 West 119th Street, Chicago, Illinois 60643-5109, USA

Toll Free: 1-800-465-2736, Fax: 1-773-341-3049 sales@mifab.com • Canada Toll Free: 1-800-387-3880

8"

All sales subject to MIFAB's® Terms and Warranties. Please refer to inside front cover.





MI-HUB REGULAR NO HUB COUPLINGS

j mm

Tested and certified to ASTM Standard # C1277, # C1460 and ASTM Standard #C564. Oil Immersion test: 80% Max. Volume. All models are listed with IAPMO and NSF certified to CISPI 310. 5/16" driver required to tighten bolts. Gaskets are made from neoprene.

NOTE: For couplings with two bands, tighten 1-2, couplings with four bands, tighten 2-3-1-4 and couplings with six bands, tighten 3-2-1-4-5-6 alternately until minimum 60 inch lbs. of torque is attained for each band. Tested to maintain 4.3 p.s.i. maximum line pressure. (10' head pressure.) Tested by I.A.P.M.O. to comply to the CISPI 310, CSA CSA B602 (File # 247608) and B70 Standards. Tested and certified by Intertek Testing Services to CAN/ULC S102.2, "Smoke Test." Stainless Steel Shield and Clamps are made from Type 301 S.S. Bolts are Type 305 Stainless Steel, 5/16" hex head. NSF Certified to the CISPI 310 Standard.



1 1/2" - 8" are tested and certified to the ASTM C1460 Standard. They can be used to connect Cast Iron pipe to Plastic, steel or Extra Heavy Cast Iron pipe.

MODEL NUMBER	PIPE SIZE	C HEIGHT	INSTALLATION TORQUE (IN LBS)	ASTM C1277 HYDROSTATIC PRESSURE REQUIREMENT	NUMBER OF CLAMPS PER COUPLING	CARTON QUANTITY	PALLET QUANTITY	LIST PRICE, Each Piece
MI-HUB-150	1-1/2″	2.125" (54)	60	20 psi	2	100	3,600	\$31.25
MI-HUB-2	2″	2.125" (54)	60	20 psi	2	100	3,000	\$31.25
MI-HUB-2150	2" x 1-1/2"	2.125" (54)	60	20 psi	2	100	3,000	\$36.50
MI-HUB-3	3″	2.125" (54)	60	20 psi	2	100	1,600	\$37.50
MI-HUB-32	3" x 2"	2.125" (54)	60	20 psi	2	100	1,600	\$57.00
MI-HUB-4	4"	2.125" (54)	60	20 psi	2	100	1,200	\$44.25
MI-HUB-42	4" x 2"	2.125" (54)	60	20 psi	2	64	1,536	\$80.75
MI-HUB-43	4" x 3"	2.125" (54)	60	20 psi	2	64	1,536	\$67.75
MI-HUB-5	5″	3" (76)	60	20 psi	4	20	480	\$108.00
MI-HUB-6	6″	3" (76)	60	10 psi	4	25	300	\$112.00
MI-HUB-8	8″	4" (102)	60	6 psi	4	15	180	\$212.00
MI-HUB-10	10″	4" (102)	60	6 psi	4	12	144	\$280.00
MI-HUB-12	12″	5.43" (138)	60	6 psi	6	8	40	\$291.50
MI-HUB-15	15″	5.43" (138)	60	6 psi	6	4	28	\$408.00

CROSS REFERENCE										
MIFAB	Anaco	Clamp-All	Fernco	Husky	Ideal	Mission	Tyler			
MI-HUB	NH	-	NH	-	M8G	С	NH			
MI-XHUB	-	Hi-Torq 125	HD	SD4000	H8G	HW	Wide Body			

"The MIFAB MI-XHUB heavy duty no hub couplings are great and easy to order and they never have had a failure in the field." – CD West, Aurora Winnelson, Aurora, CO

CALIFORNIA PROPOSITION 65 WARNING. This product contains chemicals known to the State of California to cause cancer and birth defects or other reproductive harm.

Design and dimensions are subject to modification. Prices do not include applicable taxes. Visit www.mifab.com for the most recent product information.

MIFAB[®], Inc., 1321 West 119th Street, Chicago, Illinois 60643-5109, USA All sales subject to MIFAB's[®] Terms and Warranties. Please refer to inside front cover.

Toll Free: 1-800-465-2736, Fax: 1-773-341-3049 sales@mifab.com • Canada Toll Free: 1-800-387-3880

4





MI-XHUB HEAVY DUTY NO HUB COUPLINGS



С

Tested and certified to ASTM Standard # C1540, # C1460 and ASTM Standard #C564. Oil Immersion test: 80% Max. Volume. All models are listed with IAPMO (U.P.C.). 3/8" driver required to tighten bolts. Gaskets are made from neoprene.

NOTE: For couplings with four bands, tighten 2-3-1-4 and couplings with six bands, tighten 3-2-1-4-5-6 alternately until minimum 80 inch lbs. of torque is attained for each band. Tested to maintain 8.6 p.s.i. maximum line pressure. (20' head pressure.) Tested by I.A.P.M.O. to comply to the FM 1680 (except for markings) and CSA B602 Standards (up to 10"). Per OSHPD Code Application Notice 5-311.9 revised 6/29/2011, signed by Paul Coleman, Section 1 (a) states that: "the use of couplings that have been tested to conform to the performance requirements of FM Approvals, Approval Standard 1680, Class I, by FM Approvals or by a nationally recognized independent testing agency." are acceptable. The MI-XHUB are also tested and certified by Intertek Testing Services to CAN / ULC S102.2 "Smoke Test" Stainless Steel Shield and Clamps are made from Type 304 S.S. Bolts are Type 305 Stainless Steel, 3/8" hex head.



1 ½" - 8" are tested and certified to the ASTM C1460 Standard. They can be used to connect Cast Iron pipe to Plastic, steel or Extra Heavy Cast Iron pipe.

MODEL NUMBER	PIPE SIZE	C HEIGHT	INSTALLATION TORQUE (IN LBS)	ASTM C1540 HYDROSTATIC PRESSURE REQUIREMENT	NUMBER OF CLAMPS PER COUPLING	CARTON QUANTITY	PALLET QUANTITY	LIST PRICE, Each Piece
MI-XHUB-150	1-1/2″	3" (76)	80 - 100	30 psi	4	75	2,700	\$26.75
MI-XHUB-2	2"	3" (76)	80 - 100	30 psi	4	72	1,512	\$28.50
MI-XHUB-2150	2" x 1 1/2"	3" (76)	80 - 100	30 psi	4	72	1,512	\$35.75
MI-XHUB-3	3″	3" (76)	80 - 100	30 psi	4	24	960	\$33.00
MI-XHUB-32	3" x 2"	3" (76)	80 - 100	30 psi	4	24	960	\$44.00
MI-XHUB-4	4"	3" (76)	80 - 100	30 psi	4	24	720	\$38.50
MI-XHUB-42	4" x 2"	3" (76)	80 - 100	30 psi	4	24	864	\$61.00
MI-XHUB-43	4" x 3"	3" (76)	80 - 100	30 psi	4	24	864	\$52.00
MI-XHUB-5	5″	3" (76)	80 - 100	30 psi	6	27	324	\$79.00
NEW MI-XHUB-54	5" x 4"	3" (76)	80 - 100	30 psi	6	27	324	\$87.50
MI-XHUB-6	6″	3" (76)	80 - 100	27 psi	6	27	324	\$93.50
NEW MI-XHUB-64	6" x 4"	3" (76)	80 - 100	27 psi	6	27	324	\$111.25
MI-XHUB-8	8″	4" (102)	80 - 100	15 psi	6	15	180	\$184.75
MI-XHUB-10	10″	4" (102)	80 - 100	9 psi	6	12	120	\$237.50
MI-XHUB-12	12"	5.43" (138)	80 - 100	6 psi	6	5	60	\$303.25
MI-XHUB-15	15″	5.43" (138)	80 - 100	6 psi	6	4	28	\$401.50

CROSS REFERENCE									
MIFAB	Anaco	Clamp-All	Fernco	Husky	Ideal	Mission	Tyler		
MI-HUB	NH	-	NH	-	M8G	С	NH		
MI-XHUB	-	Hi-Torq 125	HD	SD4000	H8G	HW	Wide Body		

CALIFORNIA PROPOSITION 65 WARNING. This product contains chemicals known to the State of California to cause cancer and birth defects or other reproductive harm.

Design and dimensions are subject to modification. Prices do not include applicable taxes. Visit www.mifab.com for the most recent product information.

MIFAB[®], Inc., 1321 West 119th Street, Chicago, Illinois 60643-5109, USA

All sales subject to MIFAB's® Terms and Warranties. Please refer to inside front cover.

Toll Free: 1-800-465-2736, Fax: 1-773-341-3049

sales@mifab.com • Canada Toll Free: 1-800-387-3880





MI-QHUB QUICK HUB - REGULAR NO HUB COUPLINGS



Tested and certified to ASTM Standard # C1277, # C1460 and ASTM Standard # C564. Oil Immersion test: 80% Max. Volume. All models are listed with IAPMO and NSF certified to CISPI 310. 5/16" driver required to tighten bolts. Gaskets are made from neoprene and have three sealing rings.

Note: For couplings with two bands, tighten 1-2, couplings with four bands, tighten 2-3-1-4 and couplings with six bands, tighten 3-2-1-4-5-6 alternately until minimum 60 inch lbs. of torque is attained for each band. Tested to maintain 4.3 p.s.i. maximum line pressure. (10' head pressure). Tested by I.A.P.M.O. to comply to the CISPI 310, CSA B602 and B70 Standards. Tested and certified by Intertek Testing Services to CAN/ ULC S102.2 "Smoke Test". Stainless Steel Shield and Clamps are made from Type 301. Stainless Steel bolts are Type 305 Stainless Steel, 5/16" hex head.







X = Do not remove the gasket from the shield

US PATENT #10,100,956		US PATENT #10,253, 885		US PATENT #10,557,578
FEATURES	40% less labor.	Less skilled labor required.	Faster install quicker to ma	ation: Complete job ke deadlines.

ONE AND DONE. Fastest installation on the market. Quick Hub fits easily and effortlessly onto pipe and fittings. With Quick Hub there is no need to remove the gasket from the shield, roll the gasket over the pipe or waste time fumbling with a loose shield. The patented hourglass shape design ensures the gasket remains within the shield during shipping and handling and allows the Quick Hub to be easily pushed onto the pipe.

1 1/2" - 8" are tested and certified to the ASTM C1460 Standard. They can be used to connect Cast Iron pipe to Plastic, steel or Extra Heavy Cast Iron pipe.

MODEL NUMBER	PIPE SIZE	C HEIGHT	INSTALLATION TORQUE (IN LBS)	ASTM C1277 HYDROSTATIC PRESSURE REQUIREMENT	NUMBER OF CLAMPS PER COUPLING	CARTON QUANTITY	PALLET QUANTITY	LIST PRICE, Each Piece
MI-QHUB-150	1-1/2″	2.125" (54)	60	20 psi	2	100	3,600	\$31.25
MI-QHUB-2	2"	2.125" (54)	60	20 psi	2	100	3,000	\$31.25
MI-QHUB-3	3″	2.125" (54)	60	20 psi	2	100	1,600	\$37.50
MI-QHUB-4	4"	2.125" (54)	60	20 psi	2	100	1,200	\$44.25
MI-QHUB-5	5″	3" (76)	60	20 psi	4	20	480	\$108.00
MI-QHUB-6	6″	3" (76)	60	10 psi	4	25	300	\$112.00
MI-QHUB-8	8″	4" (102)	60	6 psi	4	15	180	\$212.00
MI-QHUB-10	10″	4" (102)	60	6 psi	4	12	144	\$280.00
MI-QHUB-12	12″	5.43" (138)	60	6 psi	6	8	40	\$291.50

CROSS REFERENCE

MIFAB	Anaco	Clamp-All	Fernco	Husky	Ideal	Mission	Tyler			
MI-QHUB	NH	-	NH	-	M8G	С	NH			
MI-QXHUB	-	Hi-Torq 125	HD	SD4000	H8G	HW	Wide Body			

"I've been installing hub cast iron for over 25 years and this new MIFAB Quick Hub no hub band is the biggest improvement I have used. It's a labor saver and a must have for any project large or small!!"

- Forest Powell, General Foreman, Collins Plumbing, San Diego, CA

CALIFORNIA PROPOSITION 65 WARNING. This product contains chemicals known to the State of California to cause cancer and birth defects or other reproductive harm.

Design and dimensions are subject to modification. Prices do not include applicable taxes. Visit www.mifab.com for the most recent product information.

MIFAB[®], Inc., 1321 West 119th Street, Chicago, Illinois 60643-5109, USA All sales subject to MIFAB's[®] Terms and Warranties. Please refer to inside front cover.





QUICK HUB - HEAVY DUTY NO HUB COUPLINGS I-QXHUB



Tested and certified to ASTM Standard #C1540, #C1460 and ASTM Standard #C564. Oil Immersion test: 80% Max. Volume. All models are listed with IAPMO. 3/8" driver required to tighten bolts. Gaskets are made from neoprene and have three sealing rings.

Note: For couplings with four bands, tighten 2-3-1-4 and couplings with six bands, tighten 3-2-1-4-5-6 alternately until minimum 80 inch lbs. of torque is attained for each band. Tested to maintain 8.6 p.s.i. maximum line pressure. (20' head pressure.) Tested by I.A.P.M.O. to comply to the FM 1680 (except for markings) and CSA B602 Standards (up to 10"). Per OSHPD Code Application Notice 5-311.9 revised 6/29/2011, signed by Paul Coleman, Section 1 (a) states that: "the use of couplings that have been tested to conform to the performance requirements of FM Approvals, Approval Standard 1680, Class I, by FM Approvals or by a nationally recognized independent testing agency." are acceptable. The MI-QXHUB are also tested and certified by Intertek Testing Services to CAN/ ULC S102.2 "Smoke Test". Stainless Steel Shield and Clamps are made from Type 304. Stainless Steel bolts are Type 305 Stainless Steel, 3/8" hex head.





X = Do not remove thegasket from the shield

FEATURES	40% less labor.	Less skilled labor	Faster installation: Complete	
	40 % 1855 18001.	required.	job quicker to make deadlines.	

1 ½" - 8" are tested and certified to the ASTM C1460 Standard. They can be used to connect Cast Iron pipe to Plastic, steel or Extra Heavy Cast Iron pipe.

MODEL NUMBER	PIPE SIZE	C HEIGHT	INSTALLATION TORQUE (IN LBS)	ASTM C1540 HYDROSTATIC PRESSURE REQUIREMENT	NUMBER OF CLAMPS PER COUPLING	CARTON QUANTITY	PALLET QUANTITY	LIST PRICE, Each Piece
MI-QXHUB-150	1-1/2″	3" (76)	80 - 100	30 psi	4	75	2,700	\$26.75
MI-QXHUB-2	2″	3" (76)	80 - 100	30 psi	4	72	1,512	\$28.50
MI-QXHUB-3	3″	3" (76)	80 - 100	30 psi	4	24	960	\$33.00
MI-QXHUB-4	4"	3" (76)	80 - 100	30 psi	4	24	720	\$38.50
MI-QXHUB-5	5″	4" (102)	80 - 100	30 psi	6	27	324	\$79.00
MI-QXHUB-6	6″	4" (102)	80 - 100	27 psi	6	27	324	\$93.50
MI-QXHUB-8	8″	4" (102)	80 - 100	15 psi	6	15	180	\$184.75
MI-QXHUB-10	10″	4" (102)	80 - 100	9 psi	6	12	120	\$237.50
MI-QXHUB-12	12″	5.43" (138)	80 - 100	6 psi	6	5	60	\$303.25
MI-QXHUB-15	15"	5.43" (138)	80 - 100	6 psi	6	4	28	\$401.50

CROSS REFERENCE

MIFAB	Anaco	Clamp-All	Fernco	Husky	Ideal	Mission	Tyler
MI-QHUB	NH	-	NH	-	M8G	С	NH
MI-QXHUB	-	Hi-Torq 125	HD	SD4000	H8G	HW	Wide Body

CALIFORNIA PROPOSITION 65 WARNING. This product contains chemicals known to the State of California to cause cancer and birth defects or other reproductive harm.

Design and dimensions are subject to modification. Prices do not include applicable taxes. Visit www.mifab.com for the most recent product information.

MIFAB®, Inc., 1321 West 119th Street, Chicago, Illinois 60643-5109, USA All sales subject to MIFAB's® Terms and Warranties. Please refer to inside front cover.

Toll Free: 1-800-465-2736, Fax: 1-773-341-3049 sales@mifab.com • Canada Toll Free: 1-800-387-3880 7



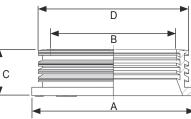


SERVICE WEIGHT GASKETS POG-SW

Tested and certified to ASTM Standard # C564. All models are listed with IAPMO. Gaskets are made from neoprene. Their hardness (durometer) is 55, +/- 5. The MIFAB POG Series are a one piece compression gasket. They are used to join hub and spigot cast iron soil pipe and fittings manufactured to the ASTM A 74 Standard.



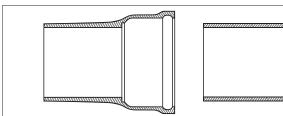


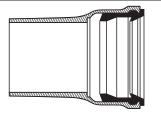


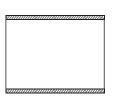
MODEL NUMBER	PIPE SIZE	CARTON QUANTITY	PALLET QUANTITY	LIST PRICE, Each Piece	MISSION #
POG-2-SW	2"	60	2,880	\$15.25	SW2 DT
POG-3-SW	3"	40	1,600	\$20.00	SW3 DT
POG-32-SW	3" x 2"	40	1,600	\$17.25	MR33U 205
POG-4-SW	4"	40	1,280	\$25.00	SW4 DT
POG-43-SW	4" x 3"	40	1,280	\$18.75	MR44U 305
POG-5-SW	5"	30	600	\$38.00	SW5 DT
POG-6-SW	6"	30	600	\$39.25	SW6 DT
POG-8-SW	8"	20	320	\$86.00	SW8 DT
POG-10-SW	10"	10	270	\$130.75	SW10 DT
POG-12-SW	12"	10	270	\$166.50	SW12 DT
POG-15-SW	15"	10	120	\$199.00	SW15 DT

	POG-SW GASKET DIMENSIONS										
	Ø2"	Ø3"	3"x2"	Ø4"	4"x3"	Ø5"	Ø6"	Ø8"	Ø10"	Ø12"	Ø15"
Α	3.54	4.61	4.61"	5.55	5.55"	6.55	7.76	10.17	12.29	14.29	17.73
В	2.01	3.07	2.01"	4.13	3.07"	5.13	5.98	8.06	10.18	12.18	15.63
С	1.85	1.85	1.85"	1.91	1.91"	1.91	2.18	2.68	2.68	3.43	3.43
D	3.08	4.41	3.08"	5.41"	4.41"	6.13	7.13	9.61	11.73	13.73	17.18

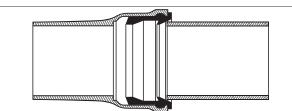
Typical Service Weight Gasket Installation with Hub and Spigot cast iron pipe.





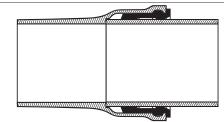


1. Remove any dirt / debris from both pieces of pipe and inside of the hub.



3. Position the spigot end of the pipe at the opening of the hub.

2. Insert the POG-SW gasket into the hub end of the pipe, apply lubricant to the inside of the gasket.



4. Insert the spigot end of the pipe into the hub end. Ensure the pipe passes through the gasket to firmly seal into the hub end.

CROSS REFERENCE							
MIFAB	MIFAB Tyler Charlotte MISSION Jones Stephens						
POG	TY-SEAL/EZ TITE	QUIK-TITE/SV 950	SW2-DUAL TITE	V95- MULTI TITE			
	*	•		1			

CALIFORNIA PROPOSITION 65 WARNING. This product contains chemicals known to the State of California to cause cancer and birth defects or other reproductive harm.

8

Design and dimensions are subject to modification. Prices do not include applicable taxes. Visit www.mifab.com for the most recent product information.

MIFAB®, Inc., 1321 West 119th Street, Chicago, Illinois 60643-5109, USA

All sales subject to MIFAB's® Terms and Warranties. Please refer to inside front cover.





HUB-ARC SHIELDED REPAIR COUPLINGS - CI, PL OR ST TO CI, PL OR ST



MIFAB's MI-HUB-ARC Series of shielded repair couplings are engineered for resistance to heavy earth loads and shear forces and also provide improved pipe alignment. For Cast Iron, Plastic or Steel pipe to Cast Iron, Plastic or Steel pipe. MI-HUB-ARC-44, 55, 66 models illustrated

> Images of all other sizes of MI-HUB-ARC couplings (except for 44, 55, 66 sizes)

\square	
UPC-	
$\langle \checkmark \rangle$	
\sim	

Note: For couplings with two bands, tighten 1-2, couplings with four bands, tighten 2-3-1-4 and couplings with six bands, tighten 3-2-1-4-5-6 alternately until minimum 60 inch lbs. of torque is attained for each band. Tested to maintain 4.3 p.s.i. maximum line pressure (10' head pressure) Tested and Certified to ASTM Standard #C1173. All models are listed with I.A.P.M.O. (U.P.C.) 5/16" driver required to tighten bolts. All models are listed to the National Plumbing Code of Canada and relevant Canadian Standard(s) and bear the cUPC mark of conformity. All models are manufactured in compliance with ASTM #C1173 and CSA B602 Standards. Non constant temperature rating is 140 F. Stainless Steel Clamps and 5/16" hex head bolts are made from Type 300 Stainless Steel.

MODEL NUMBER	PIPE SIZE	A WIDTH	B WIDTH	C HEIGHT	CARTON QUANTITY	PALLET QUANTITY	LIST PRICE, Each Piece
MI-HUB-ARC-22	2" CAST IRON, PLASTIC OR STEEL PIPE TO 2" CAST IRON, PLASTIC OR STEEL PIPE	2.41" (61)	2.41" (61)	3.45 (88)	24	768	\$28.50
MI-HUB-ARC-33	3" CAST IRON, PLASTIC OR STEEL PIPE TO 3" CAST IRON, PLASTIC OR STEEL PIPE	3.38" (86)	3.38" (86)	4.02" (102)	24	768	\$37.00
MI-HUB-ARC-43	4" CAST IRON, PLASTIC OR STEEL PIPE TO 3" CAST IRON, PLASTIC OR STEEL PIPE	4.58" (116)	3.38" (86)	4.02" (102)	24	768	\$66.75
MI-HUB-ARC-44	4" CAST IRON, PLASTIC OR STEEL PIPE TO 4" CAST IRON, PLASTIC OR STEEL PIPE	4.58" (116)	4.58" (116)	4.02" (102)	30	600	\$47.00
MI-HUB-ARC-55	5" CAST IRON, PLASTIC OR STEEL PIPE TO 5" CAST IRON, PLASTIC OR STEEL PIPE	5.52" (140)	5.52" (140)	3.97" (101)	30	600	\$66.75
MI-HUB-ARC-64	6" CAST IRON, PLASTIC OR STEEL PIPE TO 4" CAST IRON, PLASTIC OR STEEL PIPE	6.60" (168)	4.50" (114)	5.74" (146)	20	320	\$115.00
MI-HUB-ARC-65	6" CAST IRON, PLASTIC OR STEEL PIPE TO 5" CAST IRON, PLASTIC OR STEEL PIPE	6.60" (168)	5.62" (143	5.74" (146)	20	320	\$123.00
MI-HUB-ARC-66	6" CAST IRON, PLASTIC OR STEEL PIPE TO 6" CAST IRON, PLASTIC OR STEEL PIPE	6.60" (168)	6.60" (168)	5.74" (146)	10	270	\$89.00
MI-HUB-ARC-88	8" CAST IRON, PLASTIC OR STEEL PIPE TO 8" CAST IRON, PLASTIC OR STEEL PIPE	8.64" (219)	8.64" (219)	6.04" (153)	10	270	\$132.00
MI-HUB-ARC-1010	10" CAST IRON, PLASTIC OR STEEL PIPE TO 10" CAST IRON, PLASTIC OR STEEL PIPE	10.63" (270)	10.63" (270)	5.89" (150)	10	120	\$171.50
MI-HUB-ARC-1212	12" CAST IRON, PLASTIC OR STEEL PIPE TO 12" CAST IRON, PLASTIC OR STEEL PIPE	12.52" (318)	12.52" (318)	6.32" (161)	10	300	\$210.00

CROSS REFERENCE

MIFAB	ANACO	FERNCO (old SR Series)	HUSKY	MISSION	PASCO
	ANACO		HUSKI		
MI-HUB-ARC-22	-	1056-22RC	-	MR56 22 ARC	5622PRC
MI-HUB-ARC-33	-	1056-33RC	-	MR56 33 ARC	5633PRC
MI-HUB-ARC-43	-	1056-43RC	-	MR56 43 ARC	5643PRC
MI-HUB-ARC-44	-	1056-44RC	-	MR56 44 ARC	5644PRC
MI-HUB-ARC-55	-	1056-55RC	-	MR56 55 ARC	5655PRC
MI-HUB-ARC-64	-	1056-64RC	-	MR56 64 ARC	5664PRC
MI-HUB-ARC-65	-	1056-65RC	-	MR56 65 ARC	-
MI-HUB-ARC-66	-	1056-66RC	-	MR56 66 RC	5666PRC
MI-HUB-ARC-88	-	1056-88RC	-	MR56 88 ARC	5688PRC
MI-HUB-ARC-1010	-	1056-1010RC	-	MR56 1010 ARC	561010PRC
MI-HUB-ARC-1212	-	1056-1212RC	-	MR56 1212 ARC	561212PRC

HUB-ARC-CL SHIELDED REPAIR COUPLINGS - CL TO CI / PL / LD / ST



MIFAB's MI-HUB-ARC-CL Series of shielded repair couplings are used to connect clay to cast iron, plastic, lead or steel pipe. Note: For couplings with two bands, tighten 1-2, couplings with four bands, tighten 2-3-1-4 and couplings with six bands, tighten 3-2-1-4-5-6 alternately until minimum 60 inch lbs. of torgue is attained for each band. Tested to maintain 4.3 p.s.i. maximum line pressure (10' head pressure) Tested and Certified to ASTM Standard #C1460. All models are listed with I.A.P.M.O. (U.P.C.) 5/16" driver required to tighten bolts. All models are listed to the National Plumbing Code of Canada and relevant Canadian Standard(s) and bear the cUPC mark of conformity. All models are manufactured in compliance with ASTM #C1460 and CSA B602 Standards. Non constant temperature rating is 140 F. Stainless Steel Clamps and 5/16" hex head bolts are made from Type 300 Stainless Steel.



9

MODEL NUMBER	PIPE SIZE	A	В	С	CARTON	PALLET	LIST PRICE,
MODEL NOMBER	FIFE SIZE	WIDTH	WIDTH	HEIGHT	QUANTITY	QUANTITY	Each Piece
MI-HUB-ARC-CL-400	4" CLAY TO 4" CI/PL/LD/ST	5.36" (136)	4.51" (114)	4.07" (103)	24	768	\$68.50
MI-HUB-ARC-CL-500	5" CLAY TO 5" CI/PL/LD/ST	6.60" (167)	5.50" (140)	5.74" (146)	18	450	\$223.25
MI-HUB-ARC-CL-600	6" CLAY TO 6" CI/PL/LD/ST	7.50 (191)	6.56" (167)	5.89" (150)	10	300	\$116.25
MI-HUB-ARC-CL-640	6" CLAY TO 4" CI/PL/LD/ST	7.50 (191)	4.50" (114)	6.02" (153)	10	300	\$170.50
MI-HUB-ARC-CL-860	8" CLAY TO 6" CI/PL/LD/ST	9.65" (245)	6.63" (168)	6" (152)	10	300	\$117.50
MI-HUB-ARC-CL-880	8" CLAY TO 8" CI/PL/LD/ST	9.76" (248)	8.57" (218)	5.96" (151)	10	300	\$132.00
MI-HUB-ARC-CL-1010	10" CLAY TO 10" CI/PL/LD/ST	12.40 (315)	10.75" (273)	5.90" (150)	10	300	\$163.50

SHIELDED NO HUB REPAIR COUPLINGS

MIFAB	ANACO	FERNCO	HUSKY	MISSION	PASCO
MI-HUB-ARC-CL-400	-	1002-44RC/5002-44RC	-	MR02 44 ARC	56244
MI-HUB-ARC-CL-500		1002-55RC/5002-55RC	-	MR02 55 ARC	-
MI-HUB-ARC-CL-600		1002-66RC/5002-66RC	-	MR02 66 ARC	56266
MI-HUB-ARC-CL-640		1002-64RC/ 5002-64RC	-	MR02 64 ARC	56264
MI-HUB-ARC-CL-860		1002-86RC/5002-86RC	-	MR02 86 ARC	-
MI-HUB-ARC-CL-880		1002-88RC/5002-88RC	-	MR02 88 ARC	56288
MI-HUB-ARC-CL-1010		1002-1010RC / 5002-1010RC		MR02 1010 ARC	5621010

CALIFORNIA PROPOSITION 65 WARNING. This product contains chemicals known to the State of California to cause cancer and birth defects or other reproductive harm.

Design and dimensions are subject to modification. Prices do not include applicable taxes.

Visit www.mifab.com for the most recent product information.

MIFAB®, Inc., 1321 West 119th Street, Chicago, Illinois 60643-5109, USA

All sales subject to MIFAB's® Terms and Warranties. Please refer to inside front cover.

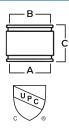


I-HUB-ARC-DI SHIELDED REPAIR COUPLINGS - ASBESTOS CEMENT OR DUCTILE IRON TO CAST IRON OR PLASTIC



MIFAB's MI-HUB-ARC-DI Series of shielded repair couplings are engineered for resistance to heavy earth loads and shear forces and also provide improved pipe alignment. For asbestos cement or ductile iron pipe to cast iron or plastic pipe.

Note: For couplings with two bands, tighten 1-2, couplings with four bands, tighten 2-3-1-4 and couplings with six bands, tighten 3-2-1-4-5-6 alternately until minimum 60 inch lbs. of torque is attained for each band. Tested to maintain 4.3 p.s.i. maximum line pressure (10' head pressure) Tested and Certified to ASTM Standard #C1173. All models are listed with I.A.P.M.O. (U.P.C.) 5/16" driver required to tighten bolts. All models are listed to the National Plumbing Code of Canada and relevant Canadian Standard(s) and bear the cUPC mark of conformity. All models are manufactured in compliance with ASTM #C1173 and CSA B602 Standards. Non constant temperature rating is 140 F. Stainless Steel Clamps and 5/16" hex head bolts are made from Type 300 Stainless Steel.




MODEL NUMBER	PIPE SIZE	A WIDTH	B WIDTH	C HEIGHT	CARTON QUANTITY	PALLET QUANTITY	LIST PRICE, Each Piece
MI-HUB-ARC-DI-88	C-DI-88 8" ASBESTOS CEMENT / DUCTILE IRON TO 8" CI / PL		8.64" (219)	6.04" (153)	10	100	\$125.00

CROSS REFERENCE							
MIFAB	ANACO	FERNCO	HUSKY	MISSION	PASCO		
MI-HUB-ARC-DI-88	-	-	-	MR 51 88ARC	-		

MI-TORQUE TORQUE WRENCH 60 IN. - LBS.

SPECIFICATION: MIFAB® MI-TORQUE black handled 60 in. - lbs. steel torque wrench with 5/16" hex drive.

FUNCTION: The MI-TORQUE wrench is used to tighten MIFAB's MI-HUB Series of regular duty no hub couplings and any other brand of regular duty no hub couplings to 60 inch lbs. in order to connect No Hub soil pipe. The MI-TORQUE wrench tightens with a ratchet action and slips at the 60 inch lbs. preset torque limit to avoid over tightening. The T-shaped handle provides good leverage for the operator and fast and easy one - handed tightening in the right hand direction.



CALIFORNIA PROPOSITION 65 WARNING. This product contains chemicals known to the State of California to cause cancer and birth defects or other reproductive harm.

Design and dimensions are subject to modification. Prices do not include applicable taxes. Visit www.mifab.com for the most recent product information.

MIFAB[®], Inc., 1321 West 119th Street, Chicago, Illinois 60643-5109, USA All sales subject to MIFAB's[®] Terms and Warranties. Please refer to inside front cover.

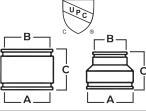
10





FLEXIBLE COUPLINGS CI, PL, ST OR LD TO CI, PL, ST, OR LD MI-FLEX

MIFAB's MI-FLEX Series of flexible rubber couplings are used to connect cast iron, plastic, steel or lead pipe to cast iron, plastic, steel or lead pipe.



Note: For couplings with two bands, tighten 1-2, alternately until minimum 60 inch lbs. of torque is attained for each band. Tested to maintain 4.3 p.s.i. maximum line pressure (10' head pressure) Tested and Certified to ASTM Standard #C1173. All models are listed with I.A.P.M.O. (U.P.C.) 5/16" driver required to tighten bolts. All models are listed to the National Plumbing Code of Canada and relevant Canadian Standard(s) and bear the cUPC mark of conformity. All models are manufactured in compliance with ASTM #C1173 and CSA B602 Standards. Non constant temperature rating is 140 F. Stainless Steel Clamps and 5/16" hex head bolts are made from Type 300 Stainless Steel.



MODEL			Α		3	С	CARTON	PALLET	LIST PRICE,
NUMBER	PIPE SIZE	MIN	MAX	MIN	MAX	HEIGHT	QUANTITY	QUANTITY	Each Piece
MI-FLEX-075	3/4" Tubing / Copper or 1 1/4" PL / ST / LD x 3/4" PL / ST / LD Flex coupling	1.05" (27)	1.45" (36)	1.05" (27)	1.45" (36)	2.23" (56)	100	4,500	\$11.75
MI-FLEX-100	1" Tubing / Copper or 1 1/4" PL / ST / LD x 1 1" PL / ST / LD Flex coupling	1.31" (33)	1.72" (44)	1.31" (33)	1.72" (44)	2.38 (60)	100	4,500	\$13.50
MI-FLEX-125	1 1/2" Tubing / Copper or 1 1/4" PL / ST / LD x 1 1/4" PL / ST / LD Flex coupling	1.42" (36)	1.69" (43)	1.42" (36)	1.69" (43)	3.50" (89)	100	4,500	\$14.00
MI-FLEX-15125	1 1/2" CI / PL / ST / LD x 1 1/2" Tubing, Copper or 1 1/4" PL / ST / LD Flex coupling	1.73" (44)	1.97" (50)	1.34" (34)	1.69" (43)	3.50" (89)	100	4,500	\$15.75
MI-FLEX-150	1 1/2" CI / PL / ST / LD x 1 1/2" CI / PL / ST / LD Flex coupling	1.73"	2" (52)	1.73"	2" (52)	3.50" (89)	100	4,500	\$15.25
MI-FLEX-200	2" CI / PL / ST / LD x 2" CI / PL / ST / LD Flex coupling	2.20" (56)	2.50" (64)	2.20"	2.50" (64)	3.50" (89)	100	2,200	\$17.00
MI-FLEX-215	2" CI / PL / ST / LD x 1 1/2" CI / PL / ST / LD Flex coupling	2.13" (54)	2.50" (64)	1.70" (43)	1.97" (50)	3.50" (89)	100	3,200	\$18.00
MI-FLEX-300	3" CI / PL / ST / LD x 3" CI / PL / ST / LD Flex coupling	2.60" (66)	3.18" (81)	2.60" (66)	3.18" (81)	2.75" (70)	80	1,920	\$22.75
MI-FLEX-315	3" CI / PL / ST / LD x 1 1/2" CI / PL / ST / LD Flex coupling	3.35" (85)	3.96" (101)	1.91" (49)	2.49" (63)	4" (102)	90	2,160	\$27.50
MI-FLEX-320	3" CI / PL / ST / LD x 2" CI / PL / ST / LD Flex coupling	2.60"	3.18" (81)	2.20"	2.50" (64)	2.75" (70)	90	2,160	\$21.50
MI-FLEX-400	4" CI / PL / ST / LD x 4" CI / PL / ST / LD Flex coupling	4.02"	4.65" (118)	4.02" (102)	4.65" (118)	4" (102)	60	1,320	\$28.75
MI-FLEX-415	4" CI / PL / ST / LD x 1 1/2" CI / PL / ST / LD Flex coupling	4.02" (102)	4.50" (114)	1.73"	1.97" (50)	4" (102)	60	1,800	\$42.25
MI-FLEX-420	4" CI / PL / ST / LD x 2" CI / PL / ST / LD Flex coupling	4.02" (102)	4.50" (114)	2.20"	2.50" (64)	4" (102)	60	1,800	\$39.75
MI-FLEX-430	4" CI / PL / ST / LD x 3" CI / PL / ST / LD Flex coupling	4.02" (102)	4.50" (114)	2.60" (66)	3.18" (81)	4" (102)	60	1,440	\$30.25
MI-FLEX-500	5" CI / PL / ST / LD x 5" CI / PL / ST / LD Flex coupling	5.20" (132)	5.70" (145)	5.20" (132)	5.70" (145)	4" (102)	30	720	\$46.75
MI-FLEX-540	5" CI / PL / ST / LD x 4" CI / PL / ST / LD Flex coupling	5.25" (133)	5.66" (144)	3.87" (98)	4.33" (110)	4" (102)	30	720	\$52.50
MI-FLEX-600	6" CI / PL / ST / LD x 6" CI / PL / ST / LD Flex coupling	6.30" (160)	6.69" (170)	6.30" (160)	6.69" (170)	6" (152)	18	432	\$61.00
MI-FLEX-640	6" CI / PL / ST / LD x 4" CI / PL / ST / LD Flex coupling	6.29" (160)	6.75" (171)	4.08" (104)	4.55" (116)	5.75" (146)	30	720	\$71.50
MI-FLEX-650	6" CI / PL / ST / LD x 5" CI / PL / ST / LD Flex coupling	5.97" (152)	6.54" (166)	5.15" (131)	5.65" (144)	5.75" (146)	30	720	\$73.50
MI-FLEX-800	8" CI / PL / ST / LD x 8" CI / PL / ST / LD Flex coupling	8" (203)	8.74" (222)	8" (203)	8.74" (222)	6" (152)	10	240	\$95.00
MI-FLEX-840	8" CI / PL / ST / LD x 4" CI / PL / ST / LD Flex coupling	8" (203)	8.74" (222)	4.02" (102)	4.65" (118)	6" (152)	10	240	\$150.00
MI-FLEX-860	8" CI / PL / ST / LD x 6" CI / PL / ST / LD Flex coupling	8.05" (204)	8.60" (218)	5.85" (149)	6.38" (162)	6" (152)	10	240	\$109.75
MI-FLEX-1000	10" CI / PL / ST / LD x 10" CI / PL / ST / LD Flex coupling	10.10" (257)	10.78" (274)	10.24" (260)	10.78" (274)	6" (152)	8	192	\$136.00
MI-FLEX-1008	10" CI / PL / ST / LD x 8" CI / PL / ST / LD Flex coupling	9.60" (244)	10.40" (264)	7.75" (197)	8.56" (217)	6" (152)	8	192	\$149.50
MI-FLEX-1200	12" CI / PL / ST / LD x 12" CI / PL / ST / LD Flex coupling	12.05" (306)	12.65" (321)	12.05" (306)	12.65" (321)	6" (152)	4	44	\$159.50

CROSS REFERENCE

MIFAB	ANACO	FERNCO	HUSKY	MISSION	PASCO
MI-FLEX-075	-	1056-075	-	MR 56 075	56075
MI-FLEX-125	-	1056-125	-	MR56 100	56100
MI-FLEX-125	-	1056-125	-	MR 56 125	56125
MI-FLEX-15125	-	1056-15125	-	MR 56 15125	5615125
MI-FLEX-150	6011	1056-150	6011	MR 56 15	5615
MI-FLEX-200	6023	1056-22	6023	MR 56 22	5622
MI-FLEX-215	6021	1056-215	6021	MR 56 215	56215
MI-FLEX-300	6035	1056-33	6035	MR 56 33	5633
MI-FLEX-315	-	1056-315	-	MR 56 315	56315
MI-FLEX-320	6033	1056-32	6033	MR 56 32	5632
MI-FLEX-400	6043	1056-44	6043	MR 56 44	5644
MI-FLEX-415	-	1056-415	-	MR 56 415	56415
MI-FLEX-420	6040	1056-42	6040	MR 56 42	5642
MI-FLEX-430	6041	1056-43	6041	MR 56 43	5643
MI-FLEX-500	-	1056-55	-	MR 56 55	5655
MI-FLEX-540	-	1056-540	-	MR 56 54	5654
MI-FLEX-600	-	1056-66	-	MR 56 66	5666
MI-FLEX-640	-	1056-64	-	MR 56 64	5664
MI-FLEX-650	-	1056-65	-	MR 56 65	5665
MI-FLEX-800	-	1056-88	-	MR 56 88	5688
MI-FLEX-840	-	1056-84	-	MR 56 84	5684
MI-FLEX-860	-	1056-86	-	MR 56 86	5686
MI-FLEX-1000	-	1056-1010	-	MR 56 1010	561010
MI-FLEX-1008	-	1056-1008	-	MR 56 1008	561008
MI-FLEX-1200	-	1056-1212	-	MR 56 1212	561212

CALIFORNIA PROPOSITION 65 WARNING. This product contains chemicals known to the State of California to cause cancer and birth defects or other reproductive harm.

Design and dimensions are subject to modification. Prices do not include applicable taxes. Visit www.mifab.com for the most recent product information.

MIFAB®, Inc., 1321 West 119th Street, Chicago, Illinois 60643-5109, USA All sales subject to MIFAB's® Terms and Warranties. Please refer to inside front cover.



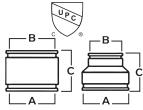


X-CC FLEXIBLE COUPLINGS - CONCRETE TO CI, PLASTIC, COPPER, STEEL OR LEAD



MIFAB's MI-FLEX-CC Series of flexible rubber couplings are used to connect concrete pipe to cast iron, plastic, copper steel or lead pipe.

Note: For couplings with two bands, tighten 1-2, alternately until minimum 60 inch lbs. of torque is attained for each band. Tested to maintain 4.3 p.s.i. maximum line pressure (10' head pressure). Tested and Certified to ASTM Standard #C1173. All models are listed with I.A.P.M.O. (U.P.C.). 5/16" driver required to tighten bolts. All models are listed to the National Plumbing Code of Canada and relevant Canadian Standard(s) and bear the cUPC mark of conformity. All models are manufactured in compliance with ASTM #C1173. Non constant temperature rating is 140 F. Stainless Steel Clamps and 5/16" hex head bolts are made from Type 300 Stainless Steel.



"We might be a small outfit but we still know quality. MIFAB's couplings are high quality – they always have been." – Malcolm Enos, Denos Plumbing & Heating, Markham, Ontario, Canada

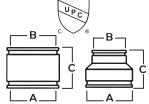
			A		B	С	CARTON	PALLET	LIST PRICE,
MODEL NUMBER	PIPE SIZE	MIN	MAX	MIN	MAX	HEIGHT	QUANTITY	QUANTITY	Each Piece
MI-FLEX-CC-400	4" Concrete x 4" CI / PL coupling	5.56" (141)	6.27" (159)	4.30" (109)	5.02" (128)	3.95" (100)	60	1,200	\$30.00
MI-FLEX-CC-430	4" Concrete x 3" CI/PL coupling	5.56" (141)	6.22 (158)	3.53 (90)	4.20" (107)	3.90" (99)	60	1,200	\$35.50
MI-FLEX-CC-600	6" Concrete x 6" CI / PL coupling	7.78" (197)	8.49" (215)	6.38" (162)	7.10" (180)	5.81" (148)	20	400	\$65.50
MI-FLEX-CC-640	6" Concrete x 4" CI / PL coupling	7.75" (197)	8.55" (217)	4.31" (109)	5.10" (130)	5.91" (150)	20	500	\$69.50
MI-FLEX-CC-1212	12" Concrete x 12" CI / PL coupling	16.28" (414)	17.41" (442)	12.38" (314)	13.43" (341)	6.30" (160)	4	-	\$152.00
		CRO	DSS	REF	ERE	NCE			

MIFAB	ANACO	FERNCO	HUSKY	MISSION	PASCO
MI-FLEX-CC-400	-	1006-44	-	MR 06 44	56644
MI-FLEX-CC-430	-	1006-43	-	MR 06 43	56643
MI-FLEX-CC-600	-	1006-66	-	MR 06 66	56666
MI-FLEX-CC-640	-	1006-64	-	MR 06 64	56664
MI-FLEX-CC-1212	-	1006-1212	-	MR 06 1212	561212

MI-FLEX-CL FLEXIBLE COUPLINGS - CLAY TO CI OR PLASTIC



MIFAB's MI-FLEX-CL Series of flexible rubber couplings are used to connect clay pipe to cast iron or plastic pipe. **Note:** For couplings with two bands, tighten 1-2, alternately until minimum 60 inch lbs. of torque is attained for each band. Tested to maintain 4.3 p.s.i. maximum line pressure (10' head pressure) Tested and Certified to ASTM Standard #C1173. All models are listed with I.A.P.M.O. (U.P.C.) 5/16" driver required to tighten bolts. All models are listed to the National Plumbing Code of Canada and relevant Canadian Standard(s) and bear the cUPC mark of conformity. All models are manufactured in compliance with ASTM #C1173 and CSA B602 Standards. Non constant temperature rating is 140 F. Stainless Steel Clamps & 5/16" hex head bolts are made from Type 300 Stainless Steel.



MODEL	PIPE SIZE		A	E	3	С	CARTON	PALLET	LIST PRICE,
NUMBER	FIFE SIZE	MIN	MAX	MIN	MAX	HEIGHT	QUANTITY	QUANTITY	Each Piece
MI-FLEX-CL-400	4" Clay x 4" Cl / PL Flexible coupling	4.75" (121)	5.38" (137)	4" (102)	4.63" (118)	4" (102)	60	1,200	\$27.75
MI-FLEX-CL-430	4" Clay x 3" CI/PL Flexible coupling	5.25" (133)	5.85" (149)	3.38" (86)	3.98" (101)	4" (102)	60	600	\$30.75
MI-FLEX-CL-500	5" Clay x 5" Cl / PL Flexible coupling	5.61" (142)	6.20" (157)	5.15" (131)	5.65" (144)	5" (127)	30	360	\$46.75
MI-FLEX-CL-640	6" Clay x 4" Cl / PL Flexible coupling	7" (178)	7.56" (192)	3.87" (98)	4.41" (112)	5 1/2" (140)	20	500	\$69.50
MI-FLEX-CL-600	6" Clay x 6" Cl / PL Flexible coupling	7.05" (179)	7.56" (192)	6.15" (156)	6.69" (170)	6" (152)	20	400	\$59.50
MI-FLEX-CL-860	8" Clay x 6" Cl / PL Flexible coupling	8.80" (224)	9.43" (240)	5.90" (150)	6.31" (160)	6" (152)	8	192	\$113.00
MI-FLEX-CL-800	8" Clay x 8" Cl / PL Flexible coupling	9.10 [°] (231)	9.90" (251)	7.87" (200)	8.75 [°] (222)	6" (152)	8	192	\$91.00
MI-FLEX-CL-1000	10" Clay x 10" CI / PL Flexible coupling	11.75" (298)	12.70" (323)	9.75" (248)	10.75" (273)	5.75" (146)	8	88	\$136.25
MI-FLEX-CL-1212	12" Clay x 12" CI / PL Flexible coupling	14.50" (368)	15.50" (394)	12.50" (318)	13.50" (343)	6.50" (165)	8	88	\$152.00
MI-FLEX-CL-1515	15" Clay x 15" CI / PL Flexible coupling	18.14" (461)	19.28" (490)	15.60" (396)	16.60" (422)	6.86" (174)	4	10	\$194.50

CROSS REFERENCE

MIFAB	ANACO	FERNCO	HUSKY	MISSION	PASCO
MI-FLEX-CL-400	-	1002-44	-	MR 02 44	56244
MI-FLEX-CL-430	-	1002-43	-	MR 02 43	56243
MI-FLEX-CL-500	-	1002-55	-	MR 02 55	-
MI-FLEX-CL-640	-	1002-64	-	MR 02 64	56264
MI-FLEX-CL-600	-	1002-66	-	MR 02 66	56266
MI-FLEX-CL-860	-	1002-86	-	MR 02 86	-
MI-FLEX-CL-800	-	1002-88	-	MR 02 88	56288
MI-FLEX-CL-1000	-	1002-1010	-	MR 02 1010	5621010
MI-FLEX-CL-1212	-	1002-1212	-	MR 02 1212	5621212
MI-FLEX-CL-1515	-	1002-1515	-	MR 02 1515	-

CALIFORNIA PROPOSITION 65 WARNING. This product contains chemicals known to the State of California to cause cancer and birth defects or other reproductive harm.

12

MIFAB[®], Inc., 1321 West 119th Street, Chicago, Illinois 60643-5109, USA All sales subject to MIFAB's[®] Terms and Warranties. Please refer to inside front cover.

Design and dimensions are subject to modification. Prices do not include applicable taxes.

Visit www.mifab.com for the most recent product information. Toll Free: 1-800-465-2736, Fax: 1-773-341-3049

sales@mifab.com • Canada Toll Free: 1-800-387-3880





FLEXIBLE COUPLINGS - PLASTIC SOCKET TO PL / CI I-FLEX-SO



MIFAB's MI-FLEX-SO Series of couplings are used to connect plastic socket to plastic and / or C.I. pipe.

Note: For couplings with two bands, tighten 1-2, alternately until minimum 60 inch lbs. of torque is attained for each band. Tested to maintain 4.3 p.s.i. maximum line pressure (10' head pressure). Conforms to ASTM Standard #C1173.

Non constant temperature rating is 140 degrees F. Stainless Steel Clamp and 5/16" hex head bolt are made from Type 300 Stainless Steel.



MODEL	PIPE SIZE		4	E	3	С	CARTON	PALLET	LIST PRICE,
NUMBER	PIPE SIZE	MIN	MAX	MIN	MAX	HEIGHT	QUANTITY	QUANTITY	Each Piece
MI-FLEX-SO-150	1 1/2" PLASTIC SOCKET x 1 1/2" PLASTIC /CI	2.25" (57)	1.97" (50)	3.90" (99)	2.56" (65)	3.90" (99)	100	4,500	\$11.75
MI-FLEX-SO-2	2 " PLASTIC SOCKET x 2" PLASTIC /CI	2.70" (69)	2.40" (61)	3.90" (99)	2.99" (76)	3.90" (99)	100	4,500	\$13.50
MI-FLEX-SO-3	3" PLASTIC SOCKET x 3" PLASTIC /CI	3.99" (101)	3.49" (89)	3.99" (101)	4.26" (108)	3.99" (101)	80	4,500	\$14.00
MI-FLEX-SO-4	4 1/2" PLASTIC SOCKET x 4" PLASTIC /CI	5.01" (127)	4.50" (114)	3.99" (101)	5.29" (134)	3.99" (101)	60	4,500	\$15.75

CROSS REFERENCE

MIFAB	ANACO	FERNCO	HUSKY	MISSION	PASCO
MI-FLEX-SO-150	-	1059-150	-	-	59150
MI-FLEX-SO-2	-	1059-22	-	-	5922
MI-FLEX-SO-3	-	1059-33	-	-	5933
MI-FLEX-SO-4	-	1059-44	-	-	5944

I-FLEX-CON FLEXIBLE COUPLINGS - PLASTIC SOCKET TO PL / CI



MIFAB's MI-FLEX-CON Series of couplings are used to connect asbestos cement or Ductile Iron pipe to Cast Iron or Schedule 40 Plastic pipe.

Note: For couplings with two bands, tighten 1-2, alternately until minimum 60 inch lbs. of torque is attained for each band. Tested to maintain 4.3 p.s.i. maximum line pressure (10' head pressure). Conforms to ASTM Standard #C1173.



Non constant temperature rating is 140 degrees F. Stainless Steel Clamp and 5/16" hex head bolt are made from Type 300 Stainless Steel. For non-pressure, gravity flow applications only. Underground installations.

MODEL NUMBER	PIPE SIZE	A		В		С	CARTON	PALLET	LIST PRICE,
	FIFE SIZE	MIN	MAX	MIN	MAX	HEIGHT	QUANTITY	QUANTITY	Each Piece
MI-FLEX-SO-CON-4	4 4" AC/DI x 4" CI/PL	4.80" (122)	5.52" (140)	4.40" (112)	5.13" (130)	4" (102)	20	500	\$30.00

CROSS REFERENCE									
MIFAB	ANACO FERNCO HUSKY MISSION PASCO								
MI-FLEX-CON-44	-	1051-44	-	MR 51	565144				

CALIFORNIA PROPOSITION 65 WARNING. This product contains chemicals known to the State of California to cause cancer and birth defects or other reproductive harm.

Design and dimensions are subject to modification. Prices do not include applicable taxes. Visit www.mifab.com for the most recent product information.

MIFAB®, Inc., 1321 West 119th Street, Chicago, Illinois 60643-5109, USA All sales subject to MIFAB's® Terms and Warranties. Please refer to inside front cover.





MI-FLEX-CLAY FLEXIBLE COUPLINGS - CLAY TO CLAY



MIFAB's MI-FLEX-CLAY Series of flexible rubber couplings are used to connect clay pipe to clay pipe.

Note: For couplings with two bands, tighten 1-2, alternately until minimum 60 inch lbs. of torque is attained for each band. Tested to maintain 4.3 p.s.i. maximum line pressure (10' head pressure). All models conform to the National Plumbing Code of Canada and are manufactured in compliance with ASTM #C1173 and CSA B602 Standards. Non constant temperature rating is 140 F. Stainless Steel.



MODEL NUMBER	PIPE SIZE	A	В	C HEIGHT	CARTON QUANTITY	PALLET QUANTITY	LIST PRICE, Each Piece
MI-FLEX-CLAY-600	6" Clay x 6" Clay	7.50" (191)	7.50" (191)	6" (152)	40	500	\$61.00
MI-FLEX-CLAY-1212	12" Clay x 12" Clay	14.51" (369)	14.51" (369)	6.38" (162)	10	200	\$151.75
MI-FLEX-CLAY-1515	15" Clay x 15" Clay	19.65" (499)	18.15" (461)	10" (254)	4	10	\$194.50

CROSS REFERENCE

MIFAB	ANACO	FERNCO	HUSKY	MISSION	PASCO
MI-FLEX-CLAY-600	-	1001-66	-	MR 01 66	56166
MI-FLEX-CLAY-1212	-	1001-1212	-	MR 01 1212	-
MI-FLEX-CLAY-1515	-	1001-1515	-	MR 01 1515	-

MI-FLEX-SOS FLEXIBLE COUPLINGS - PLASTIC SOCKET TO PLASTIC SOCKET



MIFAB's MI-FLEX-SOS Series of flexible rubber couplings are used to connect plastic socket to plastic socket pipe.

Note: For couplings with two bands, tighten 1-2, alternately until minimum 60 inch lbs. of torque is attained for each band. Tested to maintain 4.3 p.s.i. maximum line pressure (10' head pressure). Conforms to ASTM D5926. Use a 5/16" driver required to tighten bolts. Non constant temperature rating is 140 F. Stainless Steel Clamps and 5/16" hex head bolts are made from Type 300 Stainless Steel.



MODEL NUMBER	PIPE SIZE	A	в	C HEIGHT	CARTON QUANTITY	PALLET QUANTITY	LIST PRICE, Each Piece		
MI-FLEX-3-SOS	3" Clay x 3" Clay	3.94" (100)	4.32" (110)	3.94" (100)	10	200	\$25.00		

CROSS REFERENCE								
MIFAB ANACO FERNCO HUSKY MISSION PASCO								
MI-FLEX-3-SOS	-	1060-33	-	-	6033			

MI-FLEX-AH FLEXIBLE COUPLINGS - ADS / HANCOR TO PVC





14

Note: For couplings with two bands, tighten 1-2, alternately until minimum 60 inch lbs. of torque is attained for each band. Tested to maintain 4.3 p.s.i. maximum line pressure (10' head pressure). Conforms to ASTM D5926. Use a 5/16" driver required to tighten bolts. Non constant temperature rating is 140 F. Stainless Steel Clamps and 5/16" hex head bolts are made from Type 300 Stainless Steel.



MODEL NUMBER	PIPE SIZE	A	в	C HEIGHT	CARTON QUANTITY	PALLET QUANTITY	LIST PRICE, Each Piece
MI-FLEX-4-AH	4" ADS or Hancor corrugated polyethylene drain pipe x 4" PVC	4.76" (121)	4.29″ (109)	3.94" (100)	10	200	\$32.75

CROSS REFERENCE									
MIFAB	MIFAB ANACO FERNCO HUSKY MISSION PASCO								
MI-FLEX-4-AH	-	1070-44	-	-	-				

CALIFORNIA PROPOSITION 65 WARNING. This product contains chemicals known to the State of California to cause cancer and birth defects or other reproductive harm.

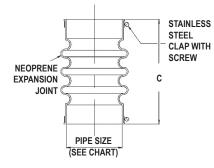
Design and dimensions are subject to modification. Prices do not include applicable taxes. Visit www.mifab.com for the most recent product information.

MIFAB[®], Inc., 1321 West 119th Street, Chicago, Illinois 60643-5109, USA

All sales subject to MIFAB's[®] Terms and Warranties. Please refer to inside front cover. sales



EXPANSION JOINTS \mathbf{P}



MIFAB's MI-FLEX-EXP Series of expansion joints are used to connect cast iron or plastic to cast iron or plastic pipe - 2", 3" and 4" sizes only. 6" and 8" models work with cast iron pipe only.

Note: For couplings with two bands, tighten 1-2, alternately until minimum 60 inch lbs. of torque is attained for each band. Tested to maintain 4.3 p.s.i. maximum line pressure (10' head pressure) 5/16" driver required to tighten bolts.

"I've been ordering MIFAB MI-HUB no hub couplings for the past 5 years. They make the ordering process simple and easy to do business with."



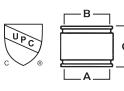
- Bruce Hanson, Tri Rep Sales, Houston, TX

MODEL NUMBER	PIPE SIZE	C HEIGHT	LIST PRICE, Each Piece
MI-FLEX-EXP-2	2" x 2"	7 1/8"	\$66.50
MI-FLEX-EXP-3	3" x 3"	8 1/8"	\$72.75
MI-FLEX-EXP-4	4" x 4"	8 5/8"	\$90.75
MI-FLEX-EXP-6	6" x 6"	8 5/8"	\$121.00
MI-FLEX-EXP-8	8" x 8"	11"	\$203.75

CROSS REFERENCE

MIFAB	ANACO	FERNCO	HUSKY	MISSION	PASCO
MI-FLEX-EXP-2	-	XJ-2	-	MR56 22EXP	-
MI-FLEX-EXP-3	-	XJ-3	-	MR56 33EXP	-
MI-FLEX-EXP-4	-	XJ-4	-	MR56 44EXP	-
MI-FLEX-EXP-6	-	-	-	-	-
MI-FLEX-EXP-8	-	-	-	-	-

SHIELDED TRANSITION COUPLINGS - PL / ST OR XHCI TO COPPER I-HUB-TRS



MIFAB's MI-HUB-TRS Series of shielded transition couplings are used to connect plastic, steel, or extra heavy cast iron pipe to copper pipe.

Note: For couplings with two bands, tighten 1-2, alternately until minimum 60 inch lbs. of torque is attained for each band. Tested to maintain 4.3 p.s.i. maximum line pressure (10' head pressure). All models are listed with I.A.P.M.O. (U.P.C.) 5/16" driver required to tighten bolts. All models are listed to the National Plumbing Code of Canada and relevant Canadian Standard(s) and bear the cUPC mark of conformity. All models are manufactured in compliance with ASTM #C1460 and CSA B602 Standards. Non constant temperature rating is 140 F. Stainless Steel Clamps and 5/16" hex head bolts are made from Type 300 Stainless Steel.



MODEL NUMBER	PIPE SIZE	A WIDTH	B WIDTH	C HEIGHT	CARTON QUANTITY	PALLET QUANTITY	LIST PRICE, Each Piece
MI-HUB-TRS-330	3" Plastic, Steel or Extra Heavy Cast Iron TO 3" Copper	3.37" (86)	3.52" (89)	2.13" (54)	100	2,400	\$18.50
MI-HUB-TRS-440	4" Plastic, Steel or Extra Heavy Cast Iron TO 4" Copper	4.36" (111)	4.44" (113)	2.13" (54)	100	2,400	\$26.50

CROSS REFERENCE								
MIFAB	ANACO	FERNCO	HUSKY	MISSION	PASCO			
MI-HUB-TRS-330	-	3007-33	-	PK-33	5833-PK			
MI-HUB-TRS-440	-	3007-44	-	PK-44	5844-PK			

CALIFORNIA PROPOSITION 65 WARNING. This product contains chemicals known to the State of California to cause cancer and birth defects or other reproductive harm.

Design and dimensions are subject to modification. Prices do not include applicable taxes. Visit www.mifab.com for the most recent product information.

MIFAB®, Inc., 1321 West 119th Street, Chicago, Illinois 60643-5109, USA

All sales subject to MIFAB's® Terms and Warranties. Please refer to inside front cover.



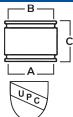


SHIELDED TRANSITION COUPLINGS - CI, PL OR ST TO CI, PL OR ST

MIFAB's MI-HUB-TR Series of shielded transition couplings are used to connect cast iron, plastic or steel pipe to cast iron, plastic or steel pipe.

Non Co

Note: For couplings with two bands, tighten 1-2, and couplings with four bands, tighten 2-3-1-4 alternately until minimum 60 inch lbs. of torque is attained for each band. Tested to maintain 4.3 p.s.i. maximum line pressure (10' head pressure). All models are listed with I.A.P.M.O. (U.P.C.) 5/16" driver required to tighten bolts. All models are listed to the National Plumbing Code of Canada and relevant Canadian Standard(s) and bear the cUPC mark of conformity. All models are manufactured in compliance with ASTM #C1460 and CSA B602 Standards. Non constant temperature rating is 140 F. Stainless Steel Clamps and 5/16" hex head bolts are made from Type 300 Stainless Steel.



MODEL NUMBER	PIPE SIZE	A WIDTH	B WIDTH	C HEIGHT	CARTON QUANTITY	PALLET QUANTITY	LIST PRICE, Each Piece
MI-HUB-TR-150	1 1/2" CI / PL / ST x 1 1/2" CI / PL / ST- Shielded Transition coupling	1.95" (50)	1.95" (50)	2.13" (54)	100	7,200	\$11.50
MI-HUB-TR-200	2" CI / PL / ST x 2" CI / PL / ST- Shielded Transition coupling	2.28" (58)	2.34" (59)	2.13" (54)	100	4,800	\$11.50
MI-HUB-TR-215	2" CI / PL / ST x 1 1/2" CI / PL / ST- Shielded Transition coupling	1.93" (49)	2.40" (61)	2.13" (54)	100	4,800	\$15.50
MI-HUB-TR-330	3" CI / PL / ST x 3" CI / PL / ST- Shielded Transition coupling		3.52" (89)	2.13" (54)	100	2,400	\$17.75
MI-HUB-TR-430	4" CI / PL / ST x 3" CI / PL / ST – Shielded Transition Coupling	4.46" (113)	3.46" (88)	2.13" (54)	100	2,400	\$25.50
MI-HUB-TR-440	4" CI x 4" CI / PL / ST- Shielded Transition coupling	4.36" (111)	4.44" (113)	2.13" (54)	100	2,400	\$19.00
MI-HUB-TR-550	5" CI x 5" CI / PL / ST- Shielded Transition coupling	5" (127)	5.18" (132)	3" (76)	30	720	\$41.00
MI-HUB-TR-660	6" CI x 6" CI / PL / ST- Shielded Transition coupling	6.52" (166)	6.15" (156)	3" (76)	30	720	\$55.00
MI-HUB-TR-880	8" CI x 8" CI / PL / ST- Shielded Transition coupling	8.50" (216)	8.31" (211)	3.81" (97)	20	320	\$74.25

CROSS REFERENCE

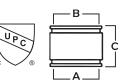
MIFAB	ANACO	FERNCO	HUSKY	MISSION	PASCO						
MI-HUB-TR-150	5010-C	3000-150	5010-C	CP150	58150CP						
MI-HUB-TR-200	5020-C	3000-22	5020-C	CP200	58200CP						
MI-HUB-TR-215	5023-C	3000-215	5023-C	CP215	58215CP						
MI-HUB-TR-330	5030-C	3000-33	5030-C	CP33	5833CP						
MI-HUB-TR-430	5041-C	3000-43	5041-C	CP43	-						
MI-HUB-TR-440	5040-C	3000-44	5040-C	CP44	5844CP						
MI-HUB-TR-550	5050-C	3000-55	5050-C	CP55	5855CP						
MI-HUB-TR-660	5060-C	3000-66	5060-C	CP66	5866CP						
MI-HUB-TR-880	5080-C	3000-88	5080-C	CP88	5888CP						

MI-HUB-TRC SHIELDED TRANSITION COUPLINGS · CI, PL OR ST TO COPPER OR PL



MIFAB's MI-HUB-TRC Series of shielded transition couplings are used to connect cast iron, plastic or steel pipe to copper or plastic pipe.

Note: For couplings with two bands, tighten 1-2, alternately until minimum 60 inch lbs. of torque is attained for each band. Tested to maintain 4.3 p.s.i. maximum line pressure (10' head pressure). All models are listed with I.A.P.M.O. (U.P.C.) 5/16" driver required to tighten bolts. All models are listed to the National Plumbing Code of Canada and relevant Canadian Standard(s) and bear the cUPC mark of conformity. All models are manufactured in compliance with ASTM #C1460 and CSA B602 Standards. Non constant temperature rating is 140 F. Stainless Steel Clamps and 5/16" hex head bolts are made from Type 300 Stainless Steel.



MODEL NUMBER	PIPE SIZE		B WIDTH	C HEIGHT	CARTON QUANTITY	PALLET QUANTITY	LIST PRICE, Each Piece
MI-HUB-TRC-1125	1 1/2" CI / PL / ST x 1 1/4" Copper or 1 1/4" PL - Shielded Transition coupling	1.91" (49)	1.35" (34)	2.13" (54)	100	7,200	\$18.50
MI-HUB-TRC-150	1 1/2" CI / PL / ST x 1 1/2" Copper or 1 1/4" PL - Shielded Transition coupling	1.95" (50)	1.64" (42)	2.13" (54)	100	7,200	\$16.00
MI-HUB-TRC-2125	2" CI / PL / ST x 1 1/4" Copper or 1" PL - Shielded Transition coupling	2.36" (60)	1.29" (33)	2.13" (54)	100	4,800	\$16.00
MI-HUB-TRC-215	2" CI/PL/ST x 1 1/2" Copper or 2" PL- Shielded Transition coupling	1.93" (49)	2.40" (61)	2.13" (54)	100	4,800	\$16.00
MI-HUB-TRC-220	2" CI / PL / ST x 2" Copper - Shielded Transition coupling	2.28" (58)	2.34" (59)	2.13" (54)	100	4,800	\$21.00
MI-HUB-TRC-320	3" CI x 2" Copper - Shielded Transition coupling	3.37" (86)	2.34" (59)	2.13" (54)	100	2,400	\$23.50
MI-HUB-TRC-330	3" CI x 3" Copper - Shielded Transition coupling	3.37" (86)	3.52" (89)	2.13" (54)	100	2,400	\$22.75
MI-HUB-TRC-430	4" CI x 3" Copper - Shielded Transition coupling	4.46" (113)	3.46" (88)	2.13" (54)	100	2,400	\$24.50
MI-HUB-TRC-440	4" CI x 4" Copper - Shielded Transition coupling	4.36" (111)	4.44" (113)	2.13" (54)	100	2,400	\$23.50

CROSS REFERENCE

MIFAB	ANACO	FERNCO	HUSKY	MISSION	PASCO
MI-HUB-TRC-1125	5010-C	3001-1125	5010-C	CK1125	581125CK
MI-HUB-TRC-150	5011-C	3001-150	5011-C	CK115	58115CK
MI-HUB-TRC-2125	5024-C	3001-2125	5024-C	CK2125	582125CK
MI-HUB-TRC-215	5022-C	3001-215	5022-C	CK215	58215CK
MI-HUB-TRC-220	5021-C	3001-22	5021-C	CK22	5822CK
MI-HUB-TRC-320	5031-C	3001-32	5031-C	CK32	5832CK
MI-HUB-TRC-330	5032-C	3001-33	5032-C	CK33	5833CK
MI-HUB-TRC-430	5043-C	3001-43	5043-C	CK43	5843CK
MI-HUB-TRC-440	5044-C	3001-44	5044-C	CK44	5844CK

CALIFORNIA PROPOSITION 65 WARNING. This product contains chemicals known to the State of California to cause cancer and birth defects or other reproductive harm.

16

MIFAB[®], Inc., 1321 West 119th Street, Chicago, Illinois 60643-5109, USA All sales subject to MIFAB's[®] Terms and Warranties. Please refer to inside front cover.

Design and dimensions are subject to modification. Prices do not include applicable taxes.

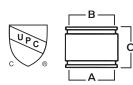
Visit www.mifab.com for the most recent product information. Toll Free: 1-800-465-2736, Fax: 1-773-341-3049

sales@mifab.com • Canada Toll Free: 1-800-387-3880





B-TRP SHIELDED TRANSITION COUPLINGS - PL, ST, XHCI TO PL, ST OR XHCI



MIFAB's MI-HUB-TRP Series of shielded transition couplings are used to connect plastic, steel or extra heavy cast iron pipe to plastic, steel or extra heavy cast iron pipe. **Note:** For couplings with two bands, tighten 1-2, and couplings with four bands, tighten 2-3-1-4 alternately until minimum 60 inch lbs. of torque is attained for each band. Tested to maintain 4.3 p.s.i. maximum line pressure (10' head pressure).

All models are listed with I.A.P.M.O. (U.P.C.) 5/16" driver required to tighten bolts. All models are listed to the National Plumbing Code of Canada and relevant Canadian Standard(s) and bear the cUPC mark of conformity. All models are manufactured in compliance with ASTM #C1460 and CSA B602 Standards. Non constant temperature rating is 140 F. Stainless Steel Clamps and 5/16" hex head bolts are made from Type 300 Stainless Steel.



MODEL NUMBER	PIPE SIZE	A WIDTH	B WIDTH	C HEIGHT	CARTON QUANTITY	PALLET QUANTITY	LIST PRICE, Each Piece
MI-HUB-TRP-330	3" PL / ST or XH CI x 3" PL / ST, or XH CI - Shielded Transition coupling	3.37" (86)	3.52" (89)	2.13" (54)	100	2,400	\$18.50
MI-HUB-TRP-430	4" PL / ST or XH CI x 3" PL / ST, or XH CI - Shielded Transition coupling	4.46" (113)	3.46" (88)	2.13" (54)	100	2,400	\$23.50
MI-HUB-TRP-440	4" PL / ST or XH CI x 4" PL / ST, or XH CI - Shielded Transition coupling	4.36" (111)	4.44" (113)	2.13" (54)	100	2,400	\$21.50
MI-HUB-TRP-660	6" PL / ST or XH CI x 6" PL / ST, or XH CI - Shielded Transition coupling	6.52" (166)	6.15" (156)	3" (76)	100	2,400	\$55.00

CROSS REFERENCE

MIFAB	ANACO	FERNCO	HUSKY	MISSION	PASCO
MI-HUB-TRP-330	5304-C	3005-33	5304-C	P-300	58300P
MI-HUB-TRP-430	5406-C	3005-43	5406-C	P-430	58430P
MI-HUB-TRP-440	5405-C	3005-44	5405-C	P-400	58400P
MI-HUB-TRP-660	5601-C	3005-66	5601-C	P-600	58600P

MI-HUB-TRT SHIELDED TRANSITION COUPLINGS - CI, PL OR ST TO TUBULAR

MIFAB's MI-HUB-TRT Series of shielded transition couplings are used to connect cast iron, plastic or steel pipe to tubular pipe.

Note: For couplings with two bands, tighten 1-2 alternately until minimum 60 inch lbs. of torque is attained for each band. Tested to maintain 4.3 p.s.i. maximum line pressure (10' head pressure).

All models are listed with I.A.P.M.O. (U.P.C.) 5/16" driver required to tighten bolts. All models are listed to the National Plumbing Code of Canada and relevant Canadian Standard(s) and bear the cUPC mark of conformity. All models are manufactured in compliance with ASTM #C1460 and CSA B602 Standards. Non constant temperature rating is 140 F. Stainless Steel Clamps and 5/16" hex head bolts are made from Type 300 Stainless Steel.



MODEL NUMBER	PIPE SIZE	A WIDTH	B WIDTH	C HEIGHT	CARTON QUANTITY	PALLET QUANTITY	LIST PRICE, Each Piece
MI-HUB-TRT-150	1 1/2" CI / PL / ST x 1 1/2" Tubular - Shielded Transition coupling	1.95" (50)	1.64" (42)	2.13" (54)	100	4,800	\$18.75
MI-HUB-TRT-155	1 1/2" Tubular x 1 1/2" Tubular - Shielded Transition coupling	1.95" (50)	1.64" (42)	2.13" (54)	100	4,800	\$21.50
MI-HUB-TRT-215	2" CI / PL / ST x 1 1/2" Tubular - Shielded Transition coupling	1.93" (49)	2.40" (61)	2.13" (54)	100	4,800	\$21.50

CROSS REFERENCE								
MIFAB ANACO FERNCO HUSKY MISSION PASCO								
MI-HUB-TRT-150	5108-C	3002-150	5108-C	T-150	58150T			
MI-HUB-TRT-155	5109-C	3002-155	5109-C	BWT-150	58150BWT			
MI-HUB-TRT-215	5210-C	3002-215	5210-C	T-215	58215T			

CALIFORNIA PROPOSITION 65 WARNING. This product contains chemicals known to the State of California to cause cancer and birth defects or other reproductive harm.

Design and dimensions are subject to modification. Prices do not include applicable taxes.

MIFAB[®], Inc., 1321 West 119th Street, Chicago, Illinois 60643-5109, USA

Visit www.mifab.com for the most recent product information.

All sales subject to MIFAB's[®] Terms and Warranties. Please refer to inside front cover.





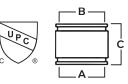
MI-HUB-TRCC SHIELDED TRANSITION COUPLINGS - COPPER TO COPPER OR PL



MIFAB's MI-HUB-TRCC Series of shielded transition couplings are used to connect copper pipe to copper or plastic pipe.

Note: For couplings with two bands, tighten 1-2 alternately until minimum 60 inch lbs. of torque is attained for each band. Tested to maintain 4.3 p.s.i. maximum line pressure (10' head pressure).

All models are listed with I.A.P.M.O. (U.P.C.) 5/16" driver required to tighten bolts. All models are listed to the National Plumbing Code of Canada and relevant Canadian Standard(s) and bear the cUPC mark of conformity. All models are manufactured in compliance with ASTM #C1460 and CSA B602 Standards. Non constant temperature rating is 140 F. Stainless Steel Clamps and 5/16" hex head bolts are made from Type 300 Stainless Steel.



"MIFAB's no hub couplings were in the specifications and the pricing was competitive."

- Anthony J. Lampuri, ABL Mechanical, Raleigh, NC

MODEL NUMBER	PIPE SIZE	A WIDTH	B WIDTH	C HEIGHT	CARTON QUANTITY	PALLET QUANTITY	LIST PRICE, Each Piece
MI-HUB-TRCC-1125	1 1/2" Copper or 1 1/4" Plastic TO 1 1/4" Copper or 1" Plastic	1.91" (49)	1.35" (34)	2.13" (54)	100	7,200	\$28.25
MI-HUB-TRCC-150	1 1/2" Copper or 1 1/4" Plastic TO 1 1/2" Copper or 1 1/4" Plastic	1.95" (50)	1.64" (42)	2.13" (54)	100	7,200	\$17.75
MI-HUB-TRCC-215	2" Copper TO 1 1/2" Copper or 1 1/4" Plastic	1.93" (49)	2.40" (61)	2.13" (54)	100	7,200	\$18.50
MI-HUB-TRCC-220	2" Copper TO 2" Copper	2.28" (58)	2.34" (59)	2.13" (54)	100	7,200	\$18.50
MI-HUB-TRCC-330	3" Copper TO 3" Copper	3.37" (86)	3.52" (89)	2.13" (54)	100	7,200	\$21.25

CROSS REFERENCE

MIFAB	ANACO	FERNCO	HUSKY	MISSION	PASCO
MI-HUB-TRCC-1125	-	-	-	K1125	-
MI-HUB-TRCC-150	-	3003-150	-	K150	58150K
MI-HUB-TRCC-215	-	3003-215	-	K215	58215K
MI-HUB-TRCC-220	TRCC-220 -		-	K200	58200K
MI-HUB-TRCC-300	-	3003-33	-	K300	58300K

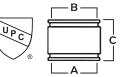
MI-HUB-TRTW SHIELDED TRANSITION COUPLINGS - THINWALL PL TO SCH. 40 PL OR ST



MIFAB's MI-HUB-TRTW Series of shielded transition couplings are used to connect thinwall plastic to Schedule 40 plastic plastic or steel pipe.

Note: For couplings with two bands, tighten 1-2 alternately until minimum 60 inch lbs. of torque is attained for each band. Tested to maintain 4.3 p.s.i. maximum line pressure (10' head pressure)

All models are listed with I.A.P.M.O. (U.P.C.) 5/16" driver required to tighten bolts. All models are listed to the National Plumbing Code of Canada and relevant Canadian Standard(s) and bear the cUPC mark of conformity. All models are manufactured in compliance with ASTM #C1460 and CSA B602 Standards. Non constant temperature rating is 140 F. Stainless Steel Clamps and 5/16" hex head bolts are made from Type 300 Stainless Steel.



MODEL NUMBER	PIPE SIZE	A WIDTH	B WIDTH	C HEIGHT	CARTON QUANTITY	PALLET QUANTITY	LIST PRICE, Each Piece
MI-HUB-TRTW-440	4" Thinwall Plastic TO 4" Schedule 40 Plastic or Steel	4.36" (111)	4.44" (113)	2.13" (54)	100	2,400	\$19.75

CROSS REFERENCE									
MIFAB ANACO FERNCO HUSKY MISSION PASCO									
MI-HUB-TRTW-440	-	3009-33	-	TWP-44	5844TWP				

CALIFORNIA PROPOSITION 65 WARNING. This product contains chemicals known to the State of California to cause cancer and birth defects or other reproductive harm.

Design and dimensions are subject to modification. Prices do not include applicable taxes. Visit www.mifab.com for the most recent product information.

MIFAB[®], Inc., 1321 West 119th Street, Chicago, Illinois 60643-5109, USA All sales subject to MIFAB's[®] Terms and Warranties. Please refer to inside front cover.

1	8
	$\mathbf{\cdot}$





MI-FLEX-DISH DISHWASHER CONNECTOR



MIFAB's MI-FLEX-DISH connects a dishwasher hose to a sink drain or garbage disposer. They are made out of flexible PVC.

Note: For couplings with two bands, tighten 1-2 alternately until minimum 60 inch lbs. of torque is attained for each band. Tested to maintain 4.3 p.s.i. maximum line pressure (10' head pressure) 5/16" driver required to tighten bolts.

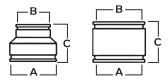


(Typical Installation underneath a sink)

MODEL NUMBER	PIPE SIZE	A WIDTH	B WIDTH	C HEIGHT	CARTON QUANTITY	LIST PRICE, Each Piece		
MI-FLEX-DISH-1	MI-FLEX-DISH-1 .75" or 1" x 1"		.92" (23)	2.70" (69)	100	\$6.25		
CROSS REFERENCE								

MIFAB	ANACO	FERNCO	HUSKY	MISSION	PASCO		
MI-FLEX-DISH-1	-	DWC-100	-	MRDWC 150	496		

MI-FLEX-DTC FLEXIBLE COUPLINGS - TUBULAR TO DRAIN PIPE



MIFAB's MI-FLEX-DTC Series of flexible rubber couplings are used to connect tubular traps to common household drain pipe for new installation, repairs and alterations. **Note:** For couplings with two bands, tighten 1-2 alternately until minimum 60 inch lbs. of torque is attained for each band. Tested to maintain 4.3 p.s.i. maximum line pressure (10' head pressure)

All models are listed with I.A.P.M.O. (U.P.C.) 5/16" driver required to tighten bolts. All models are listed to the National Plumbing Code of Canada and relevant Canadian Standard(s) and bear the cUPC mark of conformity. All models are manufactured in compliance with ASTM #C1173 and CSA B602 Standards. Non constant temperature rating is 140 F.



Stainless Steel Clamps and 5/16" hex head bolts are made from Type 300 Stainless Steel.

MODEL NUMBER	PIPE SIZE		4	E	3	с	CARTON	PALLET	LIST PRICE,
MODEL NOMBER	PIPE SIZE	MIN	MAX	MIN	МАХ	HEIGHT	QUANTITY	QUANTITY	Each Piece
MI-FLEX-DTC-110	1 1/2" tubular traps to 3/4" or 1" K (copper) / drain piping	1.90" (48)	2.22" (56)	1.35" (34)	1.95" (50)	2.34" (59)	100	6,300	\$12.75
MI-FLEX-DTC-150	1 1/4" or 1 1/2" tubular traps to 1 1/4" or 1 1/2" drain piping	1.46" (37)	1.69" (43)	1.95" (50)	2.16" (55)	2.25" (57)	100	6,300	\$11.75
MI-FLEX-DTC-210	2" tubular to 3/4" or 1" K (copper) / drain piping	2.32" (59)	2.54" (64)	1.27" (32)	1.50" (38)	2.25" (57)	100	6,300	\$16.50
MI-FLEX-DTC-215	1 1/4" or 1 1/2" tubular traps to 2" drain piping (except copper. For 2" copper, use MI-FLEX-DTC-150).	1.46" (37)	1.70" (43)	2.38" (61)	2.62" (67)	2.31" (59)	100	6,300	\$15.75

CROSS REFERENCE

MIFAB	ANACO	FERNCO	HUSKY	MISSION	DACOO
IVIIFAD	ANACU	FERNCO	HUSKT	MISSION	PASCO
MI-FLEX-DTC-110	-	DTC-110	-	MRDTC 110	-
MI-FLEX-DTC-150	-	DTC-150	-	MRDTC 150	5,915
MI-FLEX-DTC-210		DTC-210	-	MRDTC 210	-
MI-FLEX-DTC-215	-	DTC-215	-	MRDTC 215	5,925

CALIFORNIA PROPOSITION 65 WARNING. This product contains chemicals known to the State of California to cause cancer and birth defects or other reproductive harm.

Design and dimensions are subject to modification. Prices do not include applicable taxes.

MIFAB[®], Inc., 1321 West 119th Street, Chicago, Illinois 60643-5109, USA

All sales subject to MIFAB's[®] Terms and Warranties. Please refer to inside front cover.

Visit www.mifab.com for the most recent product information.



C1440-NH

EXPANDABLE MECHANICAL STOPPERS



MIFAB's C1440-NH Series of expandable mechanical stoppers are used to test gravity flow, non pressure DWV and sewer systems. The plastic plug will expand into the pipe opening as it is tightened. The C1440-NH Series meets and exceeds the ASTM Standard C425 requirements.

"We love the ease of use of MIFAB's no hub couplings. They save us money on labor costs during all of our projects."

- Paul Weisenberg, Weisenberg Plumbing, New York, NY

MODEL NUMBER	PIPE SIZE	LIST PRICE, Each Piece
C1441.5-NH	1 1/2" Cast Iron, Schedule 40 Plastic or Steel	\$5.25
C1442-NH	2" Cast Iron, Schedule 80 Plastic or 1 1/2" Schedule 40 Plastic Hub	\$5.75
C1443-NH	3" Cast Iron, Schedule 40 Plastic, Steel, SDR 35 Plastic, Copper (DWV), Clay	\$7.00
C1444-NH	4" Cast Iron, Schedule 40 Plastic, Steel, SDR 35 Plastic, Copper (DWV), Clay	\$11.00

CROSS REFERENCE

MIFAB	ANACO	FERNCO	HUSKY	MISSION	PASCO
C1441.5-NH	-	-	-	ST-152	4803
C1442-NH	-	-	-	ST-201	4804
C1443-NH	-	-	-	ST-301	4806
C1444-NH	-	-	-	ST-402	4808

MI-EC **END CAPS**

MIFAB's flexible rubber end caps are used to cap pipe ends, cleanouts and open pipes. They are suitable for above ground or underground use on cast iron, steel, PVC or ABS pipes.

UPC

Tested and Certified to I.A.P.M.O. Standard PS 90-06. All models are listed with I.A.P.M.O. (U.P.C.) 5/16" driver required to tighten bolts. All models are listed to the National Plumbing Code of Canada and relevant Canadian Standard(s) and bear the cUPC mark of conformity. All models are manufactured in compliance C with IAPMO PS 90-06 and the CSA B602 Standard. Non constant temperature rating is 140 F.

Stainless Steel Clamp and 5/16" hex head bolt are made from Type 300 Stainless Steel. Tighten the band until minimum 60 inch lbs. torque is attained.

В

							A
MODEL NUMBER	PIPE SIZE	A WIDTH	B WIDTH	C HEIGHT	CARTON QUANTITY	PALLET QUANTITY	LIST PRICE, Each Piece
MI-EC-125	"1 1/4" PL - 1 1/4" ST - 1 1/2" Copper - 1 1/2" SS"	1.65" (42)	2.10" (53)	1.58" (40)	160	11,520	\$6.75
MI-EC-150	1 1/2"	1.61" (41)	1.95" (50)	1.15" (29)	160	11,520	\$7.75
MI-EC-200	2"	1.94" (49)	2.48" (63)	1.25" (32)	150	10,350	\$8.50
MI-EC-250	2" Duriron	2.72" (69)	3.21" (82)	1.65" (42)	150	10,350	\$14.75
MI-EC-300	3"	3.09" (79)	3.63" (92)	1.39" (35)	100	4,800	\$11.00
MI-EC-400	4"	3.96" (101)	4.60" (117)	1.65" (42)	80	3,200	\$13.75
MI-EC-500	5"	5.03" (128)	5.85" (149)	2.09" (53)	40	-	\$18.00
MI-EC-600	6"	5.73" (146)	6.62" (168)	2.20" (56)	40	-	\$18.75
MI-EC-800	8"	7.70" (196)	8.85" (225)	2.95" (75)	40	-	\$38.00
MI-EC-1000	10"	10.50" (267)	11.80" (300)	2.80" (71)	10	-	\$52.00

CROSS REFERENCE

MIFAB	ANACO	FERNCO	HUSKY	MISSION	PASCO
MI-EC-125	-	QC-1.68	-	- (-
MI-EC-150	9329	QC-101	9329	0701 011	4417
MI-EC-200	9330	QC-102	9330	0702 019	4418
MI-EC-250	-	QC-275	-	-	-
MI-EC-300	9331	QC-103	9331	0703 017	4419
MI-EC-400	9332	QC-104	9332	0704 015	4422
MI-EC-500	-	QC-105	-	0705 020	4840
MI-EC-600	-	QC-106	-	0706 028	4841
MI-EC-800	-	QC-108	-	0708 016	4842
MI-EC-1000	-	QC-110	-	0710 017	-

CALIFORNIA PROPOSITION 65 WARNING. This product contains chemicals known to the State of California to cause cancer and birth defects or other reproductive harm.

20

Design and dimensions are subject to modification. Prices do not include applicable taxes. Visit www.mifab.com for the most recent product information.

MIFAB®, Inc., 1321 West 119th Street, Chicago, Illinois 60643-5109, USA All sales subject to MIFAB's® Terms and Warranties. Please refer to inside front cover.



С

IAPMO

В



NH-2022-06

С

А

С

ELBOWS

MIFAB's MI-ELB Series of flexible rubber Elbows are used to connect all common household drain, waste and vent pipes quickly. They are extra long to replace fittings cut out at the joint during alteration or repair. All models are listed with I.A.P.M.O.

Non constant temperature rating is 140 F.

Stainless Steel Clamps and 5/16" hex head bolts are made from Type 300 Stainless Steel. Tighten the bands alternately until minimum 60 inch pounds torque is attained.

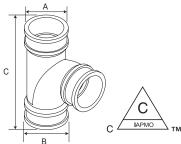


MODEL NUMBER	PIPE SIZE	A WIDTH	B WIDTH	C HEIGHT	CARTON QUANTITY	PALLET QUANTITY	LIST PRICE, Each Piece
MI-ELB-150	1 1/2" Elbow	1.90" (48)	1.90" (48)	4.46" (113)	50	2,700	\$21.75
MI-ELB-200	2" Elbow	2.31" (59)	2.31" (59)	5.17" (131)	20	1,680	\$23.50
MI-ELB-300	3" Elbow	3.44" (87)	3.44" (87)	7.87" (200)	20	560	\$34.75
MI-ELB-400	4" Elbow	4.44" (113)	4.44" (113)	9.63" (245)	6	294	\$51.00

CROSS REFERENCE

MIFAB	ANACO	FERNCO	HUSKY	MISSION	PASCO
MI-ELB-150	-	QL-150	-	M9OL 150	5815
MI-ELB-200	-	QL-200	-	M9OL 200	5822
MI-ELB-300	-	QL-300	-	M9OL 300	5833
MI-ELB-400	-	QL-400	-	M9OL 400	5844

MI-T



TEES

MIFAB's MI-TEE Series of flexible rubber Tees are used to connect all common household drain, waste and vent pipes quickly. They are extra long to replace fittings cut out at the joint during alteration or repair. All models are listed with I.A.P.M.O.

Non constant temperature rating is 140 F.

Stainless Steel Clamps and 5/16" hex head bolts are made from Type 300 Stainless Steel. Tighten the bands alternately until minimum 60 inch pounds torque is attained.



MODEL NUMBER	PIPE SIZE	A WIDTH	B WIDTH	C HEIGHT	CARTON QUANTITY	PALLET QUANTITY	LIST PRICE, Each Piece
MI-TEE-150	1 1/2" Tee	1.90" (48)	1.90" (48)	4.46" (113)	50	2,700	\$27.25
MI-TEE-200	2" Tee	2.31" (59)	2.31" (59)	5.17" (131)	20	1,680	\$29.50
MI-TEE-300	3" Tee	3.44" (87)	3.44" (87)	7.87" (200)	20	560	\$45.00
MI-TEE-400	4" Tee	4.44" (113)	4.44" (113)	9.63" (245)	6	294	\$62.75

CROSS REFERENCE

MIFAB	ANACO	FERNCO	HUSKY	MISSION	PASCO
MI-TEE-150	-	QT-150	-	MTY 150	5715
MI-TEE-200	-	QT-200	-	MTY 200	5722
MI-TEE-300	-	QT-300	-	MTY 300	5733
MI-TEE-400	-	QT-400	-	MTY 400	5744

CALIFORNIA PROPOSITION 65 WARNING. This product contains chemicals known to the State of California to cause cancer and birth defects or other reproductive harm.

Design and dimensions are subject to modification. Prices do not include applicable taxes. Visit www.mifab.com for the most recent product information.

MIFAB®, Inc., 1321 West 119th Street, Chicago, Illinois 60643-5109, USA All sales subject to MIFAB's® Terms and Warranties. Please refer to inside front cover.



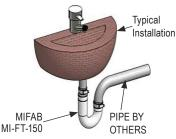


MI-F

"J" BEND FLEXIBLE CONNECTOR



MIFAB's MI-FT Series of flexible rubber "J" bend connectors are used to connect 1 1/4" or 1 1/2" Cast iron (CI), Plastic (PL), Steel (ST) or Copper (K) drain pipe to 1 1/4" or 1 1/2" Cast iron (CI), Plastic (PL), Steel (ST) or Copper (K) drain pipe or tubular trap. The flexible PVC material adjusts to pipe misalignment for an easy installation. Ideal to replace 1 1/4" or 1 1/2" plastic or metal p-traps. Applicable for above ground gravity (non pressure) flow applications only. Stainless Steel Clamp and 5/16" hex head bolt are made from Type 300 Stainless Steel. Tighten the bands alternately until minimum 60 inch pounds torque is attained.



MODEL NUMBER	PIPE SIZE	CARTON QUANTITY PALLET QUANTITY		LIST PRICE, Each Piece
MI-FT-150	1 1/4" OR 1 1/2" CI/PL/ST/K TO 1 1/2" CI/PL/ST/K/T	20	400	\$19.00

CROSS REFERENCE							
MIFAB	ANACO	FERNCO	HUSKY	MISSION	PASCO		
MI-FT-150	-	FT-150	-	MJB 150	5900		

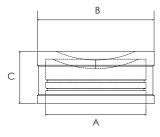
MI-EC-HB END CAP WITH HOSE BIBB



MIFAB's flexible rubber end caps with hose bibb are used to cap pipe ends, cleanouts and open pipes. They are suitable for above ground or underground use on cast iron, steel, PVC or ABS pipes.

5/16" driver required to tighten bolts to 60 lbs. torque. All models are manufactured in compliance with IAPMO PS 90-06 and the CSA B602 Standard. Non constant temperature rating is 140 F.

Stainless Steel Clamp and 5/16" hex head bolt are made from Type 300 Stainless Steel. Tighten the bands alternately until minimum 60 inch pounds torque is attained.



"MIFAB manufactures a quality coupling, easy to install, and definitely a time saver."

- Forest Powell, General Foreman, Collins Plumbing, San Diego, CA

MODEL NUMBER	PIPE SIZE	A WIDTH	B WIDTH	C HEIGHT	CARTON QUANTITY	LIST PRICE, Each Piece
MI-EC-150-HB	1 1/2"	1.61" (41)	1.95" (50)	1.15" (29)	50	\$29.00
MI-EC-200-HB	2"	1.94" (49)	2.48" (63)	1.25" (32)	50	\$29.50
MI-EC-300-HB	3"	3.09" (79)	3.63" (92)	1.39" (35)	40	\$32.50
MI-EC-400-HB	4"	3.96" (101)	4.60" (117)	1.65" (42)	20	\$34.50
MI-EC-500-HB	5"	5.03" (128)	5.85" (149)	2.09" (53)	10	\$42.25
MI-EC-600-HB	6"	5.73" (146)	6.62" (168)	2.20" (56)	10	\$45.00

CROSS REFERENCE

MIFAB	ANACO	FERNCO	HUSKY	MISSION	PASCO
MI-EC-150-HB	-	HBC-1	-	701516	4857HB
MI-EC-200-HB	-	HBC-2	-	702514	4858HB
MI-EC-300-HB	-	HBC-3	-	703512	4859HB
MI-EC-400-HB	-	HBC-4	-	704510	4860HB
MI-EC-500-HB	-	-	-	705517	-
MI-EC-600-HB	-	-	-	706515	-

CALIFORNIA PROPOSITION 65 WARNING. This product contains chemicals known to the State of California to cause cancer and birth defects or other reproductive harm.

22

MIFAB[®], Inc., 1321 West 119th Street, Chicago, Illinois 60643-5109, USA All sales subject to MIFAB's[®] Terms and Warranties. Please refer to inside front cover.

Design and dimensions are subject to modification. Prices do not include applicable taxes.

Toll Free: 1-800-465-2736, Fax: 1-773-341-3049

Visit www.mifab.com for the most recent product information.

er. sales@mifab.com • Canada Toll Free: 1-800-387-3880



COMPRESSION JOINT SEALER

MIFAB's MI-JS rolling style compression joint sealer o-ring is used to conect 4" Clay, Plastic or Steel pipe to 6" Clay, Plastic or Steel pipe in DWV systems. The MI-JS fits 4.20" through to 4.60" O.D. house pipe and fits 5.75" to 6" I.D. sewer pipe. Applicable for above ground gravity (non pressure) flow applications only.

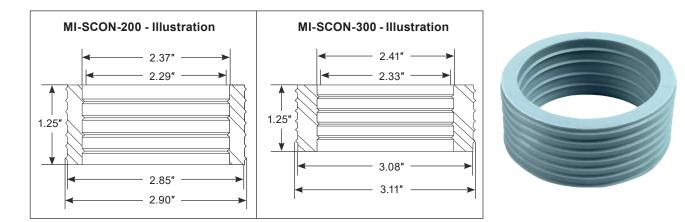


MODEL NUMBER	PIPE SIZE	CARTON QUANTITY	PALLET QUANTITY	LIST PRICE, Each Piece
MI-JS	4" CL/PL/ST TO 6" CL/PL/ST	30	600	\$16.50

CROSS REFERENCE					
MIFAB	ANACO	FERNCO	HUSKY	MISSION	PASCO
MI-JS	-	BR 64	-	MR 64 (N)	-

MI-SCON **SHOWER AND DRAIN CONNECTOR**

MIFAB's MI-SCON Series of shower drain connectors are used to connect Cast Iron (CI), Schedule 40 Plastic (PL), or Steel (ST) pipe to shower drain bodies. For non-pressure, gravity flow applications only. Above ground installations.



MODEL NUMBER	PIPE SIZE	CARTON QUANTITY	PALLET QUANTITY	LIST PRICE, Each Piece
MI-SCON-200	2" CI/PL/ST TO 2" CI/PL/ST	20	500	\$7.00
MI-SCON-300	3" CI/PL/ST TO 3" CI/PL/ST	20	500	\$10.25

CROSS REFERENCE					
MIFAB	ANACO	FERNCO	HUSKY	MISSION	PASCO
MI-SCON-200	-	SD-200	-	MSD 200	-
		I	1	1	

CALIFORNIA PROPOSITION 65 WARNING. This product contains chemicals known to the State of California to cause cancer and birth defects or other reproductive harm.

Design and dimensions are subject to modification. Prices do not include applicable taxes. Visit www.mifab.com for the most recent product information.

MIFAB®, Inc., 1321 West 119th Street, Chicago, Illinois 60643-5109, USA All sales subject to MIFAB's® Terms and Warranties. Please refer to inside front cover.





WATER CLOSET REPAIR FLANGE

ion Coupli

MIFAB's MI-SPF-100 fabricated 10 gauge steel, powder epoxy coated water closet repair flange is ideal for the repair of broken toilet flanges. It permits the repair of broken toilet flanges without having to replace the entire toilet flange. Simply install the MI-SPF-100 under the broken area of the closet flange and tighten the nut. Applicable for all cast iron, plastic, copper and brass toilet flanges.



Application image

MI-SPF-100

Install the MI-SPF-100 here, underneath the nut.

MI-SPF-100



MRTRF

MODEL NUMBER	CARTO	ON QUANTITY	PALLET QUANTIT	Y LIST	PRICE, Each Piece
MI-SPF-100		24	500		\$11.00
CROSS REFERENCE					
MIFAB	ANACO	FERNCO	HUSKY	MISSION	PASCO

PSF-100

MI-SEW SEWER TAP SADDLES

MIFAB's MI-SEW Series of sewer tap saddles are made from flexible PVC and are used to connect Schedule 40 plastic lateral pipe to the sewer main.

Stainless Steel Clamps and 5/16" hex bolts are made from Type 300 Stainless Steel.

Non-pressure, gravity flow applications only. For underground installations. Tighten the bands alternately until minimum 60 inch pounds torque is attained.



MODEL NUMBER	PIPE SIZE	CARTON QUANTITY	PALLET QUANTITY	LIST PRICE, Each Piece
MI-SEW-T4	4" PL lateral to 6 27/100" - 15 3/4" main	4	200	\$45.75
MI-SEW-T6	6" PL lateral to 8 4/25" - 21 1/4" main	4	200	\$57.00
MI-SEW-W4	4" PL lateral to 6 27/100" - 15 3/4" main	4	200	\$45.75
MI-SEW-W6	6" PL lateral to 8 4/25" - 21 1/4" main	4	200	\$57.00

CROSS REFERENCE						
MIFAB	ANACO	FERNCO	HUSKY	MISSION	PASCO	
MI-SEW-T4	-	TST-4	-	TF-400	57144	
MI-SEW-T6	-	TST-6	-	TF-600	57166	
MI-SEW-W4	-	TSW-4	-	4" WYE (1404649)	57244	
MI-SEW-W6	-	TSW-4	-	6" WYE (1406644)	57266	

CALIFORNIA PROPOSITION 65 WARNING. This product contains chemicals known to the State of California to cause cancer and birth defects or other reproductive harm.

24

Design and dimensions are subject to modification. Prices do not include applicable taxes. Visit www.mifab.com for the most recent product information.

MIFAB[®], Inc., 1321 West 119th Street, Chicago, Illinois 60643-5109, USA All sales subject to MIFAB's[®] Terms and Warranties. Please refer to inside front cover.



POG GASKETS TO CONNECT P-TRAPS TO PVC AND COPPER WASTE LINES POG-TP

POG GASKETS TO P-TRAPS TO PVC AND COPPER WASTE LINES

mpion Coupli



1 1/2" Copper Waste Line to 1 1/2" PVC P-Trap

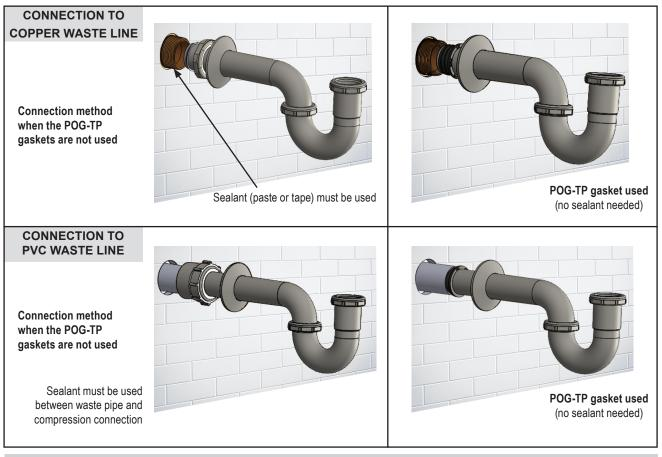


2" Copper Waste Line to 1 1/2" PVC P-Trap



POG-TP-3 1 1/2" Copper Waste Line to 1 1/4" PVC P-Trap

MODEL NUMBER	DESCRIPTION	CARTON QUANTITY	LIST PRICE, Each Piece
POG-TP-1	1 1/2" Copper Waste Line to 1 1/2" PVC P-Trap	100	\$6.50
POG-TP-2	2" Copper Waste Line to 1 1/2" PVC P-Trap	100	\$7.75
POG-TP-3	1 1/2" Copper Waste Line to 1 1/4" PVC P-Trap	100	\$8.75



CALIFORNIA PROPOSITION 65 WARNING. This product contains chemicals known to the State of California to cause cancer and birth defects or other reproductive harm.

Design and dimensions are subject to modification. Prices do not include applicable taxes. Visit www.mifab.com for the most recent product information. MIFAB®, Inc., 1321 West 119th Street, Chicago, Illinois 60643-5109, USA All sales subject to MIFAB's® Terms and Warranties. Please refer to inside front cover.







Specification: MIFAB[®] Series MI-HUB / MI-QHUB (specify size) shielded no hub couplings are manufactured with gaskets made with neoprene that meets the requirements of ASTM C-564 housed inside a Type 301 stainless steel corrugated shield. Two (1 1/2" through 4" size), four (6" through 10" size) or six (12" sizes) Type 301 stainless steel clamps tightened with 5/16" Type 305 stainless steel hex head screws surround the shield to provide the sealing force. MI-HUB / MI-QHUB Series Couplings are tested and certified to the ASTM # C1277, # C1460, CISPI 310, CSA B602 (File # 247608) and B70 Standards. They are listed with IAPMO and NSF certified CISPI 310. Also tested and certified by Intertek Testing Services to CAN/ULC S102.2 "Smoke Test."

Function: Used to provide a positive and significant seal between no hub cast iron pipe and fittings.

Material Specifications:

Bands - Type 301 AISI stainless steel (Minimum tensile 165,000 psi).

Eyelets - Type 301 AISI stainless steel.

Gasket - Neoprene - meeting the requirements of ASTM C-564. Oil Immersion test: 80% Max. Volume.

Screw Housing - Type 304 AISI stainless steel.

Screws - Type 305 AISI stainless steel, 5/16" Hex head / Shoulder.

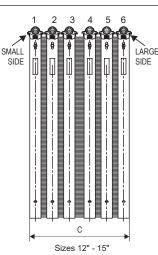
Shield - Type 301 AISI stainless.

Performance Specifications:

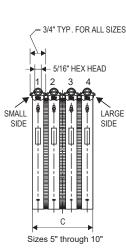
• Requires a 5/16" hex head driver to tighten bolts to 60 inch lbs. minimum torque.

* The MIFAB MI-HUB / MI-QHUB no hub couplings are also tested and certified to the ASTM C1460 Standard to connect cast iron pipe to PVC / ABS pipe in the 1 1/2", 2", 3", 4", 5", 6" and 8" sizes.

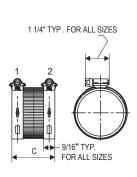




For couplings with six bands, tighten 3-2-1-4-5-6 alternately until minimum 60 inch lbs. of torque is attained for each band.



For couplings with four bands, tighten 2-3-1-4 alternately until minimum 60 inch lbs. of torque is attained for each band.



For couplings with two bands, tighten 1-2 alternately until minimum 60 inch lbs. of torque is attained for each band.

MODEL NUMBER	PIPE SIZE (NOMINAL DIA.)	(C) HEIGHT	INSTALLATION TORQUE (IN LBS)	ASTM C1277 HYDROSTATIC PRESSURE REQUIREMENT	NUMBER OF CLAMPS PER COUPLING	BAND WIDTH (CLAMP)
MI-HUB-150 / MI-QHUB-150	1 1⁄2″	2 1⁄8″	60	20 psi	2	9/16″
MI-HUB-2150	2" x 1 ½"	2 1⁄8"	60	20 psi	2	9/16″
MI-HUB-2 / MI-QHUB-2	2″	2 1⁄8″	60	20 psi	2	9/16″
MI-HUB-3 / MI-QHUB-3	3″	2 1⁄8″	60	20 psi	2	9/16″
MI-HUB-32	3" x 2"	2 1⁄8″	60	20 psi	2	9/16″
MI-HUB-4 / MI-QHUB-4	4"	2 1⁄8″	60	20 psi	2	9/16″
MI-HUB-42	4" x 2"	2 1⁄8″	60	20 psi	2	9/16″
MI-HUB-43	4" x 3"	2 1⁄8″	60	20 psi	2	9/16″
MI-HUB-5 / MI-QHUB-5	5″	3″	60	20 psi	4	9/16″
MI-HUB-6 / MI-QHUB-6	6″	3″	60	10 psi	4	9/16″
MI-HUB-8 / MI-QHUB-8	8″	4″	60	6 psi	4	9/16″
MI-HUB-10 / MI-QHUB-10	10″	4″	60	6 psi	4	9/16″
MI-HUB-12 / MI-QHUB-12	12″	5.43″	60	6 psi	6	9/16″
MI-HUB-15 / MI-QHUB-15	15″	5.43″	60	6 psi	6	9/16″

CALIFORNIA PROPOSITION 65 WARNING. This product contains chemicals known to the State of California to cause cancer and birth defects or other reproductive harm.

26

MIFAB[®], Inc., 1321 West 119th Street, Chicago, Illinois 60643-5109, USA

Design and dimensions are subject to modification. Prices do not include applicable taxes.

All sales subject to MIFAB's® Terms and Warranties. Please refer to inside front cover.

Visit www.mifab.com for the most recent product information. Toll Free: 1-800-465-2736, Fax: 1-773-341-3049

sales@mifab.com • Canada Toll Free: 1-800-387-3880





MIFAB MI-HUB / MI-QHUB NO HUB COUPLINGS FEATURES AND BENEFITS

1) STAINLESS STEEL SHIELD

A corrugated stainless steel shield provides a solid surface for the bands to tighten against to ensure a uniform grip around the pipe / fittings.

2) MECHANICAL INTERLOCKING CLAMP DESIGN

A one piece stainless steel screw housing mechanically interlocks the housing to the stainless steel band. This one piece housing eliminates leak paths that can develop with welded or staked clamps.

3) FLOATING EYELET DESIGN

The stainless steel clamp bands can move independently from the corrugated stainless steel shield. This independence prevents the shield from crimping during tightening which can lead to leaks.

"We brought Mifab couplings into our inventory and have been very happy with them. Great Price Point, and readily available."

- John Kozel, WinSupply, Ontario, CA

4) 5/16" HEX HEAD SCREW

The stainless steel 5/16" hex head screw is engineered to accept minimum 60 inch pounds of installation torque to ensure a secure band / shield assembly around the pipe / fittings.


5) FORMED GASKET DESIGN

The gasket is designed to form fit around the pipe and the inside of the shield so that when the clamping forces are applied, a superior sealing pressure and holding power is achieved. MIFAB's gaskets are made from neoprene which meets the requirements of ASTM C564.


6) APPROVALS

MIFAB's MI-HUB / MI-QHUB Series of no hub couplings are tested and certified to the following Standards: ASTM C-564, ASTM #C1277-2018, CISPI 310-2010, CSA B602-2010 and B70 and CAN/ULC S102.2-07 "Smoke Test." They are also listed with I.A.P.M.O.


They are NSF Certified to the CISPI 310 Standard.











CALIFORNIA PROPOSITION 65 WARNING. This product contains chemicals known to the State of California to cause cancer and birth defects or other reproductive harm.

Design and dimensions are subject to modification. Prices do not include applicable taxes. Visit www.mifab.com for the most recent product information.

MIFAB[®], Inc., 1321 West 119th Street, Chicago, Illinois 60643-5109, USA All sales subject to MIFAB's[®] Terms and Warranties. Please refer to inside front cover.



MIFAB MI-HUB / MI-QHUB NO HUB COUPLINGS INSTALLATION INSTRUCTIONS

The following installation instructions provide guidelines for joining MIFAB's MI-HUB / MI-QHUB Series of shielded no hub couplings to no hub pipe and fittings in accordance with standard industry practice.

Note that each City, State, Province or Region may have governing codes, engineering requirements and local practices of the plumbing trade that must be followed.

A correctly calibrated torque wrench set at minimum 60 inch pounds should always be used when installing MIFAB's no hub couplings. If power tools are used, they should be calibrated to torque only to 60 inch pounds.

- 1) Ensure that the pipe ends are cut square.
- Place the neoprene gasket onto the end of one piece of pipe / fitting and the stainless steel clamp assembly over the other piece of pipe / fitting to be joined.
- 3) Place the second piece of pipe end into gasket, firmly placing both ends against the rib or shoulder in the center of the gasket.
- 4) Ensure that the pipe / fittings to be joined are aligned, then slide the loose coupling over the gasket so that the gasket is completely covered.
- 5) For MIFAB's 2", 3" and 4" no hub couplings with two sealing bands, use a torque wrench to tighten the stainless steel screws alternately to minimum 60 inch pounds torque.

MIFAB's 5", 6", 8", and 10" no hub couplings have four sealing bands. Tighten the bands 2-3-1-4 alternately, until a minimum 60 inch pounds of torque is attained for each one. (see Detail A).

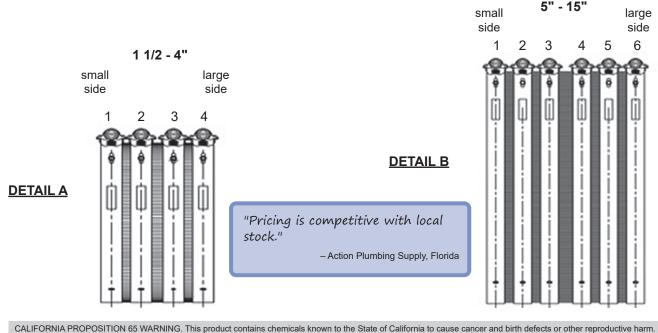
MIFAB's 12" no hub couplings have six sealing bands. Tighten the bands 3-2-1-4-5-6 alternately, until a minimum 60 inch pounds of torque is attained for each one. (see Detail B).

"Our largest multi-family contractors have had huge success with the MI-HUB NSF approved standard no hub couplings. We now have multiple wholesalers buying direct containers and the success has anchored us closer to these massive contractors.

The MI-HUB NSF couplings are being installed in volume in the City of Oakland. Oakland has the toughest municipal addendum to the California State Plumbing Code to prohibit cheap import untested couplings. We have earned their support through quality manufacturing and NSF compliance testing.

MIFAB's MI-XHUB couplings have been tested to the tough FM-1680 Standard. These couplings go in clean, fast and without any issues."

– Corey Kliman, owner, Kliman Sales, San Jose, CA



Design and dimensions are subject to modification. Prices do not include applicable taxes. Visit www.mifab.com for the most recent product information.

MIFAB[®], Inc., 1321 West 119th Street, Chicago, Illinois 60643-5109, USA All sales subject to MIFAB's[®] Terms and Warranties. Please refer to inside front cover.

28

Toll Free: 1-800-465-2736, Fax: 1-773-341-3049

sales@mifab.com • Canada Toll Free: 1-800-387-3880



IAPMO RESEARCH AND TESTING, INC.

5001 E. Philadelphia Street, Ontario, CA 91761 • Phone (909) 472-4100 • Fax (909) 472-4244 • www.iapmort.org



CERTIFICATE OF LISTING

IAPMO R&T Product Listing

This IAPMO R&T Listing is current as of June 1, 2022

File Number	: 5226			
Issued To	: MIFAB, INC. 1321 WEST 119TH STREET CHICAGO, IL, United States			
Product	 Hubless Cast Iron Pipe Couplings Products are in compliance with the following code(s): Uniform Plumbing Code (UPC®) National Plumbing Code of Canada International Plumbing Code (IPC®) 			
Products are in compliance with the following standard(s)				

ASTM C1277-2018 (excluding Annex A1) and CSA B602

- Identification: Gasket shall be marked with raised letters with pipe size, country of origin, manufacturer's name or trademark, "C564", and "CSA B602" with latest revision. The band of coupling shall be marked with the pipe size. The screw housing shall be marked with manufacturer's name or trademark, country of origin and the words "ALL STAINLESS" or "ALL SS". The coupling assembly shall also be permanently marked with the pipe material for which the coupling is designed. The gasket and bands shall also bear the cUPC® certification mark.
- Characteristics: An elastomeric coupling and 300 series stainless steel shield & bands for use in joining hubless cast iron soil pipe and fittings in drainage, waste and vent systems. To be istalled with IAPMO listed pipe and fittings and in accordance with the manufacturer's instructions and the requirements of the latest edition of the Uniform Plumbing Code. Products listed on this certificate have been tested by an IAPMO R&T recognized laboratory. This recognition has been granted based upon the laboratory's compliance to the applicable requirements of ISO/IEC 17025.

MI-HUB-1.5	MI-HUB-4	MI-QHUB-150
MI-HUB-10	MI-HUB-4X3	MI-QHUB-2
MI-HUB-12	MI-HUB-5	MI-QHUB-3
MI-HUB-15	MI-HUB-6	MI-QHUB-4
MI-HUB-2	MI-HUB-8	MI-QHUB-5
MI-HUB-3		MI-QHUB-6
MI-HUB-3X2		MI-QHUB-8
		MI-QHUB-10
		MI-QHUB-12

Chairman, Product Certification Com nittee

CEO, The IAPMO Group



29

This listing period is based upon the last date of the month indicated on the Effective Date and Void After Date shown above. Any change in material, manufacturing process, marking or design without having first obtained the approval of the Product Certification Committee, or any evidence of non-compliance with applicable codes and standards or of inferior workmanship, may be deemed sufficient cause for revocation of this listing. Production of or reference to this form for advertising purposes may be made only by specific written permission of IAPMO Research and Testing, Inc. Any alteration of this certificate could be grounds for revocation of the listing. This document shall be reproduced in its entirety.

CALIFORNIA PROPOSITION 65 WARNING. This product contains chemicals known to the State of California to cause cancer and birth defects or other reproductive harm.

Design and dimensions are subject to modification. Prices do not include applicable taxes. Visit www.mifab.com for the most recent product information.

e taxes. Visit www.milab.com for the most recent product info

MIFAB[®], Inc., 1321 West 119th Street, Chicago, Illinois 60643-5109, USA All sales subject to MIFAB's[®] Terms and Warranties. Please refer to inside front cover.







Certificate of Compliance

Certificate: 2199383

Master Contract: 247608

Project: 2199383

Date Issued: November 17, 2011

MIFAB, Inc. 1321 West 119th St Chicago, IL 60643 USA Attention: Mr. Mike Whiteside

The products listed below are eligible to bear the CSA Mark shown



Issued by:

Kelly Yaremko

PRODUCTS

CLASS – 7021 01 PIPE AND PIPE FITTINGS Mechanical Joints (Non-Transition Type) CLASS – 7021 02 PIPE AND PIPE FITTINGS Mechanical Coupling

Mechanical Joint (MJ) couplings, for use with plain-end cast iron soil pipe and pipe fittings: Same size pipe fittings; 1-1/2, 2, 3, 4, 5, 6, 8, 10 inch. Reduced size pipe fittings; $2 \times 1-1/2$, 3×2 , 4×3 , 4×2 inch.

APPLICABLE REQUIREMENTS

CSA Standard CSA-B70-02Cast Iron Soil Pipe, Fittings and Means of JoiningCSA Standard CSA-B602-05Mechanical Couplings for Drain, Waste, and Vent Pipe and Sewer Pipe

MARKINGS

Submittor's name and/or CSA file number 247608, model designation and the CSA Mark appear in a permanent manner on each unit.

O:\ML\247608-2199383.doc

30

CALIFORNIA PROPOSITION 65 WARNING. This product contains chemicals known to the State of California to cause cancer and birth defects or other reproductive harm.

Design and dimensions are subject to modification. Prices do not include applicable taxes. Visit www.mifab.com for the most recent product information.



D



Supplement to Certificate of Compliance								
ertificate:	2199383Master Contract: 247608							
The products listed, including the latest revision described below, are eligible to be marked in accordance with the referenced Certificate.								
		Product Certification History						
roject	Date	Description						
475972	Nov 17, 2011	Update report to update Applicable Requirements						
199383	Aug 6, 2009	Original Certification.						
		Listee MIFAB 247608 MI-HUB-150 MI-QHUB-150 MI-HUB-2 MI-QHUB-2 MI-HUB-3 MI-QHUB-3 MI-HUB-4 MI-QHUB-3 MI-HUB-5 MI-QHUB-5 MI-HUB-6 MI-QHUB-6 MI-HUB-8 MI-QHUB-8 MI-HUB-10 MI-HUB-2150 MI-HUB-32 MI-HUB-43 MI-HUB-42						
	money plu	ransition couplings are a great quality product for the is having a local rep's stock almost in our backyard asy to pick up the One Off odd balls." – Allan Pollock, REX Pipe & Supply, Lorain, Ohio						

CALIFORNIA PROPOSITION 65 WARNING. This product contains chemicals known to the State of California to cause cancer and birth defects or other reproductive harm.

Design and dimensions are subject to modification. Prices do not include applicable taxes. Visit www.mifab.com for the most recent product information. MIFAB®, Inc., 1321 West 119th Street, Chicago, Illinois 60643-5109, USA Toll Free: 1-800-465-2736, Fax: 1-773-341-3049 sales@mifab.com • Canada Toll Free: 1-800-387-3880

All sales subject to MIFAB's® Terms and Warranties. Please refer to inside front cover.

Location:



MI-XHUB / MI-QXHUB HEAVY DUTY NO HUB COUPLINGS

Specification: MIFAB® Series MI-XHUB / MI-QXHUB (specify size) heavy duty shielded no hub couplings are manufactured with gaskets made from neoprene that meets the requirements of ASTM C-564 housed inside a Type 304 stainless steel corrugated shield. Four (1 1/2" through 4" size), six (5" through 15" size) Type 304 stainless steel clamps tightened with 3/8" Type 305 stainless steel hex head screws surround the shield to provide the sealing force. MI-XHUB / MI-QXHUB Series Couplings are tested and certified to the ASTM # C1540, # C1460, and CSA B602 Standards and are listed with IAPMO. The MI-XHUB / MI-QXHUB are also tested and certified by Intertek Testing Services to the CAN/ ULC S102.2 "Smoke Test". The MI-XHUB / MI-QXHUB are tested by I.A.P.M.O. to comply to the FM 1680-1989 Standard (except for markings).

Function: Used to provide a positive and significant seal between no hub cast iron pipe and fittings.

Material Specifications:

Bands - Type 304 AISI stainless steel (Minimum tensile 165,000 psi).

Gasket - Neoprene - meeting the requirements of ASTM C-564. Oil Immersion test: 80% Max. Volume.

Eyelets - Type 304 AISI stainless steel.

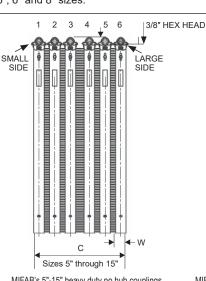
Screws - Type 305 AISI stainless steel, 3/8" Hex head / Shoulder.

Screw Housing - Type 304 AISI stainless steel.

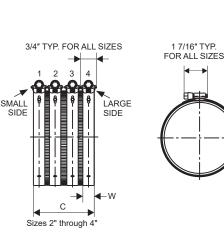
Shield - Type 304 AISI stainless steel painted red for easy identification.

The MIFAB MI-XHUB / MI-QXHUB no hub couplings are also tested and certified to the ASTM C1460 Standard to connect cast iron pipe to PVC / ABS pipe in the 1 1/2", 2", 3", 4", 5", 6" and 8" sizes.





MIFAB's 5"-15" heavy duty no hub couplings have six sealing bands. Tighten the bands 3-2-1-4-5-6 alternately, until minimum 80 inch pounds of torque is attained for each one.



MIFAB's 1 1/2", 2", 3" and 4" heavy duty no hub couplings with four sealing bands, Tighten the bands 2-3-1-4 alternately, until minimum 80 inch pounds of torque is attained for each one.

MODEL NUMBER	PIPE SIZE (NOMINAL DIA.)	(C) HEIGHT	INSTALLATION TORQUE (IN LBS)	ASTM C1540 HYDROSTATIC PRESSURE REQUIREMENT	NUMBER OF CLAMPS PER COUPLING	(W) BAND WIDTH CLAMP)
MI-XHUB-150 / MI-QXHUB-150	1 1/2″	3″	80 - 100	30 psi	4	9/16″
MI-XHUB-2 / MI-QXHUB-2	2"	3″	80 - 100	30 psi	4	9/16″
MI-XHUB-3 / MI-QXHUB-3	3″	3″	80 - 100	30 psi	4	29/64″
MI-XHUB-32 / MI-QXHUB-32	3" x 2"	3″	80 - 100	30 psi	4	29/64″
MI-XHUB-4 / MI-QXHUB-4	4"	3″	80 - 100	30 psi	4	9/16″
MI-XHUB-42	4" x 2"	3″	80 - 100	30 psi	4	9/16″
MI-XHUB-43 / MI-QXHUB-43	4" x 3"	3″	80 - 100	30 psi	4	9/16″
MI-XHUB-5 / MI-QXHUB-5	5″	4″	80 - 100	30 psi	6	9/16″
MI-XHUB-6 / MI-QXHUB-6	6″	4″	80 - 100	27 psi	6	9/16″
MI-XHUB-8 / MI-QXHUB-8	8″	4″	80 - 100	15 psi	6	9/16″
MI-XHUB-10 / MI-QXHUB-10	10″	4″	80 - 100	9 psi	6	9/16″
MI-XHUB-12 / MI-QXHUB-12	12"	5.43″	80 - 100	6 psi	6	5/8″
MI-XHUB-15 / MI-QXHUB-15	15″	5.43″	80 - 100	6 psi	6	5/8″

CALIFORNIA PROPOSITION 65 WARNING. This product contains chemicals known to the State of California to cause cancer and birth defects or other reproductive harm.

32

MIFAB[®], Inc., 1321 West 119th Street, Chicago, Illinois 60643-5109, USA

Visit www.mifab.com for the most recent product information. Toll Free: 1-800-465-2736, Fax: 1-773-341-3049

All sales subject to MIFAB's[®] Terms and Warranties. Please refer to inside front cover.

Design and dimensions are subject to modification. Prices do not include applicable taxes.

sales@mifab.com • Canada Toll Free: 1-800-387-3880







MIFAB MI-XHUB / MI-QXHUB NO HUB COUPLINGS FEATURES & BENEFITS

1) RED SHIELD

A distinctive red stainless steel shield easily identifies MIFAB's heavy duty MI-XHUB / MI-QXHUB no hub couplings.

2) MECHANICAL INTERLOCKING CLAMP DESIGN

A one piece stainless steel screw housing mechanically interlocks the housing to the stainless steel band. This one piece housing eliminates leak paths that can develop with welded or staked clamps.

3) FLOATING EYELET DESIGN

The stainless steel clamp bands can move independently from the corrugated stainless steel shield. This independence prevents the shield from crimping during tightening which can lead to leaks.

"I don't even have to think about it. I consider MIFAB to be our partner, not merely our vendor."

– Tom Babcock, Kast Marketing, Chicago, IL

4) 3/8" HEX HEAD SCREW

The stainless steel 3/8" hex head screw is engineered to accept minimum 80 inch pounds of installation torque to ensure a secure band / shield assembly around the pipe / fittings.


5) FORMED GASKET DESIGN

The gasket is designed to form fit around the pipe and the inside of the shield so that when the clamping forces are applied, a superior sealing pressure and holding power is achieved. MIFAB's gaskets are made from neoprene which meets the requirements of ASTM C564.


6) APPROVALS

MIFAB's MI-XHUB / MI-QXHUB Series of no hub couplings are tested and certified to the following Standards:


ASTM #C564, ASTM #C1540 and CSA B602 and are also listed with I.A.P.M.O. The MI-XHUB are also tested and certified by Intertek Testing Services to the CAN/ULC S102.2 "Smoke Test". The MI-XHUB / MI-QXHUB are tested by I.A.P.M.O. to comply to the FM 1680 Standard (except for markings).











CALIFORNIA PROPOSITION 65 WARNING. This product contains chemicals known to the State of California to cause cancer and birth defects or other reproductive harm.

Design and dimensions are subject to modification. Prices do not include applicable taxes. Visit www.mifab.com for the most recent product information.

MIFAB[®], Inc., 1321 West 119th Street, Chicago, Illinois 60643-5109, USA All sales subject to MIFAB's[®] Terms and Warranties. Please refer to inside front cover.



MIFAB MI-XHUB / MI-QXHUB COUPLINGS INSTALLATION INSTRUCTIONS

The following installation instructions provide guidelines for joining MIFAB's MI-XHUB / MI-QXHUB Series of shielded no hub couplings to no hub pipe and fittings in accordance with standard industry practice.

Note that each City, State, Province or Region may have governing codes, engineering requirements and local practices of the plumbing trade that must be followed.

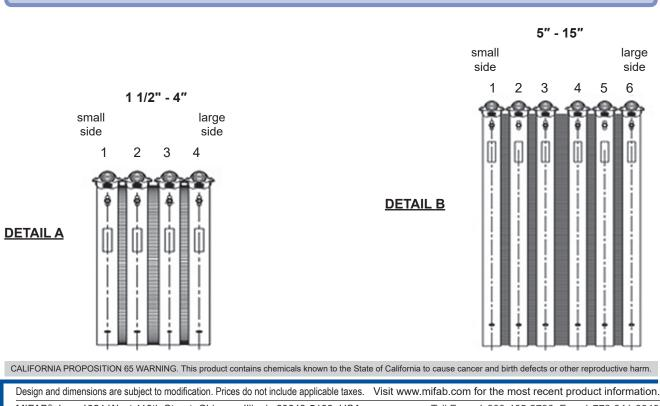
A correctly calibrated torque wrench set at 80 inch pounds should always be used when installing MIFAB's no hub couplings. If power tools are used, they should be calibrated to torque only to minimum 80 inch pounds.

- 1) Ensure that the pipe ends are cut square.
- 2) Place the neoprene gasket onto the end of one piece of pipe / fitting and the stainless steel clamp assembly over the other piece of pipe / fitting to be joined.
- Place the second piece of pipe end into gasket, firmly placing both ends against the rib or shoulder in the center of the gasket.
- 4) Ensure that the pipe / fittings to be joined are aligned, then slide the loose coupling over the gasket so that the gasket is completely covered.
- 5) For MIFAB's 1 1/2", 2", 3" and 4" no hub couplings with four sealing bands, use a torque wrench to tighten the bands to minimum 80 inch lbs. torque in the following sequence:

Tighten 1-2 alternately until minimum 80 inch lbs. of torque is attained for each band.

MIFAB's 5", 6", 8", 10", 12" and 15" no hub couplings have six sealing bands. Tighten 3-2-1-4-5-6 alternately until minimum 80 inch lbs. of torque is attained for each band. (see detail B).

"My favorite thing about MIFAB is the great people. They are wonderful starting with the Owner, the Sales Managers and right on down the line."



MIFAB[®], Inc., 1321 West 119th Street, Chicago, Illinois 60643-5109, USA All sales subject to MIFAB's[®] Terms and Warranties. Please refer to inside front cover.

34

Toll Free: 1-800-465-2736, Fax: 1-773-341-3049

- Dan Thomas, Ben Thomas and Associates, Shade Gap, PA

sales@mifab.com • Canada Toll Free: 1-800-387-3880



IAPMO RESEARCH AND TESTING, INC.

5001 E. Philadelphia Street, Ontario, CA 91761 • Phone (909) 472-4100 • Fax (909) 472-4244 • www.iapmort.org



CERTIFICATE OF LISTING

: Heavy Duty Shielded Couplings Joining Hubless Cast Iron Soil Pipe and Fittings

IAPMO R&T Product Listing

This IAPMO R&T Listing is current as of June 1, 2022

: MIFAB, INC.

File Number : 5225

Issued To

1321 WEST 119TH STREET CHICAGO, IL, United States

Product

- Products are in compliance with the following code(s): • Uniform Plumbing Code (UPC®)
 - · National Plumbing Code of Canada
 - International Plumbing Code (IPC®)

Products are in compliance with the following standard(s)

- ASTM C1540-2018 (excluding Annex A1) and CSA B602
- Each clamp assembly shall be permanently marked with the manufacturer's name or Identification: U.S. registered trademark, the country of origin, "all stainless" and the pipe size for which it is designed. Gaskets shall be marked with the manufacturer's name or symbol, the pipe size and material and class (such as NH, SV, XH), the year of manufacture, country of origin and the ASTM specification designation. Each major component shall be permanently marked with "CSA B602". The product shall also bear the cUPC® certification mark.
- Characteristics: Heavy Duty Shielded Couplings to be installed in accordance with the manufacturer's instructions and the latest edition of the Uniform Plumbing Code. Products listed on this certificate have been tested by an IAPMO R&T recognized laboratory. This recognition has been granted based upon the laboratory's compliance to the applicable requirements of ISO/IEC 17025.

Model Number		DESCRIPTION
*MI-QXHUB-1.5	MI-XHUB-1.5	Size: 1-1/2"
*MI-QXHUB-2	MI-XHUB-2	Size: 2"
*MI-QXHUB-3	MI-XHUB-3	Size: 3"
*MI-QXHUB-4	MI-XHUB-4	Size: 4"
*MI-QXHUB-5		Size: 5"
*MI-QXHUB-6	MI-XHUB-6	Size: 6"
*MI-QXHUB-8	MI-XHUB-8	Size: 8"
*MI-QXHUB-10	MI-XHUB-10	Size: 10"
*MI-QXHUB-12	MI-XHUB-12	Size: 12"
*MI-QXHUB-15	MI-XHUB-15	Size: 15"
	MI-XHUB-3X2	Size: 3" x 2"
	MI-XHUB-4X3	Size: 4" x 3"

Chairman Product Certification Com

CEO. The IAPMO Group



This listing period is based upon the last date of the month indicated on the Effective Date and Void After Date shown above. Any change in material, manufacturing process, marking or design without having first obtained the approval of the Product Certification Committee, or any evidence of non-compliance with applicable codes and standards or of inferior workmanship, may be deemed sufficient cause for revocation of this listing. Production of or reference to this form for advertising purposes may be made only by specific written permission of IAPMO Research and Testing, Inc. Any alteration of this certificate could be grounds for revocation of the listing. This document shall be reproduced in its entirety

CALIFORNIA PROPOSITION 65 WARNING. This product contains chemicals known to the State of California to cause cancer and birth defects or other reproductive harm.

Design and dimensions are subject to modification. Prices do not include applicable taxes. Visit www.mifab.com for the most recent product information.

MIFAB®, Inc., 1321 West 119th Street, Chicago, Illinois 60643-5109, USA All sales subject to MIFAB's® Terms and Warranties. Please refer to inside front cover.

Toll Free: 1-800-465-2736, Fax: 1-773-341-3049 sales@mifab.com • Canada Toll Free: 1-800-387-3880



TEST REPORT



Ph: 909.472.4100 • Fax 909.472.4243 • Web: www.iapmo.org 5001 East Philadelphia Street • Ontario, California 91761-2816 - USA

/	Report Number:	321-11031	Project No.: 18826
	Report Issued:	June 8, 2011	
	Client:	Mifab 1321 West 119 th street Chicago, IL 60643 Contact: Michael Whiteside	
	Source of Samples:	The samples were shipped by the manufacturer, and rec in good condition on March 31, 2011.	eived by IAPMO R&T Lab
	Date of Testing:	April 08, 2011 to June 8, 2011	
	Sample Description:	Heavy Duty Hubless Couplings	
		Model nos: MI-XHUB-150, MI-XHUB-2, MI-XHUB-3, MI-XHUB-5, MI-XHUB-6, MI-XHUB-8 and MI-XHUB	
		Each unit consisted of a rubber gasket, a corrugated stainless steel bands / clamp assembly.	stainless steel shield, and
	Scope of Testing:	The purpose of the testing was to determine if the sample hubless couplings met the applicable requirements of "Approval Standard for Couplings Used in Hubless Co Waste or Vent, Sewer, Rainwater or Storm Drain S Ground, Industrial/Commercial and Residential".	of FM 1680-1989, entitled ast Iron Systems for Drain,

Conclusion: The samples tested of the heavy duty hubless couplings models shown above, from Mifab, complied with all the applicable requirements of FM 1680-1989, Except for 4.1 Markings.

By our signatures below, we certify that all the testing and sample preparation for this report was performed under continuous, direct supervision of IAPMO R&T Lab, unless otherwise noted.

Tested by:

Ninh

Hanks Ninh, Project Engineer

Reviewed by:

un Wilaya

Ken Wijaya, Sr. Laboratory Director

Page 1 of 9 This report may not be copied, except in its entirety, without the written permission of IAPMO R&T Lab

CALIFORNIA PROPOSITION 65 WARNING. This product contains chemicals known to the State of California to cause cancer and birth defects or other reproductive harm.

 Design and dimensions are subject to modification. Prices do not include applicable taxes. Visit www.mifab.com for the most recent product information.
 MIFAB®, Inc., 1321 West 119th Street, Chicago, Illinois 60643-5109, USA All sales subject to MIFAB's® Terms and Warranties. Please refer to inside front cover.
 Toll Free: 1-800-465-2736, Fax: 1-773-341-3049 sales@mifab.com • Canada Toll Free: 1-800-387-3880





REGULAR DUTY (MI-HUB / MI-QHUB) VS. HEAVY DUTY (MI-XHUB / MI-QXHUB) NO HUB COUPLINGS

mpion Coupli

MIFAB's Series of MI-HUB / MI-QHUB and MI-XHUB / MI-QXHUB no hub couplings are designed and engineered to connect cast iron pipe and fittings together. MIFAB's flexible stainless steel shield provides adjustability to the installing contractor when working with cast iron pipe and fittings that are over or undersized to ensure a quality system and labor savings.

MIFAB's MI-HUB / MI-QHUB Series is a "regular duty" no hub coupling tested and certified to the ASTM #C1277, ASTM #C564, CISPI 310 and CSA B602 Standards and are listed with IAPMO and NSF certified to CISPI 310. They are also tested by Intertek Testing Services to CAN / ULC S102.2 "smoke test".

Storm and Sanitary drainage systems are generally considered to be "low pressure" systems under normal conditions. This changes when a blockage in the line occurs and the resulting build up of water can greatly increase the pressure within the system.

High pressures can also occur in plumbing systems when lower level parking garages and multistory lobbies are built. Often, the design of these structures does not allow for relief in the sanitary systems for four floors or more. The condition known as "Hydraulic Jump" can lead to surges and pressure at any change of direction; especially at the base of the stack. Storm systems have even a greater risk of high line pressure occurrences since they are often not relieved for the total height of the structure.

Underground piping systems have different issues and risks not found above ground. Movement of the earth during back filling and settling of trench beddings is common. In addition, areas of seismic activity, unstable soil conditions caused by thermal effects (expansion and contraction), environments of high corrosion and high groundwater tables can lead to separation of joints without visibility to the installer.

Failure of the piping system due to high line pressures and faulty underground installations can lead to pipes leaking /breaking at their joints. The resulting water leaks can cause damage within the building, affecting equipment, furniture, machinery and the building structure. Plumbing Engineers should consider specifying MIFAB's "heavy duty" no hub couplings to minimize these risks.

MIFAB's MI-XHUB / MI-QXHUB Series is a "heavy duty" no hub coupling tested and certified to the ASTM #C1540, ASTM #C564 and CSA B602 Standards and listed with IAPMO. The MI-XHUB / MI-QXHUB Series has also been tested by IAPMO to the FM1680 Standard (except for markings).

The MI-XHUB / MI-QXHUB Series provides a more rigid joint connection than the MI-HUB / MI-QHUB Series because it has a wider shield and a greater number of stainless steel clamps. These additional clamps, which need to be torqued to 80/100 inch pounds, make a more uniformly rigid joint with the load supported at the outer edges of the coupling and the centerline of the joint. The additional clamps also increase the surface bearing contact between the coupling and the pipe / fittings to reduce joint movement at high internal line pressures. In comparison, the industry's "regular duty" no hub couplings have two fewer clamps and are torqued only to 60 inch pounds.

MIFAB's MI-XHUB / MI-QXHUB Series of heavy duty no hub couplings is the specifier's ideal choice for the most demanding conditions.

	- Joe Ficek, Grumman Butkus Consulting Engineers, Chicago, IL
CALIFORNIA PROPOSITION 65 WARNING. This product contains chemicals known to the State	e of California to cause cancer and birth defects or other reproductive harm.
Design and dimensions are subject to modification. Prices do not include applicable taxes. Vis	isit www.mifab.com for the most recent product information.

MIFAB[®], Inc., 1321 West 119th Street, Chicago, Illinois 60643-5109, USA All sales subject to MIFAB's[®] Terms and Warranties. Please refer to inside front cover. Toll Free: 1-800-465-2736, Fax: 1-773-341-3049 sales@mifab.com • Canada Toll Free: 1-800-387-3880



REQUIRED USE OF HANGERS AND SUPPORTS

To ensure optimum performance of a no hub cast iron pipe and fittings connected with MIFAB's no hub couplings, please consider the following:

1. UNDERGROUND INSTALLATIONS:

No hub cast iron pipe in trenches should be continuously supported on undisturbed earth, compacted fill or on masonry blocks at each joint connection. The line and grade of the pipe must be correct. Each vertical unsupported branch of pipe must be securely staked in order to maintain stability during backfilling and pouring of concrete. The pipe should be stabilized in the correct position by partial backfilling and cradling to ensure the proper alignment during backfilling. Ensure that large rocks and / or other large objects are not dropped into the trench on top of the piping system.

2. VERTICAL PIPE INSTALLATIONS:

No hub cast iron pipe and fittings installed vertically should be secured with floor clamps at each stack base and at each story height or at intervals close enough to maintain system alignment.

3. HORIZONTAL PIPE INSTALLATIONS:

No hub cast iron pipe and fittings installed horizontally should have pipe hangers installed per the local plumbing code to ensure proper alignment and grade to prevent shear. Horizontal piping should be supported at five foot intervals except that pipe exceeding five feet in length may be supported at ten foot intervals. Hangers should be installed at each horizontal branch connection. Hangers and supports should be installed within 18" of the no hub coupling. The bases of cast iron stacks should be supported on concrete, on brick laid in cement, by metal brackets attached to the building or by local plumbing code approved installations. Large diameter pipe (six inches and larger) should be braced at changes of direction to prevent horizontal movement.

Closet bends, traparms, traps and other branches should be securely supported by a clevis type hanger, strapping or cradled underneath by earth and secured above by a suitable material to provide a firm contact between the pipe and the building in order to prevent movement in any direction and to ensure the stability of the piping system.

Note: All pipe connections should be made and supported in accordance to local plumbing codes.

CALIFORNIA PROPOSITION 65 WARNING. This product contains chemicals known to the State of California to cause cancer and birth defects or other reproductive harm.

sales@mifab.com • Canada Toll Free: 1-800-387-3880

All sales subject to MIFAB's® Terms and Warranties. Please refer to inside front cover.



TESTING AND INSPECTION OF NO HUB COUPLINGS

It is important to test all cast iron piping installations for leaks after the roughing in has been completed. Before testing, the installer should notify the inspector of the local administrative authority having jurisdiction over plumbing installations. Leave concealed work uncovered until the required tests are performed and the system receives approval.

Note: In all installations, installers should be aware of local conditions, codes and regulations. Comply with all local codes, regulations, manufacturers' instructions and architect engineer specifications.

WATER OR HYDROSTATIC TESTING:

This is the most common type of test used to test a completed cast iron soil pipe installation, and it is the test most often recommended by plumbing codes. Its purpose is to check the installation for leaks and to correct these prior to putting the system into service. Use the following steps to perform a water test: (Note: MIFAB does not recommend an air test)

- 1. Since visual inspection of the system is required, conduct this test prior to enclosing above ground installations, or backfilling below-ground installations.
- 2. Isolate each floor or section being tested by inserting plugs into the test tees in the stacks.
- 3. Plug or cap all other openings with test plugs or test caps.
- 4. Fill the system with water at its highest point. Do this slowly to allow any trapped air to escape as the water level rises.

Note: Failure to remove entrapped air may cause faulty test results, so be sure all entrapped air has been removed to obtain reliable test results.

- 5. As water fills a vertical pipe, it creates hydrostatic pressure. This pressure increases as the height of the water in the vertical pipe increases. MIFAB[®] recommends water testing with ten feet of hydrostatic pressure (4.3 pounds per square inch).
- 6. After filling the stack to ten feet of head, visually inspect the section you are testing for any leaks around its joints with: the no hub couplings.
- 7. In hubless systems, leaks can often be traced to no hub couplings that were not tightened properly to the recommended torque and / or with the correct tools such as a calibrated torque wrench. In these cases, correctly tightening the couplings should eliminate the leak.
- 8. Water test each portion of the system for 15 minutes. This is sufficient time for any problems to be detected.
- 9. After a successful test, drain the system and prepare the next section for testing.

CALIFORNIA PROPOSITION 65 WARNING. This product contains chemicals known to the State of California to cause cancer and birth defects or other reproductive harm.



Quick Hub

No Hub Couplings



Features

- 40 % less labor
- Faster installation Complete job quicker to make deadlines
- Neoprene Material Tested and certified to ASTM C1277, C1SP1 310 compliant, IAPMO listed

- Less skilled labor helper required
- Quick Install No need to peel back gasket and shield
- **Torque Requirements** Same 60-80 lb. torque requirement as regular couplings

• Gasket and shield do not come apart

#10,253,885

US PATENT US PATENT

#10,557,578

One and Done.

Fastest installation on the market fits easily and

effortlessly onto pipe and fittings. No need to roll gasket, remove shield or waste time

and roll it over the pipe.

US PATENT

#10,100,956

fumbling with a loose shield. With Quick Hub there is no need to remove the gasket first

The patented hourglass shape design ensures the gasket remains within the shield during shipping and handling and allows the Quidk Hub to be easily pushed onto the pipe.

- Fast Assembly Assembles over cast iron fitting with ease
- Field Tested Tested on high-rise commercial buildings. Tested to perform on min/max pipe diameters

Three Sealing Rings

Three sealing rings vs. two from others for better sealing performance.

Cast Iron To PVC - Transition

The regular and heavy duty Quick Hub sizes 11/2", 2", 3", 4", 5", 6" and 8" are third party tested & certified to the ASTM C1460 Standard. They can be used to connect Cast Iron pipe to Plastic, Steel or Extra Heavy Cast Iron pipe.



WWW.MIFAB.COM

CALIFORNIA PROPOSITION 65 WARNING. This product contains chemicals known to the State of California to cause cancer and birth defects or other reproductive harm.

Design and dimensions are subject to modification. Prices do not include applicable taxes. Visit www.mifab.com for the most recent product information.

MIFAB[®], Inc., 1321 West 119th Street, Chicago, Illinois 60643-5109, USA All sales subject to MIFAB's[®] Terms and Warranties. Please refer to inside front cover.

Toll Free: 1-800-465-2736, Fax: 1-773-341-3049 sales@mifab.com • Canada Toll Free: 1-800-387-3880

40



QUICK HUB - TIME SAVINGS STUDIES

A major plumbing contractor in Atlanta, GA (Batchelor and Kimball) did a time trial using the MIFAB 2" – 4" Quick Hub couplings. It took them 15 seconds to install each Quick Hub vs. 2 minutes each for regular design couplings from others.

A major plumbing contractor in New Orleans, LA (Marino and Son Plumbing) said that they "estimate 42 cast iron joints / day when figuring labor time to install no hub couplings onto cast iron pipe and thought that they could do 90 joints a day with MIFAB's Quick Hub couplings."


Material cost is a fixed cost.

Labor cost is a variable cost.

Take advantage of the 40% labor savings with MIFAB's Quick Hub couplings to get off your project faster and have less risk when estimating the labor hours for coupling installation.

Project Name: "Pinnacle on the Park", San Diego, CA

The project is two twin towers 53 floors high, one tower consisting 478 living units the other tower 489 units (both towers have 45 floors of living space or units). The location of the towers is "15th and Island" in downtown San Diego (the towers are two of the tallest buildings in San Diego). There are 2 inch and 3 inch Quick Hub couplings installed and tested on the 44th floor. Below is a photo of the General Foreman installing Quick Hub couplings. Collins Plumbing, La Mesa, CA.



CALIFORNIA PROPOSITION 65 WARNING. This product contains chemicals known to the State of California to cause cancer and birth defects or other reproductive harm.

Design and dimensions are subject to modification. Prices do not include applicable taxes. Visit www.mifab.com for the most recent product information. MIFAB®, Inc., 1321 West 119th Street, Chicago, Illinois 60643-5109, USA All sales subject to MIFAB's® Terms and Warranties. Please refer to inside front cover.

Toll Free: 1-800-465-2736, Fax: 1-773-341-3049 sales@mifab.com • Canada Toll Free: 1-800-387-3880









champion Couplin

CALIFORNIA PROPOSITION 65 WARNING. This product contains chemicals known to the State of California to cause cancer and birth defects or other reproductive harm.

MIFAB®, Inc., 1321 West 119th Street, Chicago, Illinois 60643-5109, USA All sales subject to MIFAB's® Terms and Warranties. Please refer to inside front cover.

Design and dimensions are subject to modification. Prices do not include applicable taxes. Visit www.mifab.com for the most recent product information. Toll Free: 1-800-465-2736, Fax: 1-773-341-3049

sales@mifab.com • Canada Toll Free: 1-800-387-3880









CALIFORNIA PROPOSITION 65 WARNING. This product contains chemicals known to the State of California to cause cancer and birth defects or other reproductive harm.

Design and dimensions are subject to modification. Prices do not include applicable taxes. Visit www.mifab.com for the most recent product information. MIFAB®, Inc., 1321 West 119th Street, Chicago, Illinois 60643-5109, USA All sales subject to MIFAB's® Terms and Warranties. Please refer to inside front cover.







champion Couplin

CALIFORNIA PROPOSITION 65 WARNING. This product contains chemicals known to the State of California to cause cancer and birth defects or other reproductive harm.

MIFAB®, Inc., 1321 West 119th Street, Chicago, Illinois 60643-5109, USA All sales subject to MIFAB's® Terms and Warranties. Please refer to inside front cover.

Design and dimensions are subject to modification. Prices do not include applicable taxes. Visit www.mifab.com for the most recent product information. Toll Free: 1-800-465-2736, Fax: 1-773-341-3049

sales@mifab.com • Canada Toll Free: 1-800-387-3880





& MIFAE

MPR-2022-US

LIT-06

-> MIFAE

TDPC-2023 POLYMER CONCRETE

TRENCH DRAINS

(LIT-076)

1.1.1.1.1.1.

*MIFAB

ROLLER 117-04

C-PORT-2023

ROOFTOP RUBBER

PIPE SUPPORTS

(LIT-047)

MPB-2022-USA

SPECIFICATION

DRAINAGE

(LIT-067)

(40)

(40)

2022

MPB USA CATALOG

(40)

2023

(40)

2023

C-PORT F SUPPORT CATALOG

MIFAB CATALOGS

& MIFAB

AD-2022-USA

LIT-043



CLPB-2022



AD-2022-USA

ACCESS DOORS

(LIT-043)



TDSD-2023 SHOWER DRAINS (LIT-077)





HYDROMAX-2020 SIPHONIC DRAINAGE (LIT-082)





BEECO-2022 BACKFLOW PREVENTERS AND ACCESSORIES (LIT-071)





TDSS-2023 STAINLESS STEEL TRENCH DRAINS (LIT-072)





INT-2023 **INTERCEPTORS & ACID** NEUTRALIZATION TANKS (LIT-095)





NH-2022-06 **NO HUB COUPLINGS** (LIT-044)





ROOFGUARD-2020 ROOFGUARD ROOF DOMES (LIT-058)





TSP-2022-08 TRAP SEAL PRIMERS (LIT-062)



Design and dimensions are subject to modification. Prices do not include applicable taxes.

MIFAB®, Inc., 1321 West 119th Street, Chicago, Illinois 60643-5109, USA All sales subject to MIFAB's® Terms and Warranties. Please refer to inside front cover

Visit www.mifab.com for the most recent product information.

Toll Free: 1-800-465-2736, Fax: 1-773-341-3049 sales@mifab.com • Canada Toll Free: 1-800-387-3880



LIGHT COMMERCIAL PRODUCTS (LIT-048)











DB-2022 DIALYSIS BOXES (LIT-070)











2022-06

COUPLINGS CATALOG



NO HUB, FLEXIBLE AND TRANSITION COUPLINGS AND ACCESSORIES



QUICK HUB - HEAVY DUTY - FLEXIBLE

LIT-044