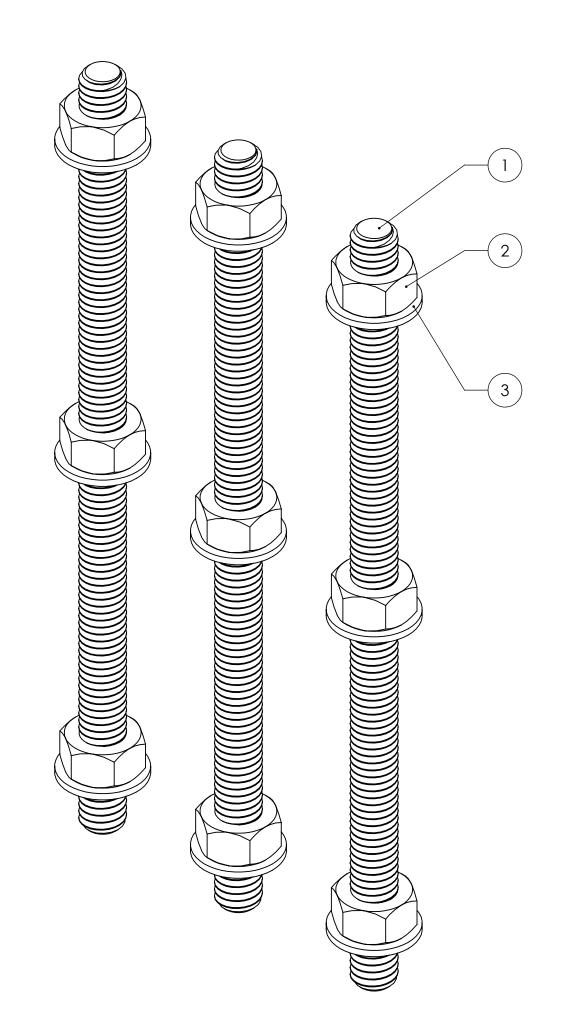
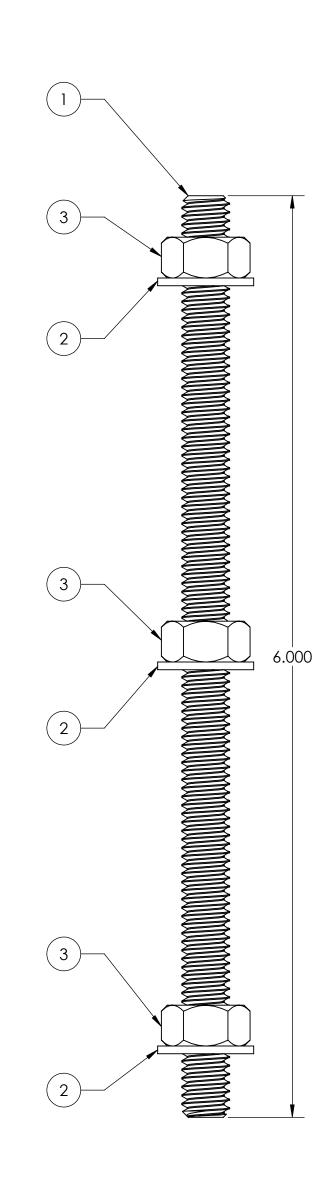
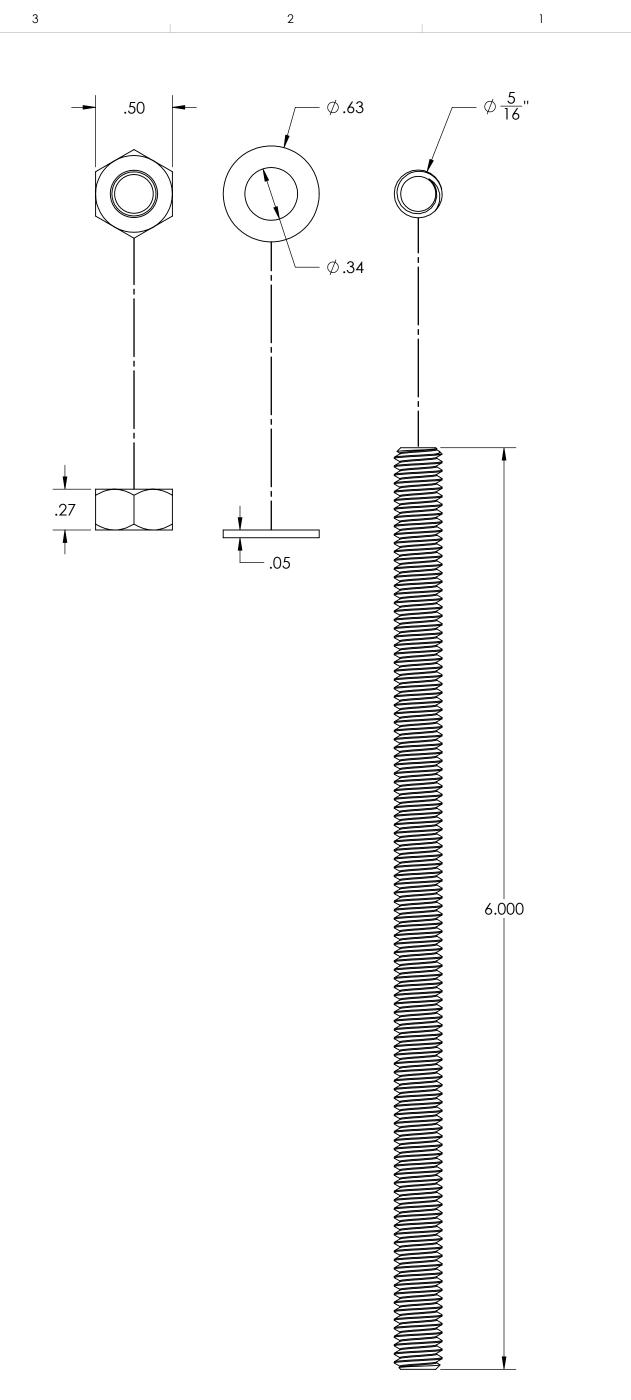
ITEM NO.	PART NUMBER	T NUMBER DESCRIPTION		
1	95412A600	5/16"-18 x 6" THREADED SS ROD	3	
2	H-1102 (F)	5/16"-18 ZINC PLT. HEX NUT	9	
3	H-1103 (F)	5/16" ZINC PLT. FLAT WASHER	9	

*NOTES
• HARDWARE TO BE PLACED IN A CLEAR PLASTIC BAG
& LABELED WITH THE PART NUMBER ON IT. (PART# HS-18)

• SEE OTHER PAGES FOR INSTALLATION LABELS.







PROPRIETARY AND CONFIDENTIAL PROPRIETARY AND CONHIDENTIAL
THE INFORMATION CONTAINED IN THIS
DRAWING IS THE SOLE PROPERTY OF
MIFAB, INC. ANY REPRODUCTION IN
PART OR AS A WHOLE WITHOUT THE
WRITTEN PERMISSION OF MIFAB, INC. IS
PROHIBITED.

LASER/SHEAR:		UNLESS OTHERWISE SPECIFIED:		NAME	DATE
•		DIMENSIONS ARE IN INCHES TOLERANCES: FRACTIONAL±1/16 ANGULAR: MACH±1° BEND ±1° TWO PLACE DECIMAL ±.015 THREE PLACE DECIMAL ±.010 TYPICAL DRAFT ANGLE 2° MATERIAL DISCRIPTION SEE-BOM	DRAWN	JH	1/26/17
BRAKE PRESS:			CHECKED		XX
WELDED BY:			ENG APPR.		
CLEAN/PAINT:			MFG APPR.		
COMPLETED BY:			Q.A.		
SOM LETED DT.			QUANTITY:		
REVIEWED BY:		FINISH PART#	SEE-BOM		
NEXT ASSY USED ON					

DO NOT SCALE DRAWING

ROOF GUARD HARDWARE PACK SIZE DWG. NO. HS-18 REV SCALE: 2:1.2WEIGHT: SHEET 1 OF 3

MIFAB

K:\Engineering\PENDING\RG2016DDC\FLIER\HARDWARE\

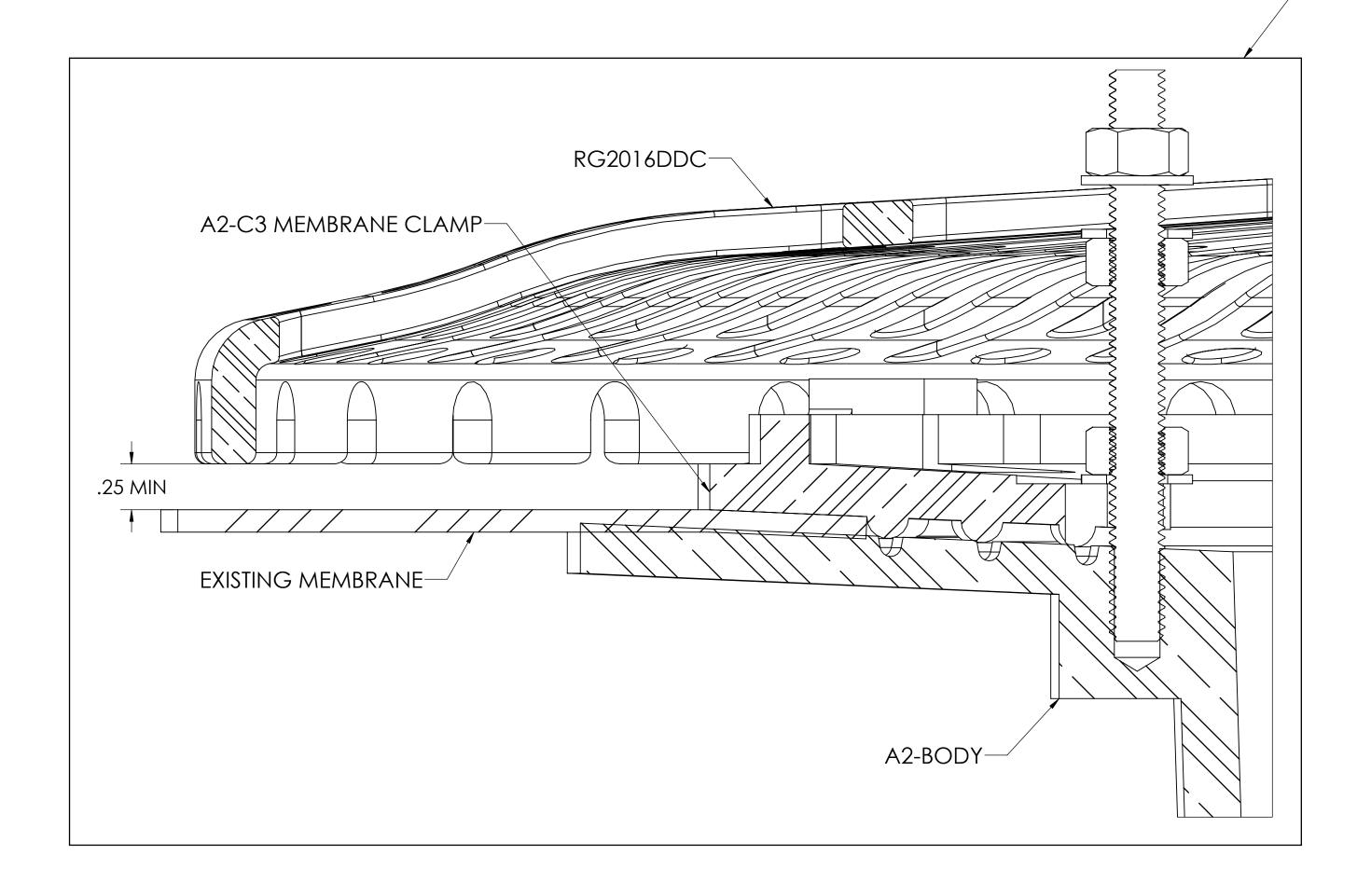
APPLICATION

2

-INSTALLATION LABEL TO BE INCLUDED IN THE PLASTIC BAG WITH THE HARDWARE.

2

3



5

UNLESS OTHERWISE SPECIFIED: LASER/SHEAR: NAME DIMENSIONS ARE IN INCHES XX XX TOLERANCES:
TOLERANCES:
FRACTIONAL±1/16
ANGULAR: MACH±1° BEND ±1°
TWO PLACE DECIMAL ±.015
THREE PLACE DECIMAL ±.010
TYPICAL DRAFT ANGLE 2° DRAWN BRAKE PRESS: XX RG2016DDC W/ A2-C3
MEMBRANE CLAMP CHECKED WELDED BY: ENG APPR. MFG APPR. CLEAN/PAINT: MATERIAL DISCRIPTION COMPLETED BY: XX PROPRIETARY AND CONFIDENTIAL QUANTITY: THE INFORMATION CONTAINED IN THIS SIZE DWG. NO. RG2016DDC, A2-C3 **REVIEWED BY:** DRAWING IS THE SOLE PROPERTY OF MIFAB, INC. ANY REPRODUCTION IN FINISH PART# XX XX PART OR AS A WHOLE WITHOUT THE WRITTEN PERMISSION OF MIFAB, INC. IS PROHIBITED. NEXT ASSY USED ON

K:\Engineering\PENDING\RG2016DDC\FLIER\HARDWARE\

6

4

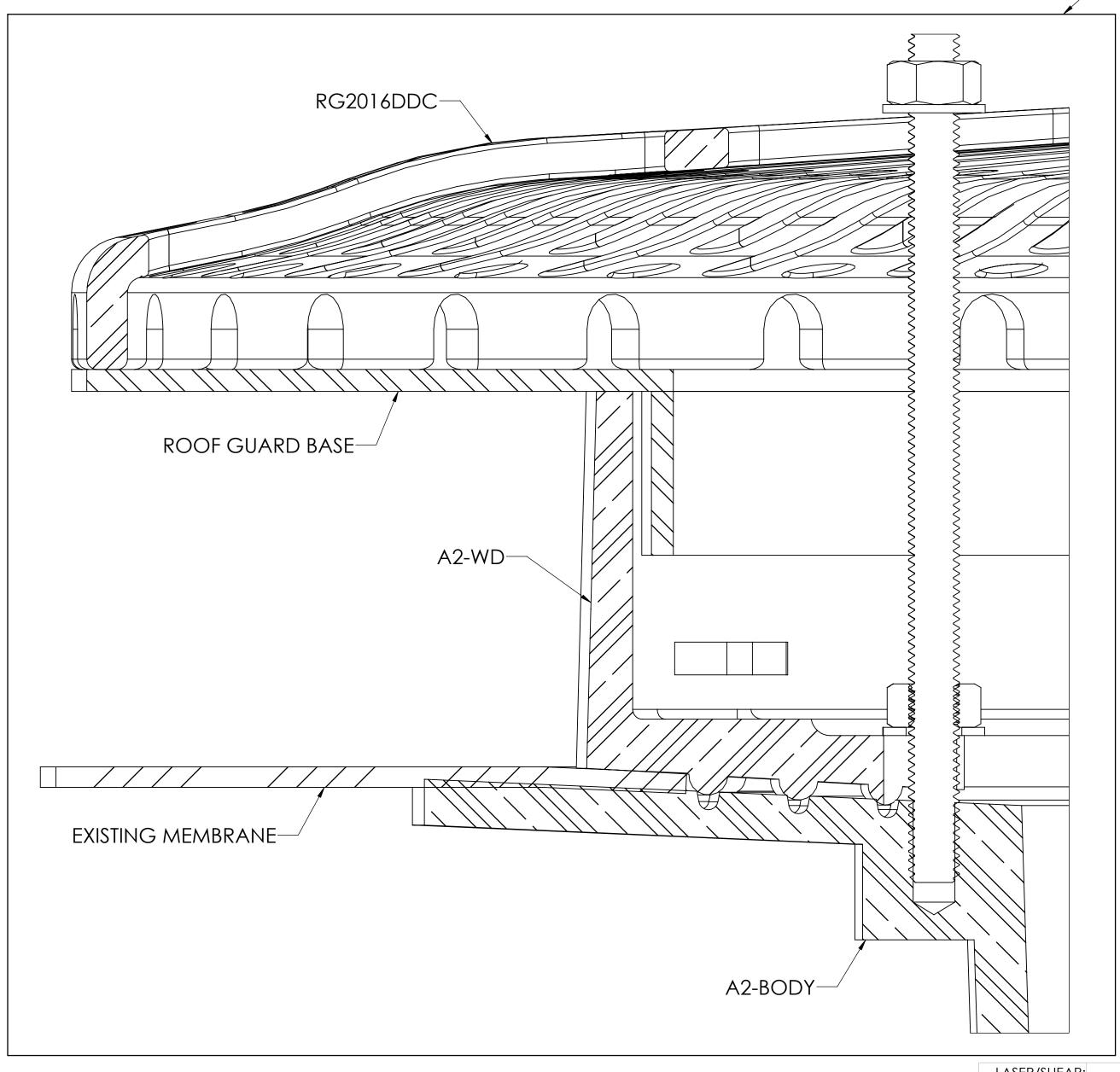
APPLICATION

DO NOT SCALE DRAWING

& A2-BODY SCALE: 2:1 WEIGHT: SHEET 2 OF 3

2

INSTALLATION LABEL TO BE INCLUDED IN THE PLASTIC BAG WITH THE HARDWARE.



UNLESS OTHERWISE SPECIFIED: LASER/SHEAR: NAME DATE DIMENSIONS ARE IN INCHES JH 11/15/16 DIMENSIONS ARE IN INCHES
TOLERANCES:
FRACTIONAL±1/16
ANGULAR: MACH±1° BEND ±1°
TWO PLACE DECIMAL ±.015
THREE PLACE DECIMAL ±.010
TYPICAL DRAFT ANGLE 2°

DRAWN
CHECKED
ENG APPR.
MFG APPR. DRAWN BRAKE PRESS: XX TITLE: WELDED BY: CLEAN/PAINT: MATERIAL DISCRIPTION SEE-BOM COMPLETED BY: PROPRIETARY AND CONFIDENTIAL QUANTITY: THE INFORMATION CONTAINED IN THIS **REVIEWED BY:** DRAWING IS THE SOLE PROPERTY OF MIFAB, INC. ANY REPRODUCTION IN FINISH PART# SEE-BOM XX PART OR AS A WHOLE WITHOUT THE WRITTEN PERMISSION OF MIFAB, INC. IS PROHIBITED. NEXT ASSY USED ON DO NOT SCALE DRAWING APPLICATION

RG2016DDC W/ A2-WD/ ROOF GUARD BASE C RG2016DDC, A2-WD & A2-BODY SCALE: 2:1 WEIGHT: SHEET 3 OF 3

INSTALLATION FOR

K:\Engineering\PENDING\RG2016DDC\FLIER\HARDWARE\

6

4

3

2